
57th AutoZone Liberty Bowl HISTORY & RECORD BOOK

St. Jude

AutoZone.


Y











Coach Paul "Bear" Bryant selected the AutoZone Liberty Bowl as his final game in 1982. Bryant and the Crimson Tide defeated Illinois 21-15.



TABLE OF CONTENTS

AutoZone Liberty Bowl Contact Information	2
AutoZone Liberty Bowl Staff	2
AutoZone Liberty Bowl Officers	2
Media Information	3
AutoZone Liberty Bowl Memorable Moments	5
AutoZone Liberty Bowl Games of the Past	7-60
AutoZone Liberty Bowl Results	63
AutoZone Liberty Bowl MVPs	64
AutoZone Liberty Bowl Team Win/Loss Records	65
AutoZone Liberty Bowl Attendance History	66
Individual Records	67-75
Team Records	76-81
AutoZone Liberty Bowl Heisman Winners	82
AutoZone Liberty Bowl Trophy Presenters	83
AutoZone Liberty Bowl Presidents	84
2015 AutoZone Liberty Bowl Board of Directors	85



AutoZone Liberty Bowl Contact Information

AutoZone Liberty BowlAutoZone Liberty BowlAutoZone Liberty BowlOfficesStaffFestival Assoc. Officers

Main Office

959 Ridgeway Loop Road, Suite 101 Memphis, TN 38120 Phone: (901) 795-7700 Fax: (901) 795-7826 Website: www.AutoZoneLibertyBowl.org

Stadium Office

335 South Hollywood St. Memphis, TN 38104Phone: (901) 729-4344 **Steve Ehrhart** Executive Director

Harold Graeter Associate Executive Director

> Patrick Byrne Director of Sales & Marketing

Pam Kimery Director of Events & Office Management

Kevin Alexander Operations Manager

Pam Jones Ticket Operations **Doug Browne** Board Chair

Pat Caldwell President

Scott Barber Vice President

Leigh Shockey Secretary

Bill Kinkade Treasurer

Media Information



Credential Pick-Up Information

Where: Embassy Suites
1022 South Shady Grove
Memphis, TN 38120
When: December 29 - January 1
9:00 a.m.- 5:00 p.m.
Game Day Will Call: On January 2, Media Will Call
begins at 9:00 a.m. at Liberty Bowl Memorial Stadium
near Gate 1.

Liberty Bowl Stadium Press Box:

The press box elevators are located on the west side of the stadium. The second floor of the press box is for the working media. The fourth level is reserved for the radio broadcast crews and national television. Passes are issued for sideline access for video and photo personnel. The press box is equipped with hardwired and wireless high-speed internet service. For individual telephone service, please contact AT&T at 1-800-766-9115.

Photographer Work Room:

This room may be accessed from the field through the south tunnel. As you exit the south tunnel, a set of stairs to the right lead to the work room.

Post Game Press Conference:

The Post Game Press Conference will be held in the Media Room inside Gate 4 of the stadium. **To access the Media Room from field level**: members of the media should use the set of stairs leading up from the field to Section 132 and continue towards the concourse. From the concourse, the Media Room is located on the right of Gate 4. **To access the Media Room from the Press Box:** members of the media should take the elevator to the ground floor and go right in the main concourse toward Gate 4. The Media Room is located on the right side of Gate 4.

Television Coverage/Live Shots:

ESPN will provide exclusive live television coverage of the 57th AutoZone Liberty Bowl. Live shots by local or national television crews during the game are strictly prohibited by ESPN. Violators are subject to legal liabilities.





History of the AutoZone Liberty Bowl

The AutoZone Liberty Bowl Classic was inaugurated on December 19, 1959 with a spectacular game between Penn State and Alabama. That game began a tradition of great stars and exciting football and was the first of 56 thrilling chapters in the history of the AutoZone Liberty Bowl Football Classic.


However, there is much more to the story. The AutoZone Liberty Bowl game was founded in 1959 by Ambrose F. "Bud" Dudley, a Philadelphia sports and business executive. Dudley slowly enlisted support for his plan to stage America's first and only major bowl north of the Mason-Dixon Line.

After five years in Philadelphia, Dudley moved the game indoors to Atlantic City Convention Center and in the process made history. The 1964 AutoZone Liberty Bowl was the first indoor college bowl game. Though the game drew interest from media outlets around the country, Dudley realized that a much larger, permanent home was vital to the Bowl's long term sustainability. The following year he went looking for a

new place to hold the event. His first and only stop was in Memphis.

The AutoZone Liberty Bowl has enjoyed many highlights throughout the years. But there were none more memorable than in 1982 when Alabama coaching legend Paul "Bear" Bryant ended his illustrious career in the 24th Annual Auto-Zone Liberty Bowl. Thousands of fans from across the country came to see the "Bear" coach his final game. More than 1,000 media members covered the historic event.

Another proud tradition that continues to this day is the partnership between St. Jude Children's Research Hospital and the AutoZone Liberty Bowl. For years, this combination



Paul "Bear" Bryant

has brought together an internationally recognized research facility and a winning college football tradition. St. Jude is dedicated to helping the children throughout the world in their fight against catastrophic diseases.

Beginning in 2004, Memphis-based AutoZone Inc., became the Bowl's title sponsor. In 2013, the AutoZone Liberty Bowl announced new six-year partnerships with the SEC and Big 12 Conference that will run from 2014 through 2019.

AutoZone LIBERTY BDWL

AutoZone Liberty Bowl Memorable Moments

December 19, 1959 – The game marked the beginning of a great bowl tradition and also was the first of 24 consecutive bowl trips for Paul "Bear" Bryant. The game was played in Municipal Stadium in Philadelphia, PA.

December 15, 1961 – Heisman Trophy winner Ernie Davis led his Syracuse Orangemen to rally to a 15-14 win over the Miami Hurricanes. Davis was named the game's Outstanding Back but teammate Dick Easterly won the MVP award.

December 15, 1962 – Heisman Trophy winner Terry Baker raced 99 yards with 9:24 left in the first quarter for the game's only score. The run marked an AutoZone Liberty Bowl and Oregon State record. The mark still stands today.

December 19, 1964 – The inaugural game in Atlantic City, featuring Utah and West Virginia, marked the first time a major college bowl game was held indoors.

December 18, 1965 – Marked the first game held in Memphis, TN, and pitted Ole Miss against Auburn.

December 14, 1968 – Archie Manning led his Ole Miss Rebels to a 34-17 victory over Virginia Tech.

December 13, 1969 – Colorado running back Bobby Anderson rushed for an AutoZone Liberty Bowl record 254 yards.

December 18, 1972 – Georgia Tech's back-up quarterback Jim Stevens was named MVP after completing 12 of 15 passes for 157 yards in guiding Georgia Tech to a 31-30 victory over Iowa State.

December 17, 1973 – Lou Holtz and his N.C. State Wolfpack took a 10-10 tie in the 3rd quarter and pushed it to a 31-18 victory over Kansas.

December 20, 1976 – Terry Donahue faced off against Paul "Bear" Bryant. Bryant's 16th ranked Crimson Tide dominated Donahue's 7th ranked UCLA Bruins, 36-6.

December 19, 1977 – Nebraska head coach Tom Osborne called on back-up quarterback Randy Garcia, who rallied the Cornhuskers with two forth quarter touchdown passes to beat North Carolina 21-17.

December 22, 1979 – This game marked the only time a touchdown was not scored as the Penn State Nittany Lions defeated Tulane 9-6.

December 29, 1982 – The 1982 contest marked an end to a remarkable career as Alabama head coach Paul "Bear" Bryant coached his final game. Alabama defeated Illinois 21-15 before a crowd of 54,123.

December 29, 1983 – Heisman Trophy winner Doug Flutie threw for 287 yards and three touchdowns, but Notre Dame pulled out a 19-18 victory thanks to a missed extra point. Flutie was named the game's MVP.

December 27, 1984 – Heisman Trophy winner Bo Jackson had two touchdown runs. Jackson's 39-yard-touchdown run late in the fourth quarter gave Auburn a 21-15 win over Arkansas.

December 29, 1991 – A record crowd of 61,497 watched as Air Force defeated Mississippi State 38-15.

December 31, 1998 – Tulane capped an undefeated season by defeating BYU 41-27.

December 29, 2000 - #23 Colorado State defeated #22 Louisville 22-17. The Rams finished the year 11-1 and ranked #16.

December 31, 2001- For the second year in a row, the Bowl featured a match-up of two Top 25 teams as #23 Louisville downed #19 BYU 28-10.

December 31, 2004 – The first match-up of two Top 10 teams as No. 7 Louisville took on No. 10 Boise State. This was the highest scoring game in AutoZone Liberty Bowl history with Louisville defeating Boise State 44-40.

December 29, 2007 - In front of an all-time record crowd of 63,816 fans, Mississippi State defeats UCF 10-3.

January 2, 2009 - In celebration of its 50th Anniversary, the Bowl secured a January playing date for the first time in its history. Kentucky rallied from a 13-point halftime deficit to knock off East Carolina, 25-19.


January 2, 2010 - A sellout crowd of 62,742, the second largest of all-time, watched the first ever overtime game in Auto-Zone Liberty Bowl history as Arkansas defeated East Carolina 20-17.

5



AutoZone Liberty Bowl

Year-by-Year Game Summaries



LIBERTY BOWL	December 19,	19	59			
V - C		<u>1</u>	<u>2</u>	<u>3</u>	<u>4</u>	Final
ST.	Penn State #12	0	7	0	0	7
PENN STATE ALABAMA	Alabama #10	0	0	0	0	0


Penn State: Kochman 18 pass from Hall (Stellatella kick)

Individual Statistics

Rushing: Penn State: Lucas 9-54 Alabama: Trammel 14-37	Passing: (Comp/Att/Yds/Int/TDs) Penn State: Lucas 1-4-23-0-1 Alabama: Trammel 1-4-20-0-0			
Penn State	Team Statistics	Alabama		
18	First Downs	8		
306	Total Net Yards	129		
265	Net Rushing	102		
41	Net Passing	27		
10-2-0	Att-Comp-Int	8-2-0		
4-4	Fumbles-Lost	7-4		
5-45	Penalties-Yards	3-45		

Coaches: Penn State: Rip Engle Alabama: Paul "Bear" Bryant MVP: Jay Huffman Attendance: 36.211





On the last play of the first half, a fake field goal pass from Penn State's Galen Hall to Roger Kochman proved to be the only score in the Nittany Lions victory.

LIONS TOPPLE ALABAMA

PHILADELPHIA (UPI)- Galen Hall, sophomore understudy of the great Richie Lucas, cooked up a dramatic 18-yard scoring play in the final seconds of the first half Saturday and the touchdown gave Penn State a 7-0 victory over Alabama in the inaugural AutoZone Liberty Bowl game.

Hall, a 19 year-old from Williamsburg, Pa. tossed a screen pass from a field goal place-kick formation to sophomore speedster Roger Kochman as the clock reached the run out point and the sprint star raced over with the only touchdown before a crowd of 36,211.

It was a beautifully conceived play, coming after Alabama's spirited defense had held Penn State on the one yard line and again on the nine as the first half rolled to its close. Lucas was on the bench with a left hip injury suffered minutes earlier.

Penn State tried a field goal from the 12 and Alabama dug in on the five after State had another first down on the nine. But Billy Richardson blasted through to block Sam Stellatella's field goal effort and the Tide fought off another threat.

Then, a punt went only four yards and State was on the attack again on the 22 with scarcely less than a minute left. Hall tossed a four-yard pass to Pat Botula and the race against time continued.

The Nittany Lions lined up ostensibly for another Stellatella field goal try, which seemed the likely play. But this time, Hall had other plans. He grabbed the ball, wheeled and tossed a short pass to Kochman who had six blue jerseys in front of him to clear the way.

The blockers set the opening and the youngster, who scored two touchdowns against Syracuse, found it and whizzed into the end zone. Stellatella converted and Penn State had the lead to stay. It was State's first use of the fake, place-kick that year.

Hall, who led Penn State to victory over West Virginia when Lucas was injured, did it again in the East's first major NCAA bowl game, played in a crisp 42-degree temperature in Philadelphia Stadium.

Before departing Lucas, an All-American quarterback, gained 54 yards in nine carries and completed a pass for 23 yards in four attempts. He was the game's leading ground gainer.

PENN STATE ROASTS DUCKS 41-12

PHILADELPHIA (AP)- Penn State, powered by two units of almost equal ability, wore down Oregon's thinner forces Saturday for a 41-12 victory in the second annual AutoZone Liberty Bowl football game at Philadelphia Stadium

Oregon scored first on an 88-yard first period drive, but the rest of the sub-freezing afternoon the Easterners controlled the intersectional game, played before a crowd of 16,624 hardy fans.

Although State hurled half a dozen hard-running backs at one of the nation's top defensive teams, Dick Hoak, a 185-pound senior, was the star of the day. He scored two touchdowns and passed for another. State led 21-12 as the game entered the fourth period with the stubborn Webfoots trying desperately to get back into the game.

Hoak, who alternated at quarterback with Galen Hall, intercepted two Oregon passes in the final quarter. He followed the interceptions by racing for an 11-yard touchdown and passing 33 yards to Dick Pae for another, turning the game into a rout.

Oregon, which had a 7-2-1 regular season record, led only once, 6-0, on quarterback Dave Grosz's score from the 1 on a quarterback sneak in the first period.

Cleveland Jones, 148-pound star Oregon halfback, missed the conversion, then left for the balance of the game with an injured hip.

The loss of Jones, the Webfoots' leading scorer, pass receiver and kickoff and punt star, obviously hurt the West Coast team, but it is doubtful he could have done much to offset the power running of State's backs.

Oregon scored the only TD of the third period on a 10yard run by Dave Grayson, a 172-pound dynamo who played a fine game for the losing Ducks. This was a dying gas for the Oregon club as State headed into a rousing three-touchdown fourth period finish.



Scoring Summary:

Coaches:

Penn State: Rip Engle

Oregon: Len Casanova

MVP: Dick Hoak Attendance: 16,624

Oregon: Grosz 1 run (kick failed) PSU: Jones 1 run (Opperman kick) PSU: Gursky 2 run (Opperman kick) PSU: Hoak 6 run (Opperman kick) Oregon: Grayson 10 run (pass failed) PSU: Caye 1 run (Opperman kick) PSU: Hoak 11 run (kick failed) PSU Pae 33 pass form Hoak (Jonas kick)

Individual Statistics						
Rushing: Passing: (Comp/Att/Yds/Int/TDs)						
Penn State: Hoak 9-62	Р	enn State: Hoak 3-6-67-0-1				
Oregon: Grayson 10-93	Oregon: Grosz 9-15-178-2-0					
Penn State	Team Statistics	Oregon				
25	First Downs	17				
420	Total Net Yards	360				
301	Net Rushing	187				
119	Net Passing	173				
14-8-0	Att-Comp-Int	16-10-2				
2-1	Fumbles-Lost	4-2				
6-40	Penalties-Yards	2-12				

41

41

12



Penn State quarterback Dick Hoak ran for two touchdowns, passed for another and made two interceptions on his way to earning the MVP award.

BERTY BOWL	December 1	6, 19	961			
- Lay		<u>1</u>	<u>2</u>	<u>3</u>	<u>4</u>	<u>Final</u>
	Syracuse #14	0	0	8	7	15
and the	Miami	6	8	0	0	14

Miami: Vollenweider 12 run (kick failed) Miami: Spinelli 60 punt return (Miller pass from Mira) Syracuse: Davis 1 yard run (Easterly pass from Sarette) Syracuse: Easterly pass from Sarette (Erickson kick)

Individual Statistics					
Rushing:	Ра	assing: (Comp/Att/Yds/Int/TDs)			
Syracuse: Davis 30-140	S	yracuse: Sarette 13-26-148-0-1			
Miami: Vollenweider 11-67 Miami: Mira 7-21-94-0-0					
Syracuse	Team Statistics	Miami			
21	First Downs	11			
369	Total Net Yards	203			
221	Net Rushing	109			
148	Net Passing	94			
27-13-0	Att-Comp-Int	21-7-0			
3-2	Fumbles-Lost	2-1			
5-35	Penalties-Yards	3-29			
es: ise: Ben Schwartzwalder : Andy Gustafson	2				

Coache Svracus Miami MVP: Dick Easterly Attendance: 15,712





Heisman Trophy winner Ernie Davis rushed for 140 yards and a touchdown to lead Syracuse to a win over the Miami Hurricanes

SYRACUSE EDGES MIAMI, 15-14

PHLADELPHIA (UPI)- The Orange of Syracuse, down 14 points at halftime, roared back to life on the power running of All-American Ernie Davis for a comeback 15-14 victory over Miami in the third annual AutoZone Liberty Bowl game.

Davis, checked in the first half when the hard-hitting Hurricane line throttled the Orangemen and guilty of one of the fumbles which cost Syracuse the ball inside the Miami 10, was his slashing self in the winning touchdown drive to complete a day on which he piled up a total of 140 yards on 30 carries.

He scored the first Syracuse touchdown on a one-yard smash in the third period and was the crushing task force on a 51-yard march set up by a Miami fumble which paved the way to the Syracuse victory in the fourth period. A conversion by end Ken Erickson, a draft selection of the Buffalo Bills of the American Football League, was the deciding point after quarterback Dave Sarette passed seven yards to halfback Dick Easterly to tie the score.

Syracuse's winning touchdown was set up when halfback John Bennett of Miami fumbled and Bill Schoonover recovered on the Syracuse 49 with 12:30 left in the game.

A personal foul after Miami had stopped Syracuse gave the Orange a first down on the Miami 37 and after an offside pen-alty nullified a 15-yard Davis gain, Sarette passed 13 to Easterly. Then Davis bolted for 10 yards, added nine more, and went three for a first down on the seven. On the next play he became a decoy on the winning touchdown pass.

Sarette made a masterly fake to Ernie, who was buried by three tacklers. But while this was going on, Easterly drifted alone to the end zone and took a perfect pass from Sarette which tied the score, 14-14. Then Erickson kicked the point which was the difference in the ball game.

The power running of Davis wiped out a 14-pont lead that Mi-ami had rolled up in the first half. On their first scoring drive, the Hurricanes went 52 yards in four plays, plus an offside penalty, with the big gainer a 29-yard pass from George Mira to Larry Wilson for a first down on the Syracuse 12. "Jungle Jim" Vollenweider barreled over his left tackle for the touchdown. The conversion failed and the Hurricanes led 6-0.

Syracuse then marched twice without any scoring reward. The Orange rolled from its own 12, with Sarette completing three passes and Davis running for 10 and a first-down on the Miami three, But on second down, Davis fumbled and Bill Miller recovered on the Miami nine.

Syracuse drove again from its own 49 to the Miami 27, where Sarette's fourth down pass was incomplete.

Miami missed two scoring opportunities when Mira overthrew Miller, once when he was in the end zone and once when he was behind Davis. But with 17 seconds left to the half, halfback Nick Spinelli broke loose for a brilliant 60-yard punt return for the second Miami touchdown.

Spinelli, a sophomore back, got one block when he caught the punt, went down the sideline lane of blockers, got another block at the 35 and then cut smartly toward the center to out-race two Orangemen and score.

Mira passed to Miller for two points to give Miami a 14-0 lead.

Davis brought the crowd of 15,711 sitting in 22-degree weather to its feet with his terrific running.

Ernie gained 44 yards in seven carries as the Orange moved from its 30 to a first-down at the Miami four, but on third down, Schoonover fumbled and Larry Wilson recovered for Miami.

The respite was short-lived. Davis returned the punt nine yards to the Miami 42, swept for nine, and after Schoonover made eight yards for a first-down on the Miami seven, Davis dammed for six and then went over from the one. Sarette passed to Easterly for a two-point conversion and the score was 14-8.

Davis then was the power on the winning touchdown drive in the final quarter and as a final gesture, batted down a long forward pass which could have been a touchdown for the Hurricanes.

BEAVERS WIN ON BAKER'S BIG RUN

PHILADELPHIA (AP)- All-American quarterback Terry Baker raced 99 yards for a touchdown that gave Oregon State a 6-0 AutoZone Liberty Bowl victory over a Villanova team that was its own worst enemy this frigid Saturday.

Baker, the Heisman and Maxwell Club selection as player of the year, turned seeming adversity into advantage for the Beavers from the Pacific Northwest in the first period after a 52-yard punt by Villanova's Bill Sherlock was downed by halfback Larry Glueck on the State one.

Baker, the second best total offense gainer in college football history, surprised the ganged up Villanova defense by rolling left, brushing off a tackler in the end zone and racing up the sideline for a touchdown.

This was the only score of the nationally-televised fourth annual AutoZone Liberty Bowl game played in sub-freezing 22degree weather before a crowd of 17,048 in 100,000 seat Philadelphia Stadium.

Villanova, a 14 $\frac{1}{2}$ point underdog, fumbled away its scoring opportunities and was the victim of a holding penalty in the second period when its husky fullback Billy Joe, raced 12 yards into the end zone with what would have been the tying TD. This drive from its own 12 finally expired on an end zone pass interception.

Villanova, invited as the host team on its 7-2 record, made a bid to pull the game out in the final four minutes on a drive carrying from its 30 to the Oregon State nine, where quarterback Ted Aceto fumbled and end Paul Seale recovered for the Beavers. The winners then ran out the clock.

Except for Baker's touchdown run, the Villanova defense, eighth best in the nation, turned in a fine performance against the country's second best offense, and did a credible job containing Baker.

Actually, Villanova, known as a ball control team, ran up 20 first downs to only 11 for Oregon State, and outgained the Beavers 271 to 209 on the ground.

Baker, who in the past few weeks has spent most of his time accepting awards, appearing on television shows, and taking mid-term examinations, ran 13 times for 137 yards, and completed nine of 21 passes for 123 yards. He was under heavy pressure all day from a Villanova line that out-weighed the Oregon State forwards 15 to 20 pounds to a man.

State, which fashioned an 8-2 regular season record against generally tougher opposition than Villanova, experienced great difficulty getting any sustained offense going.

State's only sustained drive of the day came in the final quarter after a Villanova offensive was stopped at the Beavers 34 by a fourth-down blitz on Aceto.

From its 34, Oregon State moved to the 50 on a 16-yard pass from Baker to Vern Burke, the end who during the regular season caught 69 passes for 1,007 yards, both collegiate records. Villanova's pass defense held the 6-foot end to only three receptions good for 33 yards.

Baker then ripped 24 yards to the Villanova 26 running only after all his receivers were blanketed by the tight Villanova pass defense. On a fourth down play, Baker hit Olvin Moreland for 17 and a first down at the nine. But the home team tossed Baker for three and 12-yard losses, watched a pass fall incomplete and then downed the All-America quarterback for another 12-yard loss.

Baker was voted the most valuable player of the game with Joe, who gained 66 yards for Villanova, the outstanding back, and Warren Cole of Oregon State the outstanding lineman.

After Baker sent Oregon State ahead on his 99-yard run, the Beavers got a break in the second period but couldn't capitalize. Glueck signaled for a fair catch then fumbled, Len Frketich recovering on the Wildcat's 36.

Steve Clark then missed on a field goal try from the 39.

After an exchange of punts, Villanova started from its 6, advancing on seven plays to a first down at its 43. Aceto passed to Joe for four yards, and then a long pass intended for Richman was intercepted and returned 28 yards to the Wildcat 43 by Dan Sieg.

In the third period, Villanova got itself into trouble again on the kickoff as Bob Merenda kicked the ball around and the Wildcat's John McDonnell finally fell on it at the one.

IBERTY BOWL	December 15,	19	62			
A Part	•				<u>4</u>	<u>Final</u>
	Oregon State	6	0	0	0	6
	Villanova	0	0	0	0	0

Scoring Summary: Oregon State: Baker 99 yard run (pass failed)

	Individual Statistics				
Rushing: Passing: (Comp/Att/Yds/Int/TDs)					
Villanova: Joe 14-66	Villa	nova: Aceto 5-8-61-1-0			
Oregon State: Baker 13-137 Oregon State: Baker 9-21-123-0-					
Oregon State	Team Statistics	Villanova			
11	First Downs	20			
299	Total Net Yards	309			
176	Net Rushing	246			
123	Net Passing	63			
21-9-0	Att-Comp-Int	10-6-2			
3-1	Fumbles-Lost	4-4			

Penalties-Yards

Coaches: Oregon St: Tommy Prothro Villanova: Alex Bell MVP: Terry Baker

6-80

MVP: Terry Baker Attendance: 17,048



5-42




Terry Baker's 99-yard touchdown run, the longest run in college bowl history, proved to be the only score in Oregon State's win over Villanova.

LIBERTY BOWL	December 21,	19	63			
	•	<u>1</u>	<u>2</u>	<u>3</u>	<u>4</u>	<u>Final</u>
AND -	Mississippi State	13	3	0	0	16
	N.C. State	0	6	0	6	12

Attendance: 8,309

Miss St: Inman 11 yard blocked kick return (Canale kick) Miss St: Fisher 3 run (kick failed) Miss St: Canale 43 FG N.C. St: Rossi 1 run (run failed) N.C. St: Barlow 5 pass from Rossi (pass failed)

Individual Statistics							
Rushing:		Passing: (Co	omp/Att/Yds/	Int/TDS)			
Miss State: Granger 13-94		Miss Stat	e: Fisher 2-5-	10-0-0			
N.C. State: Rossi 18-67		N.C. State	e: Rossi 5-12-	58-1-1			
Mississippi State	Team Statist	ics	N.C. State				
16	First Downs		15				
303	Total Net Yard	ls	234				
275	Net Rushing		176				
28	Net Passing		58				
6-3-0	Att-Comp-In	t	12-5-0				
2-1	Fumbles-Los	t	2-2				
11-122	Penalties-Yard	ls	3-25				
Coaches: Miss State: Paul Davis N.C. State: Earl Edwards MVP: Ode Burrell	RE		6	12			



This blocked punt, which was returned for a touchdown, helped Mississippi State knock-off N.C. State.

MISS. STATE DEFEATS WOLFPACK

PHILADELPHIA (AP)- Mississippi State, its offensive power thwarted time and again by major penalties, needed a touchdown on a blocked punt and a 43-yard field goal to turn back a determined North Carolina State team 16-12 Saturday in the fifth annual and probably last AutoZone Liberty Bowl football game in Philadelphia.

A frozen turnout of 8,309 spectators watched the two Southern teams perform on a bitter 22-degree day made even colder by a biting 15 miles per hour wind whipping through the 102,000-seat Philadelphia Stadium.

The Bulldogs of Mississippi State, a late season blossoming national power, suffered 122 yards in penalties, most of them 15-vard assessments that stymied scoring bids. A penalty for a foul on a free ball after a punt helped North Carolina State maintain a drive that resulted in its first touchdown.

The Mississippians ripped to a 13-0 lead in the first period when Bill McGuire, junior tight end, blocked Dave Houtz' punt, and end Tommy Inman picked up the loose ball and raced 11 yards into the end zone.

Later in the guarter, the Bulldogs drove 47 yards on seven plays with quarterback Sonny Fisher running the final three.

In the second period, Mississippi State, which finished fourth in its conference although defeating several of the nation's ranking teams, drove to the Wolfpack 25, but had to settle for a 43-yard field goal by Justin Canale, a 214-pound junior guard.

Trailing 16-0, North Carolina State, co-champions of the Atlantic Coast Conference, got a big break when it punted and Mississippi State was penalized for clipping while the ball was in the air. The penalty enabled the Wolfpack to maintain possession and continue a drive that led to their first TD, a one-yard quarterback sneak by Jim Rossi, who was voted the outstanding back in the game.

COLEMAN LEADS UTAH OVER WVU

ATLANTIC CITY, NJ (AP)- Ron Coleman, a speedy halfback, led Utah through West Virginia's porous defenses for a 32-6 victory yesterday in college football's first indoor bowl game, the sixth annual AutoZone Liberty Bowl inside spacious Convention Hall before a crowd of 6,059.

The 5-foot-8, 172-pound senior from San Francisco ran 53 yards to give Utah a 19-0 halftime lead. He carried 15 for 154 yards, picking his holes behind crisp blocking.

With the offensive line opening large gaps in West Virginia's forward wall and the always dry field providing sure footing for Coleman, his substitute Andy Ireland, and fullback Allen Jacobs, Utah lost little time establishing their superiority.

Of the six times Utah had the ball in the first half, Coach Ray Nagel's team drove 45 and 77 yards for touchdowns and Roy Jefferson kicked field goals of 29 and 32 yards. One march faltered at the West Virginia one-yard line and an errant lateral killed the other.

Not only did Utah's offensive line push the Mountaineers all over the field but its heralded defense throttled West Virginia's quarterback Allen McCune and rarely permitted the Southern Conference Champions to mount an attack.

The Utes, co-champions of the Western Athletic Conference, wasted little time in settling matters. A 50yard drive the first time they had the ball ended in Jefferson's first field goal and a 16-point second period wrapped it up. Utah scored its first touchdown midway through the second period, after fielding a punt on the Mountaineer 45. From the 28, Coleman ran 12 yards around his own right end.

Jacobs smashed to the 11 and on a keeper, quarterback Earnest Pokey Allen faked to Coleman and barreled the remaining distance to the end zone.

IRFRT December 19, 1964 4 Final 3 7 Utah 3 16 6 32 West Virginia 0 0 6 0 6

Scoring Summary:

W

Utah: Jefferson 32 FG Utah: Allen 11 run (Jefferson kick) Utah: Jefferson 35 FG Utah: Coleman 53 run (pass failed) Utah: Ireland 47 run (run failed) WVU: Clegg 6 pass from McCune (pass failed) Utah: Morley 33 pass from Groth (Pullman kick)


Individual Statistics

Rushing:	
Utah: Coleman 15-154	
est Virginia: Leftridge 11-73	

Passing: (Comp/Att/Yds/Int/TDs) Utah: Allen 5-11-72-2-0 West Virginia: McCune 13-28-123-4-1

Utah	Team Statistics	West Virginia
25	First Downs	12
466	Total Net Yards	228
323	Net Rushing	105
143	Net Passing	123
23-11-0	Att-Comp-Int	28-13-4
3-3	Fumbles-Lost	1-1
8-61	Penalties-Yards	2-29

Coaches: Utah: Ray Nagel West Virginia: Gene Corum MVP: Ernest Allen Attendance: 6.059





In the first ever indoor bowl game, an end zone perspective of the action highlights Utah's win over West Virginia

December 18, 1965 AUBURN Final 3 4 Ole Miss 7 3 13 Auburn

0

0 0

Scoring Summary:

Ole Miss: Keyes 42 FG Auburn: Bryan 44 run (Lewis kick) Ole Miss: Cunningham 6 pass from Graves (Keyes kick) Ole Miss: Keyes 30 FG

]	Individual Statis	stics	
Rushing:	Passing:		
Ole Miss: Dennis 15-75		Ole Miss: Graves 2-10-15-1-1	
Auburn: Bryan 19-111		Auburn: Bowden 11-24-112-0-0	
Ole Miss	Team Statistic	s Auburn	
11	First Downs	15	
213	Total Net Yards	268	
189	Net Rushing	156	
24	Net Passing	112	
12-4-1	Att-Comp-Int	24-11-0	
0-0	Fumbles-Lost	0-0	
4-25	Penalties-Yards	5-29	

Coaches: Ole Miss: John Vaught Auburn: Shug Jordan MVP: Tom Bryan Attendance: 38,607



7



Auburn's Tom Bryan (19), the game's MVP, is stopped on an end run by Ole Miss linebacker Lee Garner, the game's Outstanding Defensive Lineman.

REBELS WIN DEFENSIVE BATTLE

MEMPHIS, Tenn. (UPI)- Mississippi marched 59 yards with the second half kickoff for a touchdown Saturday to defeat Auburn 13-7 in an AutoZone Liberty Bowl battle of defensive giants.

The Rebel touchdown came on a six-yard pass from Joey Graves to Doug Cunningham to put Ole Miss in front 10-7. Jimmy Keyes kicked a 42-yard field goal in the first quarter and iced the game for Ole Miss with a 30-yard field goal in the final period.

Auburn fullback Tom Bryan, the game's most valuable player, put the Plainsmen ahead 7-3 in the second period with a 42-yard touchdown burst.

Auburn threatened with less than a minute to go, driving to the Mississippi nine but quarterback Alex Bowden missed on three pass attempts and on fourth down was dumped eight yards behind the line of scrimmage.

Ole Miss took possession and the clock ran out.

Mississippi capitalized on a bad gamble by Auburn to set up its first score, Keyes' 42-yard field goal. Auburn tried to make it on fourth and one and lost eight yards. Ole Miss took over at the Auburn 43 and on first down quarterback Jimmy Heidel picked up 32 yards on a spectacular criss-crossing run. The Rebel's drive bogged down after three short gains and Keyes made his kick.

Mississippi's final score, Keyes' 30-yard field goal, came in the fourth quarter when a Mississippi drive sputtered at the Auburn 11.

Bryan gained 111 yards in 19 carries for the most valuable player award.

The punt turned out to be the most important weapon in the game. Both teams had excellent kickers, Tommy Lunceford of Auburn and left-footed Chuck Norman of Mississippi.

Lunceford punted eight times, all high, spiraling boots that twisted menacingly towards receivers. None were dropped but all pushed Mississippi back to its goal. He averaged 39 yards per punt. Norman kicked nine times, a AutoZone Liberty bowl record, for 34.1 yards.

9th-RANKED MIAMI WINS

Memphis, Tenn. (AP) - Quarterback Bill Miller engineered a 70-yard touchdown drive in the fourth quarter Saturday to give ninth-ranked Miami a 14-7 victory over Virginia Tech in the eighth annual AutoZone Liberty Bowl.

The big play on the game-winning march was a 38-yard Miller-to-Jim Cox pass to Tech's five. Doug McGee lunged into the end zone four plays later from the one.

Tech scored early on a one-vard run by Tommy Francisco and Miami tied it 7-7 in the third period on a seven-yard pass from Miller to Joe Mira, brother of San Francisco quarterback George Mira.

The AutoZone Liberty Bowl had a record paid attendance of 39,101, but only 25,012 showed up because of 36-degree temperature and a light rain.

Miller, a junior, completed three passes to Cox on the final scoring drive and each time kept the march alive with a first down. With first and five, Mira reached the two on two carries, then McGee got one before diving over the line to score.

In the third quarter, Miami drove 47 yards to score, but the key was a 15-yard roughing-the-punter penalty which gave the Hurricanes new life at the Tech 26. Miller kept his team on the ground until he got to the seven, where he hit Mira with a touchdown pass.

It was a defensive battle in which Miami gained only 163 yards in total offense and Tech only 111.

Tech got its touchdown when halfback Jim Richards blocked a Miami punt and Tech took over at the Miami 21. Francisco carried four straight times and scored from the one.

Richards had never rushed a punter until this game and he had not played since he broke his collarbone against Kentucky Oct. 8.

Tech's quick defense prevented Miami from gaining a first down until the final minute and a half in the second quarter.

The longest play of the game was Francisco's 57-yard second half kickoff return, but Tech was forced to punt four plays later.

Defensive guard John Barnett of Miami intercepted a pass and returned it 42 yards to the Tech 18 in the third period. But Miami was held at the Tech 9.

Francisco carried 21 times and was the game's leading ground gainer with 55 yards, and Miller completed nine of 26 passes for 91 vards.

Cox, a junior end who caught 41 passes during the regular season, caught five for 77 yards and was voted the game's most valuable player.

Francisco was named the game's offensive back, with Virginia Tech's All America Frank Loria chosen defensive back. Sophomore end Ted Hendricks of Miami was the outstanding defensive lineman.



December 10, 1966 4 Final Miami #9 0 0 7 7 14 Virginia Tech 7 7 0 0 0

Scoring Summary:

Virginia Tech: Francisco 1 run (Utin kick) Miami: Mira 7 pass from Miller (Harris kick) Miami: McGee 1 run (Harris kick)

Iı	ndividual Statistic	cs	
Rushing:	Passing: (Comp/Att/Yds/Int/TDs)		
Miami: McGee 12-36	1	Miami: Miller 9-26-99-1-1	
Virginia Tech: Francisco 21-	-55 Virgi	nia Tech: Stafford 4-13-59-0-0	
Miami	Team Statistics	Virginia Tech	
11	First Downs	7	
163	Total Net Yards	111	

Net Rushing

Net Passing

Att-Comp-Int

Fumbles-Lost

Penalties-Yards

103
55
108
28-10-0
1
7-80
Coaches:
Miami: Charlie Tate
Virginia Tech: Jerry Claiborne

MVP: Jimmy Cox

Attendance: 39,101



36 75

16-6-1

2

6-57



Tech's Gene Fisher (87) reaches for but fails to get his hands on a pass in the end zone in a game that saw the Miami Hurricanes beat the Hokies.

UIBERTY December 16, 1967

BOWL		<u>1</u>	<u>2</u>	<u>3</u>	<u>4</u>	<u>Final</u>
	N.C. State	0	7	0	7	14
SECRET ELEMONT	Georgia	0	7	0	0	7

Scoring Summary:

NC State: Martel 6 pass from Donnan (Warren kick) Georgia: Jenkins 1 run (McCullough kick) NC State Barchuk 1 run (Warren kick)

Rushing:	Passing: (Comp/Att/Yds/Int/TDs				
NC State: Bowers 10-35	NC Stat	e: Donnan 16-24-121-1-1			
Georgia: Jenkins 16-33	Georgia: Moore 10-22-124-1				
N.C. State	Team Statistics	Georgia			
14	First Downs	14			
207	Total Net Yards	276			
79	Net Rushing	140			
128	Net Passing	136			
25-17-1	Att-Comp-Int	23-11-1			
2-1	Fumbles-Lost	2-0			
3-45	Penalties-Yards	6-67			

Coaches: N.C. State: Earle Edwards Georgia: Vince Dooley MVP: Jim Donnan Attendance: 35,045





On a beautiful day for football, the AutoZone Liberty Bowl hosted a match-up between the Georgia Bulldogs and the N.C. State Wolfpack.

NORTH CAROLINA STATE WINS

Memphis, Tenn., (AP)- North Carolina State turned back two Georgia scoring bids in the last four minutes Saturday, preserving a 14-7 upset victory over the Bulldogs in the ninth annual AutoZone Liberty Bowl.

The Wolfpack scoring its first bowl victory ever, stopped a Georgia drive on the one yard line with 3:27 left and then stopped another Bulldog scoring bid on the ten. Quarterback Jim Donnan, hitting on 16 of 24 passes, directed the North Carolina State triumph, which gave the Wolfpack nine victories for the first year since 1927.

The conquest by the Atlantic Coast Conference team was the first by an ACC football squad over a Southeastern Conference club in 24 tries.

The Wolfpack, determined to prove it deserved its last minute invitation to the AutoZone Liberty Bowl, cracked a 7-7 tie in the fourth quarter but almost blew its lead when it had a punt blocked out of its own end zone with 10 seconds left.

The Bulldogs recovered the blocked ball on the North Carolina State nine, but they were unable to gain in four plays and the Wolfpack then ran out the clock.

The loss left Georgia with a 7-4 record for the year, with the Wolfpack closing the campaign with a 9-2 mark.

North Carolina State scored first with Donnan tossing a six yard touchdown pass to Harry Martell in the second quarter. Georgia tied the score later in the period on Ronnie Jenkins' one yard touchdown plunge, set up by quarterback Kirby Moore's pass to Denis Hughes.

North Carolina State, helped by a pair of pass interference violations committed by Georgia, scored the winning touchdown in the last quarter with 13 minutes left when Tony Barchuck cracked over from the 1-yard line.

15

OLE MISS BATTLES BACK FOR WIN

Memphis, Tenn. (AP)- Mississippi battled back from a flurry of early scores by Virginia Tech and rolled to a 34-17 victory over the fumbling Gobblers in an explosive AutoZone Liberty Bowl football duel Saturday.

The Rebels wiped out a 17-0 deficit behind the passing of Archie Manning and an alert defense which pounced on three Virginia Tech fumbles and intercepted two passes.

Manning, a lanky sophomore whom Coach Johnny Vaught calls one of his best, ignited the Mississippi comeback with touchdown passes of 21 and 23 yards in the second quarter. Halfback Steve Hindman put the Rebels ahead to stay on the opening play of the second half with a 79-yard touchdown run.

The Rebels, playing in their 12th straight bowl game, clinched the triumph in the last period when Bob Bailey bolted 70 yards for a touchdown with an intercepted pass, and Van Brown kicked a pair of field goals from 46 and 26 yards.

The Gobblers, who had not fumbled in their last five games and boasted a 7-3 season record, swept to the lead with some surprising razzle-dazzle. They startled the Rebels and a record crowd of 46,206- including vice-president-elect Spiro Agnew- with a muddle huddle which produced a touchdown on their second running play. Ken Edwards dashed 58 yards for the score on the play in which the Gobblers huddled on the line of scrimmage, quarterback Al Kincaid walked to the ball and casually pitched it to Edwards.

That touchdown took only 27 seconds, and Virginia Tech scored again two minutes later on Terry Smooth's seven-yard run set up by a Manning fumble.

The Gobblers widened the gap on a 29-yard field goal by Jack Simcsak later in the opening period. But then the running back bogged down and the Rebels rolled to their seventh triumph of the year.

Virginia Tech completed only one pass, and that completion produced only a two-yard gain in the final minutes.

Vaught said a Virginia tech gamble that backfired after the Gobbler's field goal was the key to the Mississippi comeback.

Tech tried an onside kick after the field goal and Mississippi recovered on the Gobbler's 49. The Rebels needed only seven plays to produce their first touchdown and then pulled away.

Virginia Tech pounded through Mississippi's defense for 310 yards rushing, but the lack of a passing attack was fatal for the Gobblers' comeback hopes.

Kincaid, returning to action after a month's layoff, missed on all four throws he tried. Sophomore Wayne Humphries hit one of three.

Manning connected on 12 of 28 passes for 141 yards, but the game's most valuable player award went to Hindman. The senior halfback gained 121 yards rushing and his go-ahead touchdown run was the longest of his career.

Edwards, moved to fullback in mid-season, gained 119 yards in 12 carries for Tech. Smoot picked up 91 on 21 tries in the televised game played in 28-degree weather.



ecember 14, 1968					
	<u>1</u>	<u>2</u>	<u>3</u>	<u>4</u>	<u>Final</u>
Ole Miss	0	14	7	13	34
Virginia Tech	17	0	0	0	17

Scoring Summary:

Va Tech: Edwards 58 run (Simcsak kick) Va Tech: Smoot 7 run (Simcsak kick) Va Tech: Simcsak 29 FG Ole Miss: Shows 21 pass from Manning (Brown kick) Ole Miss: Felts 23 pass from Manning (Brown kick) Ole Miss: Hindman 79 run (Brown kick) Ole Miss: Bailey 70 interception return (Brown kick) Ole Miss: Brown 46 FG Ole Miss: Brown 26 FG

Individual Statistics

Rushing: Ole Miss: Hindman 12-121 Virginia Tech: Edwards 12-119 Passing: (Comp/Att/Yds/Int/TDs) Ole Miss: Manning 12-28-141-1-2 Virginia Tech: Humphries 1-3-0-2-0

Ole Miss	Team Statistics	Virginia Tech
15	First Downs	16
326	Total Net Yards	332
185	Net Rushing	330
141	Net Passing	2
28-12-1	Att-Comp-Int	7-1-2
3-2	Fumbles-Lost	5-3
4-30	Penalties-Yards	12-120

Coaches:

Ole Miss: John Vaught Virginia Tech: Jerry Claiborne **MVP:** Steve Hindman **Attendance:** 46,206



Sophomore quarterback Archie Manning's second half scrambling sparked Ole Miss to victory over Virginia Tech.

AutoZone Liberty Bow

December 13,	19 <u>1</u>	69 <u>2</u>	<u>3</u>	<u>4</u>	<u>Final</u>
Colorado	10	21	7	9	47
Alabama	0	19	14	0	33

Colo: Walsh 13 run (Haney kick) Colo: Haney 30 FG Colo: Anderson 4 run (Haney kick) Bama: Hunter 31 run (Buck kick) Bama: Ranager 6 run (pass failed) Colo: Walsh 15 run (Haney kick) Bama: Musso 2 run (run failed) Colo: Engle 91 kickoff return (Haney kick) Bama: Langston 55 pass from Hayden (Buck kick) Colo: Anderson 2 run (Haney kick) Bama: Musso 10 pass from Hayden (Buck kick) Colo: Brundige safety Colo: Anderson 3 run Haney kick)

I	ndividual Stati	stics	
Rushing:	Rushing: Passing: (Comp/Att/		
Colorado: Anderson 35-254	4	Colorado: E	Bratten 3-11-49-3-0
Alabama: Musso 23-107		Alabama: Ha	ayden 8-21-164-0-2
Colorado	Team Statistic	es A	labama
29	First Downs		24
563	Total Net Yards		367
473	Net Rushing		155
90	Net Passing		212
16-6-3	Att-Comp-Int	:	34-14-0
3-2	Fumbles-Lost		2-0
8-94	Penalties-Yards		2-24
Coaches:	_		

Colorado: Eddie Crowder Alabama: Paul "Bear" Bryant **MVP:** Bob Anderson **Attendance:** 50,042





Ward Walsh goes over the goal line for Colorado's first touchdown with Alabama's Bill Blair (25) making a valiant attempt to stop the Buff's running back from scoring a touchdown.

CRIMSON TIDE TURNED BACK BY COLORADO

Memphis, Tenn. (AP)- All American tailback Bob Anderson barreled through Alabama's defense for three touchdowns and more than 250 yards rushing Saturday as Colorado whipped the Crimson Tide 47-33 in a wild AutoZone Liberty Bowl football game.

Anderson, a 208-pounder scored Colorado's go-ahead touchdown with 10:57 remaining on a two-yard smash that capped a 53-yard drive and erased a valiant comeback by the smaller Tide.

Alabama, trailing once 17-0 and 31-19 at halftime, rallied in the third period on the passing of reserve quarterback Neb Hayden, who hurried touchdown passes of 55 yards to Griff Langston and 10 yards to Johnny Musso to give Alabama a 33 -31 lead in the middle of the quarter.

Colorado, which pushed Alabama all over the field in the first 18 minutes, stunned the Tide with a razzle-dazzle 91 yard kickoff return just before halftime. Steve Engel bolted down the right sideline after taking a handoff on the kickoff.

The defeat was the third straight for Coach Paul "Bear" Bryant's Crimson Tide in bowl games.

Alabama, which has made more bowl appearances than any other college, saw its overall bowl record fall to 12-9-2.

Anderson, named the game's most outstanding player, gained 254 yards on 31 carries, both AutoZone Liberty Bowl records, and had one 31-yard sprint nullified by a penalty. The big Buffalo tailback frequently broke for runs of 20 or more yards, running over Alabama defenders almost at will.

Colorado netted 563 yards total offense, including 473 on the ground.

Fullback Ward Walsh scored two touchdowns for Colorado on runs of 13 and 15 yards. Dave Henry booted a 30-yard field goal and added six extra points as Colorado, a one-point favorite, boosted its bowl record to 3-1.

Scott Hunter, Alabama's starting quarterback who sat out the second half with a knee injury, scored the Tide's first touchdown on a 31-yard sneak that caught the Colorado defense asleep with only one laying a hand on him.

Musso scored on a two-yard plunge and Ranager on a sixyard sweep to wrap up the Tide scoring. Colorado's vicious defensive line protected the Buffalo lead in the final quarter.

TULANE STUNS COLORADO, 17-3

Memphis, Tenn. (AP)- Dave Abercrombie dashed 66 yards with the second-half kickoff to set up the go-ahead touchdown Saturday as Tulane, participating in a bowl game for the first time in 30 years, stunned favored Colorado 17-3.

Abercrombie, a 190-pound senior tailback, scored both Tulane touchdowns in the second half on runs of two and four yards and hammered out 124 yards rushing against the bigger Buffaloes.

After a 3-3 halftime deadlock, Abercrombie took the second half kickoff and sprinted up the middle of the field, breaking through a clearing at his own thirty and raced to the Colorado 30 where a quartet of Buffalo defenders finally stopped him.

Tulane needed only four plays to score, with fullback Bob Marshall running for 16 and 13 yards before Abercrombie punched over from the two only 1:42 into the third quarter.

Tulane's defense took care of Colorado the rest of the way, holding its vaunted triple option attack to only 14 net yards in the third quarter. Colorado did not penetrate Tulane territory in the second half.

Tulane, which lost its most recent bowl appearance to Texas A&M 14-13 in the 1940 Sugar Bowl, drove 57 yards for the clinching score midway through the final period.

A 15-yard unsportsmanlike conduct on the Colorado bench helped the drive before Marshall and Abercrombie alternated running it to the four. Abercrombie then scored with 8:05 left in the game. The triumph ended an 8-4 season, its best in 20 years. Colorado finished its year at 6-5.

It was a vicious defensive battle in which tempers flared often but fisticuffs never erupted. After almost every play, players from each team appeared to be swapping verbal abuse.

Tulane's first score on Lee Gibson's 19-yard field goal in the first period shortly after linebacker Rick Kingrea, a second team All-American, sprinted 44 yards to the Colorado six after intercepting a pass by Paul Arendt.

Colorado then put together its only drive of the day that produced more than three first downs. The Buffaloes held the ball for 8 1/2 minutes on an 18-play drive that ended with Dave Henry's 32-yard field goal with 7:55 remaining in the half.


Arendt gained 29 yards in nine carries and tailback John Tarver 34 in six on the drive during which no passes were thrown.

Tulane missed a pair of scoring opportunities in the final four minutes of the half, once after David Herbert grabbed a fumble in the air at the Colorado 24, and later when Mike Walker completed a 22-yard pass to Steve Barrios at the Colorado 29 in the final 30 seconds.

The first threat ended when Tulane faked a field goal only to fail on an attempted pass. The second was stopped when Pat Murphy intercepted a Walker pass at the 10 and returned it 28 yards where he slipped attempting to cut back into an open field.

Abercrombie was a unanimous selection as the game's most outstanding player.





Scoring Summary:

Tulane: Gibson 19 FG Colo: Haney 32 FG Tulane: Abercrombie 2 run (Gibson kick) Tulane: Abercrombie 4 run (Gibson kick)

I	ndividual Stati	stics
Rushing:]	Passing: (Comp/Att/Yds/Int/TDs)
Tulane: Abercrombie 25-12	28	Tulane: Walker 3-8-28-1-0
Colorado: Arendt 29-65		Colorado: Arendt 3-7-20-1-0
Tulane	Team Statisti	cs Colorado
15	First Downs	13
241	Total Net Yard	s 175
213	Net Rushing	155
28	Net Passing	20
9-3-1	Att-Comp-Int	7-3-1



Att-Comp-Int Fumbles-Lost Penalties-Yards



Tulane: Jim Pittman Colorado: Eddie Crowder MVP: David Abercrombie Attendance: 44 640

Coaches:

4 - 0

5-39



4-1



Tulane's Dave Abercrombie plunges towards the end zone for one of his two touchdowns in a MVP performance against Colorado.

	December 20,			<u>3</u>	<u>4</u>	<u>Final</u>
	Tennessee #9	7	0	0	7	14
n iovi	Arkansas #18	0	7	0	6	13

Te


Tenn: Rudder 2 run (Hunt kick) Ark: Hodge 36 pass from Ferguson (McClard kick) Ark: McClard 19 FG Ark: McClard 30 FG Tenn: Watson 17 run (Hunt kick)

Rushing:	Passing: (Comp/Att/Yds/Int/TDs)			
nessee: Watson 11-39	Tennesse	ee: Maxwell 10-20-120-3-0		
rkansas: Saint 17-71	Arkansas: Ferguson 18-28-200-			
Tennessee	Team Statistics	Arkansas		
15	First Downs	22		
239	Total Net Yards	367		
97	Net Rushing	167		
142	Net Passing 200			
21-11-3	Att-Comp-Int	28-18-3		
1-1	Fumbles-Lost	2-2		
7-73	Penalties-Yards	6-85		

Coaches:

Tennessee: Bill Battle Arkansas: Frank Broyles **MVP:** Joe Ferguson **Attendance:** 51,410





Curt Watson scoring Tennessee's winning touchdown against Arkansas in the most controversial AutoZone Liberty Bowl ever.

WATSON SCAMPERS 17 YARDS WITH WINNING TD

Memphis, Tenn. (UPI)- Tennessee fullback Curt Watson ran 17 yards with 1:56 left to play in the AutoZone Liberty Bowl Monday night to give the ninth-ranked Volunteers a 14-13 victory over Arkansas before a record crowd of 51,410.

The winning touchdown was set up on a fumble recovery by tackle Carl Witherspoon at the Arkansas 37 with less than three minutes to play. It was the first time that Tennessee had the ball in Arkansas territory in the second half.

Three plays later, Watson went in to score.

Tennessee's other touchdown came on a two-yard plunge by tailback Bill Rudder in the first quarter.

The victory overshadowed the performance of Arkansas quarterback Joe Ferguson, who threw a 36-yard touchdown pass and completed 18 of 28 passes for 200 yards against a tough Tennessee defense.

George Hunt kicked the game-winning extra point for the Vols.

Jim Hodge took Ferguson's touchdown pass in the second quarter to tie the game 7-7 at the half. Stumpy Billy McClard kicked field goals of 20 and 30 yards in the final quarter following two interceptions by Arkansas defensive back Louis Campbell to put Arkansas ahead 13-7.

Campbell also had an interception in the first half.

Tennessee's defense halted two Arkansas drives in the third quarter with a fumble recovery and an interception. Arkansas drove to the Tennessee 34 with the second half kickoff by All-American safety Bobby Majors intercepted a Ferguson pass at the Tennessee 13.

Later in the third quarter Arkansas moved the ball to the Tennessee 7, but defensive back Eddie Brown recovered a fumbled pitchout on the 11.

The two teams, playing for only the second time in their history and the first time since 1907, when Tennessee won 14-2, went into the second half tied after Ferguson opened up the passing game in the second quarter.

The 6-2 junior from Shreveport, La., completed six straight passes in a 66-yard drive late in the first half, capping it with his pass to Hodge alone in the end zone.

The scoring play came right after Hodge, slammed to the ground by a Tennessee defender when he caught a flare pass, threw the ball down in disgust and Arkansas was penalized 15 yards for unsportsmanlike conduct.

Tennessee's opening drive went 55 yards in eight plays, capped by Rudder's plunge. A key pass interference penalty against Arkansas' Clark Irwin at the Razorback 22 kept the drive alive. On the next play, Rudder threw a halfback pass to split end Emmon Love at the two to set up the score.

STEVENS PACES GEORGIA TECH PAST IOWA STATE 31-30

Memphis, Tenn. (AP)- Jim Stevens, who started the 1972 season as a third-string quarterback at Georgia Tech and ended it by engineering a heart-thumping 31-30 victory Monday night over Iowa State in the AutoZone Liberty Bowl, said he just hoped to be a reserve.

"I just wanted to do my job and establish myself as the No. 2 quarterback behind Eddie," Stevens said after the game.

Stevens, who was named the game's outstanding player for throwing three touchdown passes, was referring to Tech's regular quarterback for most of the season, Eddie McAshan, who was suspended prior to the Yellow Jacket's last game of the regular season for missing practice.

Tech, which finished 7-4-1, scored what proved to be the decisive touchdown with 11:28 left in the game on a three yard pass from Stevens, a 6-foot-1, 190-pound junior, to thirdstring fullback Kevin McNamara. Bobby Thigpen kicked what turned out to be the winning extra point.

But Stevens later fumbled as he pitched out, Iowa State's Larry Hunt recovered on the Tech 33 and seven plays later Cyclone quarterback George Amundson rifled a five-yard TD pass to split end Ike Harris, making the score 31-30 with 1:36.

On a two-point conversion attempt, Amundson bothered by Tech end Beau Bruce, hurriedly threw beyond the end zone and the score stood.

"Stevens executed almost perfectly," Tech coach Bill Fulcher said after the game.

He hit on 12 of 15 passes for 157 yards and scrambled twice to keep Tech drives alive though he netted only nine yards rushing.

Iowa State's Johnny Majors, who announced after the game he will take the head coaching job at Pittsburgh, said there was never any doubt about going for two after the Cyclone's last touchdown.

"We thought it would work since Amundson's runs on the sprint out had worked and we thought the receivers would get open because they were giving him room to the outside. The receiver was covered momentarily and the rush was a little better than we had expected."

Iowa State, which ended 5-6-1, took a 14-3 lead after the first quarter and appeared to be headed for a route. But the Engineers narrowed the margin to 21-17 at halftime and tied it 24-24 after three periods.

After Cam Bonifay's 32-yard field goal gave Tech a 3-0 lead early in the first quarter, the Cyclones scored on their next two possession with Amundson hurling a 13-yard TD pass to Harris and tailback Moses Moore running one yard for the other score.

Tech came back to take the lead 17-14 on a nine-yard pass from Stevens to split end Jim Robinson and a 19-yard run by safety Gary Faulker with an intercepted Amundson pass.

But Tech's lead was brief as Iowa State's Wille Jones picked up the kickoff on the seven, circled back to the three, then raced up the sideline and cut across the field in going all the way for the score. That made it 21-17.

Tech again took the lead on a pass play covering 22 yards from Stevens to fullback Rob Healy in the third quarter. State's Tom Goedjen booted a 30-yard field goal later in the period to set up the thrilling fourth quarter.

An estimated 150 black pickets marched outside Memphis Memorial Stadium prior to the game to protest McAshan's suspension.

McAshan said he missed practice because Fulcher refused to provide him with extra tickets to the Georgia game for his family.

Most of the Tech and Iowa State black players wore black armbands during the game as a symbol of their support of McAshan. The black players had been urged by civil rights groups to boycott the game but none did.



Scoring Summary:

GT: Bonifay 32 FG ISU: Harris 13 pass from Amundson (Goedjen kick) ISU: More 1 run (Goedjen kick) GT: Robinson 9 pass from Stevens (kick failed) GT: Faulker 19 INT return (Thigpen kick) ISU: Jones 93 kickoff return (Goedjen kick) GT: Healy 22 pass from Stevens (Thigpen kick) ISU: Goedjen 30 FG GT: McNamara 3 pass from Stevens (Thigpen kick) ISU: Harris pass from Amundson (pass failed)


Individual Statistics


Rushing: Georgia Tech: Southall 22-48 Iowa State: Amundson 13-78 Passing: (Comp/Att/Yds/Int/TDs) Georgia Tech: Stevens 12-15-157-1-3 Iowa State: Amundson 10-19-153-2-2

Georgia Tech	Team Statistics	Iowa State
18	First Downs	18
280	Total Net Yards	338
123	Net Rushing	185
157	Net Passing	153
15-12-1	Att-Comp-Int	19-10-2
5-2	Fumbles-Lost	3-2
1-5	Penalties-Yards	4-39

Coaches:

Georgia Tech: William Fulcher Iowa State: Johnny Majors MVP: Jim Stevens Attendance: 50.021





Tech substitute quarterback Jim Steven had greatness and the MVP award thrust upon him for his performance. Here he is face masked by Iowa State's Merv Krakau (79).

 $\mathbf{20}$

15 LIBERTY	December 17,	19	73			
ALL STREET	•	<u>1</u>	<u>2</u>	<u>3</u>	<u>4</u>	<u>Final</u>
NEW ,	N.C. State #16	7	3	7	14	31
	Kansas #19	0	10	0	8	18

MVP: Stan Fritts

Attendance: 50.011

NC St: Fritts 2 run (Sewell kick) Kansas: Miller 12 pass from Jaynes (Love kick) NC St: Sewell 33 FG Kansas: Lowe 18 FG NC St: Fritts 8 run (Sewell kick) NC St: Young 12 run (Sewell kick) NC St: Henderson 31 INT return (Sewell kick) Kansas: Miller 12 run (Adams pass from Jaynes)

1	Individual Statis	tics				
Rushing:	Passing: (Comp/Att/Yds/Int/TDs)					
N.C. State: Fritts 18-83		N.C. State: Shaw 5-8-71-1-0				
Kansas: Miller 15-104		Kansas: Jaynes 24-38-218-2-1				
N.C. State	Team Statistics	Kansas				
17	First Downs	24				
274	Total Net Yards	348				
188	Net Rushing	130				
86	Net Passing	218				
14-7-1	Att-Comp-Int	38-24-2				
2-0	Fumbles-Lost	2-1				
3-35	Penalties-Yards	4-37				
Coaches:						
N.C. State: Lou Holtz						
Kansas: Don Fambrough						



The Wolfpack of North Carolina State celebrate its 31-18 win against Kansas. Helping leading the post-game cheers are Coach Lou Holtz and Bobby Pilz (21) and the WolfPack players.

FRITTS SCORES TWICE AS **STATE TAKES LIBERTY 31-18**

MEMPHIS, Tenn. (AP)- Stan Fritt, who once made an unassisted triple play, is the right man in the right spot even in football.

Fritts scored two touchdowns and was the mainstay in North Carolina State's ball-control offense Monday night as the Wolfpack blitzed Kansas 31-18 in the nationally televised AutoZone Liberty Bowl football game- the first of the major bowls.

"We honestly believed we could run against them," said Fritts, who made the rare triple play three years ago as a Senior League third baseman. "We could run against anybody."

Fritts, a fullback considered too small to play major college just three years ago, smashed his way for 83 yards Monday night in 18 carries.

A 6-foot-1, 205 pound junior from Oak Ridge, Tenn., who first enrolled at Murray State in Kentucky, he scored on runs of two and eight yards.

His eight-yard run came in the third quarter and put the Wolfpack ahead 17-10-a lead they never relinquished.

North Carolina State, finishing the season 9-3, increased the lead to 31-10 in the fourth quarter on a 12-yard run by Charley Young and on a pass interception by freshman defensive tackle Jim Henderson, who returned it 31 yards for the score.

The Wolfpack victory overshadowed the brilliance of Dave Jaynes, Kansas' All-American guarterback, who hit 24 of 38 passes for 218 yards and one touchdown. Kansas closed at 7-4-1.

'We're not real fancy," Wolfpack head coach Lou Holtz said. "We just try to run at people, and I feel we do a pretty good job of that."

"We wanted to do several things in this game, punish their receivers, not give up the deep one, force Jaynes to go to his secondary receivers and keep him contained."

Kansas Coach Don Fambrough said the Wolfapack controlled the ball and made the big plays.

"North Carolina State converted so many third down situations and of course that was a factor. We were not sharp on offense. We were dropping balls and doing things you just can't do. Of course they had a lot to do with that."

The Wolfpack's other score was a 33-yard field goal by Ron Sewell. Kansas scored on passes covering 12-yards from Jaynes to Robert Miller, a 12-yard run by Miller and a 28yard field goal by Mike Love.

TENNESSEE WINS 7-3 THRILLER

MEMPHIS, Tenn. (AP)- Backup quarterback Randy Wallace lifted an 11-yard scoring pass to Larry Seivers with 2:38 left Monday night to propel Tennessee to a 7-3 AutoZone Liberty Bowl victory over the Maryland Terrapins.

Tennessee appearing headed for defeat, got new life when Maryland tried to punt and center Marion Koprowski's snap went over the head of punter Phil Wangenheim and was finally chased down at the seven-yard line, with the Vols taking possession.

Wallace, forced into the game after Condredge Holloway was shaken up, found Seivers at the back of the end zone on third down after All-American defensive lineman Randy White appeared to have blunted Tennessee's last-ditch effort for victory.

Six minutes before the winning touchdown, White blocked a 31-yard field goal attempt by Ricky Townsend after Holloway, who was hurt on the play, juggled the snap from center.

One play before the Wallace-to-Seivers touchdown pass, White had thrown to Wallace for a ten-yard loss.

The toss by Wallace, who missed several games early this year when his right side was partially paralyzed by a mysterious ailment, gave the Vols their third victory of the year on last-minute heroics. The Terps threw a late scare into Tennessee, driving to the Vol 20 with time running out, but defensive back Ernie Ward killed the threat with nine seconds left when he intercepted quarterback Bob Avellini's deflected pass at the two yard line.

One play earlier, Maryland barely missed a touchdown when Frank Russell caught an option pass from tailback Louis Carter just outside the end zone.

Maryland, finishing the season 8-4, scored early in the second guarter when defensive back Bob Smith returned a punt 63 yards and set up a 23-yard field goal by Steve Mike-Mayer. Smith, sprinting down the right sideline, almost escaped for a touchdown, but was brought down by the last man between him and the goal, punter Nell Clabo.

Tennessee, improving its record to 7-3-2, was a onetouchdown underdog to the 10th-ranked Terps.



Scoring Summary:

Maryland: Mayer 28 FG Tennessee: Seivers 11 pass from Wallace (Townsend kick)

]	Individual Statistics
Rushing:	Passin
Tennessee: Gayles 17-10	6 Tenne
Maryland: Carter 22-65	Maryla
Tennessee	Team Statistics
15	First Downs

Passing: (Comp/Att/Yds/Int/TDs) Tennessee: Holloway 6-15-54-0-0 Maryland: Avellini 15-22-158-2-0 Statistics Maryland

16

266

108

158

24-15-2

3-3

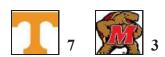
4-63

15	
238	
173	
65	
16-7-0	
4-2	
8-69	

Total Net Yards Net Rushing Net Passing Att-Comp-Int Fumbles-Lost Penalties-Yards

Coaches:

Tennessee: Bill Battle Maryland: Jerry Claiborne MVP: Randy White Attendance: 51,284





Paul Johnson (52) of Tennessee congratulates teammate Larry Seivers (89) for making a great touchdown catch against Maryland.

	December 22,	19	75			
1.0		<u>1</u>	<u>2</u>	<u>3</u>	<u>4</u>	<u>Final</u>
	USC	3	17	0	0	20
LIBERTY BOWL	Texas A&M #2	0	0	0	0	0

MVP: Ricky Bell Attendance: 52,129

USC: Walker 45 FG USC: Tatupu 1 run (Walker kick) USC: Walker 40 FG USC: Bell 76 pass from Evans (Walker kick)

Ir	dividual Statistics				
Rushing:	Passing: (Comp/Att/Yds/Int/TDs)				
USC: Bell 28-82	U	SC: Evans 6-16-174-1			
Texas A&M: Bean 16-80	Tex	as A&M: Jay 6-14-99-0			
USC	Team Statistics Texas A&M				
13	First Downs	15			
315	Total Net Yards	247			
141	Net Rushing 148				
174	Net Passing 99				
13-6-1	Att-Comp-Int	14-6-2			
1-0	Fumbles-Lost 4-2				
9-65	Penalties-Yards	7-49			
Coaches:					
USC: John McKay					
Texas A&M: Emory Bellard					



MVP Ricky Bell cuts through the vaunted Texas A&M defense to lead USC to an upset victory over the Aggies.

TROJANS CRUSH AGGIES, 20-0

MEMPHIS, Tenn. (AP)- Southern California quarterback Vince Evans shredded Texas A&M's head hunting defense with two long bombs, lifting the underdog Trojans to a 20-0 Auto-Zone Liberty Bowl victory Monday night in John McKay's last game as a college coach.

Evans set up Mosi Tatupu's one yard touchdown plunge early in the second quarter with a 65 yard pass play to Randy Simmrin and then hooked up with All-American tailback Ricky Bell on a screen pass covering 76 yards for a touchdown later in the period.

The 52 year old McKay ended his 16 year career at USC with a record of 127-40-8.

USC, which had lost its last four regular season games and was unranked in the final Associated Press regular season poll, ended the season 8-4. The Aggies, knocked out of the Cotton Bowl by losing to Arkansas in their regular-season finale, finished 10-2 after a 10-0 start.

A record AutoZone Liberty Bowl crowd of 52,129 and a national television audience witnessed the game played in chilly mid-30 temperatures.

After Evan's first long pass put the ball at the A&M one yard line, Tatupu dove across to make the score 10-0. Glen Walker, who kicked a 45-yard field goal in the opening period, added a 40 yarder on the Trojan's next possession after Clint Strozier intercepted a pass at the A&M 19.

Evan's screen pass to Bell wound up the scoring with 5:14 still remaining in the second period. Evans had completed only 29 of 99 passes during the regular season for a meager 29 per cent, 521 yards and only two touchdowns.

The Aggies, who led the country in total defense and rushing defense stopped the Trojans in the second half but by then it was far too late.

Texas A&M drove 66 yards to the USC three yard line on its second possession of the game but the march stalled when quarterback Mike Jay fumbled and linebacker Dave Lewis recovered for USC. The Aggies, a seven point favorite, put together another good drive late in the second quarter, moving to the Trojan's 26 before Strozier intercepted another Jay pass at the 13.

The shutout was the first suffered by the Aggies in 32 games.

Evans completed six of 13 passes for 174 yards while Bell, the nation's leading rusher, carried 28 times for 82 yards and was named the game's Most Valuable Player. During the regular season, Bell gained 1,875 yards, six short of Ed Marinaro's all time one season record.

Bell also broke O.J. Simpson's school single season rushing record of 1,880 yards in 1968. The big junior finished the season with 1,957 yards in 12 games.

The halftime bulge could have been even higher, but USC blew an excellent scoring opportunity in the second period when the Aggies' Eddie Harden fumbled a kickoff and the Trojans' Vinny Van Dyke recovered at the 27.

After Bell raced 13 yards to the 14, the Aggies' Lester Hayes intercepted an Evans pass at the four and returned it 29 yards.

There were no serious scoring threats in the second half.

The victory gave USC 15 victories in 21 bowl games, more than any other school and breaking a tie with Georgia Tech. All pre-vious USC triumphs came in the Rose Bowl.

Evans made two key plays in the drive that led to Walker's first field goal, passing 13 yards to Tatupu and scrambling 11 yards for a first down.

With 2:57 left to play, a fight broke out between A&M defen-sive tackle Edgar Fields and USC offensive tackle Melvin Jackson. They wrestled each other to the ground as the USC bench emptied but order was restored after a few anxious moments. Both players were ejected.

Bubba Bean, A&M's all time leading rusher, was virtually the Aggies' entire offense, carrying 16 times for 80 yards.

ALABAMA SHACKLES UCLA, 36-6

MEMPHIS, Tenn. (AP)- Alabama's older Bear Bryant taught UCLA's younger Terry Donahue an embarrassing football lesson Monday night, using Barry Krauss' 44-yard intercep-tion and a 20-yard flea flicker touchdown pass to quarterback Jack O'Rear to swamp the seventh ranked Bruins 36-6 in the AutoZone Liberty Bowl.

Donahue, UCLA's 32-year-old rookie head coach could only watch from the sideline in disbelief as his error-prone team self-destructed via eight glaring first-half mistakes.

The miscues enabled 16th ranked Alabama to explode for 24 points in an 11:07 stretch, the most points ever in any first half in the 18 AutoZone Liberty Bowls.

That was more than enough to help Alabama shed still anoth-er bowl jinx, winning the AutoZone Liberty Bowl for the first time in three tries. The Crimson Tide, which snapped a string of eight straight winless post-season trips by defeating Penn State in the Sugar Bowl a year ago, finished its season with a 9-3 record. The Bruins wound up 9-2-1, blowing a chance to become the second UCLA team ever to win 10 games.

UCLA was making its first post-season appearance outside the Rose Bowl, and the visitors from California seemed frozen by temperatures in the low 30's and a wind-chill factor of 11 degrees.

A record AutoZone Liberty Bowl crowd of 52,736 plus a national television audience saw the Bruins actually outgain Alabama 161 yards to 159 in the first half. But they were never really in the game after Bucky Berrey's 37-yard field goal gave the Crimson Tide a 3-0 lead with 8:47 gone.

UCLA committed three first-half turnovers- two interceptions and a fumble on a kickoff return- two of which led to Alabama touchdowns.

The Bruins also bobbled another kickoff, lost 14 yards on a wild pitchout by quarterback Jeff Dankworth, committed a costly facemask infraction and failed twice on fourth-down tries.

Linebacker Krauss, end Paul Harris and tackles Bob Baumhower and Charles Hannah keyed a vicious defense that blanked the nation's fourth-ranked offense until a 61-yard touchdown run by Theotis Brown with 9 1/2 minutes left.

Alabama won the opening coin toss but the foxy, 63-year-old Bryant elected to take advantage of a wind that gusted to 34 miles an hour. It paid off immediately when UCLA's Frank Corral, the nation's sixth-leading punter, got off a short 26yard kick to the Tide's 35

Twelve plays later, including a 10-yard pass from Jeff Rutledge to Rick Neal and a 12-yard burst by Johnny Davis, Berrey put three points on the board.

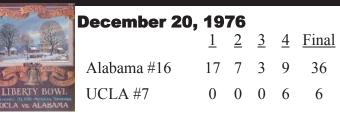
Less than 2 1/2 minutes later Krauss picked off a pass deflected by Hannah and lumbered 44 yards to trigger the touchdown barrage.

On the ensuing kickoff, Donnie Faust separated UCLA's Wally Henry from the ball and Harris recovered at the Bruins' 31. Davis carried four times for 26 yards, smashing across from the one.

Alabama's second-string backfield marched 64 yards in seven plays to make it 24-0 early in the second quarter. The running of Luke Ikner and a facemask penalty got the ball to the 20. O'Rear then pitched out to Tony Nathan, drifted into the left flat, took a short return pass and waltzed into the end zone.

A 25-yard field goal by Berrey in the third quarter boosted Alabama's advantage to 27-0, the most points scored against the Bruins all season. It came two plays after Nathan breezed eleven yards for an apparent touchdown only to have it nullified by a clip, one of the Tide's few mistakes.

During that drive, Bryant dusted off a maneuver from the old single-wing days, a shuffle pass from Rutledge to Nathan for 19 yards. And the Bear showed Donahue an unbalanced line shortly before Berrey set a AutoZone Liberty Bowl record with his third field goal, a 28-yarder.



Scoring Summary:

Alabama: Berrey 37 FG Alabama: Kraus 44 INT return (Berrey kick) Alabama: Davis 2 run (Berrey kick) Alabama: O'Rear 20 pass from Nathan (Berrey kick) Alabama: Berrey 25 FG Alabama: Berrey 28 FG Alabama: 28 FG UCLA: Brown 61 run (kick failed) Alabama: Watson 1 run (pass failed)

Individual Statistics						
Rushing:	Passing	g: (Comp/Att/Yds/Int/TDs)				
Alabama: Nathan 9-67	Alaba	ma: Rutledge 5-7-53-0-0				
UCLA: Brown 16-102	UCLA: Dankworth 10-17-147-3-0					
Alabama	Team Statistics	UCLA				
23	First Downs	17				
372	Total Net Yards	380				
268	Net Rushing	233				
104	Net Passing	147				
11-8-0	Att-Comp-Int	18-10-3				
1-0	Fumbles-Lost	3-1				
4-29	Penalties-Yards	3-52				

Coaches:

Alabama: Paul "Bear" Bryant UCLA: Terry Donahue MVP: Barry Krauss Attendance: 52.736







Alabama caught UCLA off balance with Jack O'Rear (15) pitching the ball to John Cron (40) as UCLA's Manu Tuiasosopo attempts to make the play.

December 19, 1977

	<u> </u>	2	<u>3</u>	<u>4</u>	Final
Nebraska #12	0	7	0	14	21
N. Carolina #14	0	14	3	0	17

Scoring Summary:

MVP: Matt Kupec

Attendance: 49,456

UNC: Williams 12 pass from Kupec (Biddle kick) Nebraska: Donnell 15 run (Todd kick) UNC: Loomis 10 pass from Kupec (Biddle kick) UNC: Biddle 47 FG Nebraska: Craig 10 pass from Garcia (Todd kick) Nebraska: T. Smith 34 pass from Garcia (Todd kick)

I	ndividual Statis	tics				
Rushing:	Passing: (Comp/Att/Yds/Int/TDs)					
Nebraska: Donnell 9-59	-	Nebraska: Sorley 1	11-13-105-0-0			
North Carolina: Pascal 16-7	7 N	orth Carolina: Kup	pec 7-11-75-1-2			
Nebraska	Team Statistics	UNG	2			
21	First Downs	17				
367	Total Net Yards	262				
206	Net Rushing	169				
161	Net Passing	93				
17-14-0	Att-Comp-Int	13-8-	1			
4-2	Fumbles-Lost	3-2				
2-10	Penalties-Yards	5-35				
Coaches:						
Nebraska: Tom Osborne			53			
North Carolina: Bill Dooley						

21

Nebraska head coach Tom Osbourne is carried off the field following Nebraska's dramatic fourth quarter comeback victory over North Carolina, 21-17, in the 19th AutoZone Liberty Bowl

CORNHUSKERS RALLY LATE

MEMPHIS, Tenn. (AP)- Quarterback Randy Garcia came off the bench and threw two fourth quarter touchdown passes, rallying 12th ranked Nebraska to a 21-17 victory over No. 14 North Carolina in the 19th annual AutoZone Liberty Bowl Monday night.

Garcia's second scoring pass covered 33 yards to split end Tim Smith and came with 3:16 left in the game.

Two touchdown passes by North Carolina's Matt Kupec and an AutoZone Liberty Bowl record 47-yard field goal by Tom Biddle had given the Tar Heels a 17-7 lead starting the final period.

But Garcia entered the game and guided the Cornhuskers 74 yards in 11 plays, ending the drive with a 10-yard scoring pass to wingback Curtis Craig.

North Carolina got excellent field position when Bill Mabry recovered a fumbled punt at the Nebraska 26 but three plays later Kupec fumbled while scrambling and Dan Pensick recovered for the Cornhuskers at their 43-yard line.

Six plays later, Garcia hit Smith for the winning touchdown.

With star tailback Amos Lawrence on the bench with a sprained ankle, Kupec guided the Tar Heels to 10 points and a 17-7 lead. His second scoring pass of the game- an 11-yard toss to fullback Bob Loomis- gave Carolina a 14-7 halftime lead.

On the Tar Heels' first possession of the second half, Kupec took his team from its 12 to the Nebraska 30 and Biddle booted a career record field goal.

Garcia, a senior who shared the quarterback duties with Sorley during the Cornhuskers' 8-3 regular season, entered the game on Nebraska's first possession of the final period. He completed a 12-yard pass to Ken Spaeth and used the running of I.M. Hipp and Monte Anthony to move the ball to the Carolina 10.

Garcia then faked inside, completely fooling the Carolina defense, and tossed to Craig, who made a diving catch in the end zone with 10:51 remaining.

Following Pensick's fumble recovery with just over 5 minutes left in the game, Hipp gained 8 yards on two tries, then broke two tackles to get a first down at the Carolina 42. Two carries by Donnell gained nine yards and Garcia then hit Smith in the clear behind the North Carolina defense for the winning touchdown.

#18 MIZZOU HOLDS OFF LSU

MEMPHIS, Tenn. (UPI) Workhorse running back James Wilder ripped the LSU defense for 115 yards and one touchdown Saturday and Missouri withstood a second-half comeback to whip the Bengals 20-15 in the 20th annual AutoZone Liberty Bowl.

Wilder, a 220-pound sophomore, who was named the game's Most Valuable Player, carried the ball 28 times and teamed with quarterback Phil Bradley to dazzle the Bengals with three first-half touchdowns as Missouri raced to a 20-3 half time lead.

LSU, sparked by second team All-American tailback Charles Alexander, who gained 133 yards on 24 carries, rallied after intermission and scored a quick touchdown on Alexander's 1yard run.

Then, the Bengals drove 72 yards in the closing minutes, with quarterback David Woodley scrambling 1 yard for a touchdown with 1:33 left in the game. Woodley's pass for a two point conversion was intercepted by Missouri linebacker Eric Berg.

The Bengals threatened two other times in the last half but Woodley's fumble on the Missouri 27 stopped one drive, and defensive end Kurt Petersen intercepted a pass by reserve quarterback Steve Ensminger on the Missouri 30 with 5:12 left in the game to halt the other threat.

Missouri, 8-4, scored on Earl Gant's 13-yard run in the first quarter and a 16 yard pass from Bradley to star tight end Kellen Winslow and Wilder's 3-yard run in the second quarter.

LSU, also 8-4, got its other points on Mike Conway's 37-yard field goal in the first period.

Missouri, ranked 18th nationally and a 7-point favorite, drove 75 yards in 13 plays after the opening kickoff, with Wilder and Bradley picking up most of the yardage. The Tigers gambled on a fourth-and-one play at the LSU 36 and reserve running back Gerry Ellis picked up the first down with a two-vard run. Gant got the touchdown, sprinting 13 yards around the right side with 8:43 left in the quarter.

LSU answered with its only threat of the first half- a 23-vard run by Alexander to the Missouri 39 highlighting the drive. The Bengals were forced to settle for Conway's field goal, however, his 15th three-pointer in 16 tries this season.

Bill Whitaker returned an LSU punt 17 yards to the LSU 48 to set up the second Missouri touchdown. Five plays after a key roughing-the-passer penalty, Bradley hit Winslow over the middle for 16 yards and a touchdown.

Missouri drove 49 yards in only five plays for its third touchdown, with Gant turning a short pass from Bradley into a 34yard gain for the big play. Wilder raced three yards around right end for the score with 1:21 left in the half.



Scoring Summarv:

Mis

LS

Missouri: Grant 13 run (Brockhaus kick) LSU: Conway 37 FG Missouri: Winslow 16 pass from Bradley (Brockhaus kick) Missouri: Wilder 3 run (kick failed) LSU: Alexander 1 run (kick blocked) LSU: Woodley 1 run (pass failed)

Att-Comp-Int

Fumbles-Lost

Penalties-Yards

Individual Statistics						
Rushing:	Passing: (Comp/Att/Yds/Int/TDs)					
ssouri: Wilder 28-115	Missouri: Bradley 11-21-117-1-1					
U: Alexander 24-133	LSU: Woodley 9-22-123-2-0					
Missouri	Team Statistics	LSU				
18	First Downs	22				
317	Total Net Yards	364				
200	Net Rushing	194				
117	Net Passing	170				

LSU 22 364 194 170 31-14-4 2-1 6-49

Coaches:


Missouri: Warren Powers LSU: Charlie McClendon MVP: James Wilder Attendance: 53,064

21-11-1

0-0

8-75





Eric Wright returns an interception that snuffed a LSU drive.

TY BOWL	December 22			<u>3</u>	<u>4</u>	<u>Final</u>
17	Penn State	0	6	0	3	9
PERFECTE	Tulane #15	0	0	0	6	6


LIBER

Penn State: Menhardt 33 FG Penn State: Menhardt 27 FG Tulane: Murray 26 FG Tulane: Murray 26 FG Penn State: Menhardt 20 FG

Ir	ndividual Statistics				
Rushing:	Passing: (Comp/Att/Yds/Int/TDs)				
Penn State: Suhey 19-112	Penn State: Rocco 5-10-56-2-0				
Tulane: Christian 6-12	Tulane: Hontas 21-39-210-0-0				
Penn State	Team Statistics	Tulane			
17	First Downs	10			
337	Total Net Yards	202			
242	Net Rushing	-8			
95	Net Passing	210			
11-6-2	Att-Comp-Int	39-21-0			
2-2	Fumbles-Lost	1-0			
1-5	Penalties-Yards	5-40			
ies:					

Coaches: Penn State: Joe Paterno Tulane: Larry Smith MVP: Roch Hontas Attendance: 50,021





Penn State used a halfback pass from Joe Coles to wide receiver Tom Donovan to set up the game-winning field goal with only 16-seconds left in the game.

PENN STATE BEATS TULANE ON MENHARDT FIELD GOALS

Memphis, Tenn. (AP)- Penn State's offensive philosophy usually consists of grind-it-out football. But with 58 seconds left Saturday and the ball at midfield in a third and two situation the Nittany Lions dipped into their bag of tricks.

What they pulled out was a pitchout to fourth string tailback Joel Coles, who uncorked a 39-yard; pass to a wide open Tom Donovan to the 11. Three plays later, Herb Menhardt kicked a 20 yard field goal, his third of the game with 16 seconds on the clock; giving Penn State a 9-6 triumph over 15th ranked Tulane in the rain soaked AutoZone Liberty Bowl.

"Coles threw well," said Coach Joe Paterno. "We tried it once early in the game and Coles ran. He had a man open, but the end boxed him in."

"Bob Phillips (quarterback coach) called the play from the press box. He called almost all of the ballgame and did a good job. The only thing I told him after the field goal was, 'Let's go for the win."

Paterno was referring to the second of two 26 yard field goals by Tulane's Ed Murray in the final period, the latter tying the score with 2:40 to play.

"We had such bad field position, especially in the second half," Paterno said explaining why the conservative Nittany Lions threw only 11 passes while running 58 times. "We never had good field position in the second half after missing on fourth and one (at the Tulane 42 early in the third quarter). We had an inexperienced quarterback and we were playing good defense."

Menhardt started battle of field goals by connecting from 33 and 27 yards in the second period. The junior placekicker, who hit on 14 of 20 during the regular season, ran his string to a school record 10 in a row before missing a 50 yard attempt on the final play of the first half.

Menhardt's game winner came after Penn State drove from its 20 yard line to the Tulane 3 in nine plays. After Coles' 39 yard toss to Donovan, Curt Warner and Matt Subey picked up four apiece before Menhardt delivered his deciding kick.

Penn State ended its season with an 8-4 record while Tulane wound up 9-3 winning nine games for only the second time in 31 years.

Penn State survived three turnovers in the first six and a half minutes, including a pair of fumbles by Subey, who rushed for 112 yards on 19 carries. Freshman quarterback Frank Rocco, making his first start, was intercepted twice including a 29 yard return by Nolan Galio to the Nittany Lions 47 with 9:11 remaining.

But Penn State's defense held Tulane's high powered attack to just two first downs and 63 yards in the first half.

The Nittany Lions then withstood a late passing barrage by Roch Hontas, who finished with 21 completions in 39 attempts for 210 yards and was named the game's outstanding player. However, Hontas was sacked five times, four by end Larry Kubin, resulting in a minus 8 yards rushing for the green wave.

Subey fumbled a punt at his own 38 yard line in the soggy rain less than two minutes in the game and lost another fumble at the Tulane 16 less than two and a half minutes later. But Penn State's second all time leading rusher reeled off runs of 30 and 26 yards to set up Menhardt's second period field goals.

Hontas triggered Tulane's comeback from a 6-0 deficit late in the third quarter. He completed seven consecutive passes for 65 yards to set up Murray's field goal and hit on four passes for 65 more yards before the game tying three-pointer.

The Lion's game winning drive included an eight yard run by Warner and a 10 yarder by Booker Moore before Penn State's

HERRMANN GOES CRAZY IN WIN

MEMPHIS, Tenn. (AP)- "I had a good time back there," Mark Herrmann said Saturday.

That was a typical understatement from Purdue's soft-spoken All-American quarterback and major college football's all-time passing king, who wound up his career by completing 22 of 28 for 280 yards and four touchdowns in the Boilermakers' 28-25 victory over Missouri in the 22nd annual AutoZone Liberty Bowl.

Herrmann threw scoring passes of 8 and 27 yards to Bart Burrell, his high school teammate from Carmel, Ind., who broke one AutoZone Liberty Bowl receiving record and tied two others by catching eight of Herrmann's tosses for 113 yards.

Warren Powers, whose Missouri team had not yielded more than 267 passing yards in a game this season, agreed with Young.

"Herrmann played like we thought he was going to play," Powers said. "If you don't put pressure on him, he's going to do what he did. He just does a good job of passing and their line gives him a lot of protection. If you blitz, he'll pick you apart

Herrmann's first touchdown pass to Burrell opened the scoring at 11:29 of the first period and the 27-yarder gave the Boilermakers a 26-12 lead with five minutes left in the third quarter. It also enabled them to withstand a Missouri rally that pro-duced a 45-yard field goal by Ron Verrilli, a safety, and Terry Hill's 1-yard touchdown plunge in the final 10 minutes.

The 6-foot-4 sharpshooter also threw second-period touchdown passes of 43 yards to Steve Bryant and 5 yards to All-American tight-end Dave Young, the nations' leading receiver during the regular season.

But despite his aerial fireworks, which smashed the AutoZone Liberty Bowl mark of 218 yards, Herrmann fell 54 yards shy in his attempt to become major college football's first 10,000 yard passer. Including three bowl games, he wound up with 9,946 yards.

Herrmann, who completed 13 of 17 passes for 180 yards in the first half, paced the Boilermakers to a 14-0 lead early in the sec ond quarter before Missouri got on the board when George Shorthose and Ron Fellows combined on a 92-yard kickoff return.

Missouri's James Wilder scored on a 1-yard run at 8:44 of the second period, but the Tigers trailed 14-12 because Verrilli missed the conversion try after their first touchdown and Phil Bradley's two-point pass attempt after Wilder's touchdown was intercepted.

A record AutoZone Liberty Bowl crowd of 53,667, plus a nation-al television audience, viewed the contest. Both teams had finished their regular-season with 8-3 marks.

After Purdue was stopped at the Missouri 4-yard line on its second possession, Herrmann took the Boilermakers 56 yards in eight plays for their first score.

The second touchdown drive covered 76 yards in five plays, with Herrmann lofting a 43-yard bomb to Bryant, Purdue's fastest footballer since Olympic sprinter Larry Burton.

Missouri then brought its supporters to their feet when Shorthose took the ensuing kickoff on his 8-yard line and handed off to Fellows on a reverse. Fellows sped down the left sideline, cut back inside at the Purdue 25 and completed a return that was 1 yard short of the AutoZone Liberty Bowl record.

Bradley, the all-time Big Eight total offense leader, completed passes of 26 yards to Andy Gibler and 10 to Fellows en-route to Missouri's second touchdown. Bradley finished with 16 completions in 29 attempts for 210 yards.

However, Herrmann gave Purdue some breathing room on his 5 -yard toss to Young with 2:03 left in the second quarter for a 21-12 halftime lead. The drive covered 74 yards in 10 plays with Herrmann completing five of six passes for 58 yards.

Missouri's comeback included Verrilli's field goal, a deliberate safety when Herrmann knelt in the end zone to give the Boilermakers a free kick from the 20, Hill's 1-yard run and Bradley's two-point conversion pass from Tim Hornof.



Scoring Summary:

Coaches:

Purdue: Jim Young

Attendance: 53,667

Missouri: Warren Powers MVP: Mark Herrmann

Rusł

Purdue: Mc

Missouri:

Purd

Purdue: Burrell 8 pass from Herrmann (Anderson kick) Purdue: Bryant 43 pass from Herrmann (Anderson kick) Missouri: Fellows 92 kickoff return (kick failed) Missouri: Wilder 1 run (pass failed) Purdue: Young 5 pass from Herrmann (Anderson kick) Purdue: Burrell 27 pass from Herrmann (Anderson kick) Missouri: Verrilli 45 FG Missouri: Safety, Herrmann sacked Missouri: Hill 1 run (Hornof pass from Bradley)

In	dividual Statistics	8	
ning:	Pass	ing: (Comp/Att/Yds/Int/TDs)	
Call 17-85	Purdue: Hermann 22-28-289-0-4		
Hill 9-54	Mis	souri: Bradley 16-29-210-1-0	
ue	Team Statistics	Missouri	


18	First Downs
413	Total Net Yards
124	Net Rushing
289	Net Passing
28-22-0	Att-Comp-Int
1-1	Fumbles-Lost
5-31	Penalties-Yards



17 313

103 210 29-16-1 2-1

1-5



Mark Herrmann led Purdue to victory with a record setting performance to end his college career - 284 yards and four TD'S.

28

HE SYLRIT	December 30,			<u>3</u>	<u>4</u>	<u>Final</u>	
BOWL	Ohio State #15	10	7	7	7	31	
IOIN	Navy	7	6	7	8	28	


Oh

OSU: Atha 35 FG OSU: Williams 50 pass from Schlichter (Atha kick) Navy: Papajohn 1 pass from Pagnanelli (Fehr kick) Navy: Fehr 23 FG OSU: J. Gayle 1 run (Atha kick) Navy: Fehr 23 FG Navy: Olson 20 block kick return (Fehr kick) OSU: J. Gayle 2 run (Atha kick) Navy: Anderson 9 pass from Pagnanelli (Papajohn pass from Pagnanelli)

	Individual Statistics	
Rushing: o State: Spencer 22 Javy: Myers 30-11		
Ohio State	Team Statistics	Navy
19	First Downs	19
332	Total Net Yards	215
173	Net Rushing	75
159	Net Passing	240
26-11-1	Att-Comp-Int	29-15-1
2-1	Fumbles-Lost	3-2
9-76	Penalties-Yards	2-20
9-76	Penalties-Yards	

Coaches: Ohio State: Earl Bruce Navy: George Welch MVP: Eddie Myers Attendance: 43.216





Navy kicker Steve Fehr tackled by Ohio State's Cedric Anderson as he chases the ball.

BUCKEYES HOLD OFF MIDDIES

Memphis, Tenn. (AP)- Jimmy Gayle, Ohio State's No. 2 tailback, has a bone to pick with the odds makers for the Auto-Zone Liberty Bowl.

The Big Ten football co-champions, favored by 14 points, narrowly staved off a Navy rally to win the postseason classic 31-28 Wednesday night.

"Actually," said Gayle, "we were the underdogs because of everything that was written about the game. That helped Navy."

Gayle's touchdown runs of one and two yards earned him the honor as Ohio State's top offensive player in the game. His last score put the Buckeyes ahead to stay 24-20 late in the third quarter.

The Buckeyes, 9-3, shattered a four-game bowl losing streak without much help from their principal weapon, Art Schlichter.

Starting his 48th straight college game, the Buckeyes' senior quarterback managed only 11 completions in 26 tries for 159 yards, although he did throw touchdown passes of 50 and 9 yards to Gary Williams and Cedric Anderson, respectively.

Schlichter was in tears afterward, saying: "I was a little off tonight. I have played good and we lost. I was poor and now we win.

In fact, Navy sophomore quarterback Marco Pagnanelli outdueled his more heralded opponent. Pagnanelli, despite suffering a head injury, hit 14 of 27 passes for 201 yards and two touchdowns, each for one yard to tight end Greg Papajohn.

The last came with eight seconds left. The same combination clicked for two extra points, but the rally died when Ohio State recovered the on-side kickoff.

George Welsh, Navy's winningest coach ever who is heading for the University of Virginia next week, said: "I'm a little disappointed we couldn't do it. I wanted the upset. I don't think there's such thing as a moral victory."

Tailback Eddie Meyers, the game's Most Valuable Player with 117 yards rushing, conceded Navy's underdog status aroused the Midshipmen.

"I think that we proved to everyone that although you're an underdog on paper, paper does not measure the will, the power, the strength of a man's heart, his ability to come back, his desire to win," Meyers said.

Navy, winding up 7-4-1 after its third bowl appearance in four seasons, was its own worst enemy. Four major Midshipmen errors led to three touchdowns and one field goal for Ohio State, which built 10-0 and 31-20 leads.

The Midshipmen's staying power did not surprise Earle Bruce, Ohio State's coach.

"They came back strong," Bruce said. "That's what you expect of Navy. It's great to get a bowl win, especially when the other team keeps coming at you the way Navy did."

Bob Atha kicked a 35-yard field goal to start Ohio State's scoring.

Linebacker Kenneth Olson ran back a blocked punt 20 yards for Navy's other touchdown, while Steve Fehr added field goals of 41 and 23 yards for the Midshipmen.

BEAR ENDS WITH A WIN

MEMPHIS, Tenn. (UPI)- Paul "Bear" Bryant can look back today on a college coaching career that stretched from a 1945 start at Maryland to a victorious 1982 conclusion with Alabama in the 24th annual AutoZone Liberty Bowl.

In his last game as the Crimson Tide coach, Bryant chalked up a 21-15 victory over Illinois and was carried off the field on the shoulders of his fired-up players.

The win, before a full-house crowd of 54,123, pushed Bryant's coaching record to 323-85-17, the most coaching victories in college football history.

The victory evened Alabama's Liberty Bowl record at 2-2. It was Bryant's 15th post-season victory against 12 losses and two ties, including a 7-0 loss to Penn State in the first Auto-Zone Liberty Bowl in 1959.

"We won in spite of me," Bryant said. "I did not have any time with the players. I made very few decisions tonight."

The 69-year old coaching legend, who swapped his famous houndstooth hat for an Alabama baseball cap before the game started, said he had no regrets about retirement. He announced his plans to hang up his whistle earlier this month, saying his players deserved better coaching.

He told his players that win or lose, the game would be something "they would remember for as long as they live."

Bryant said he staved off thoughts about ending his career until the final quarter of play, when Illinois launched a lastditch effort to snatch victory away from the Tide.

Bryant's team, however, didn't let him down.

"I was going to do all I could for him," said ace defensive back Jeremiah Castille, who was honored as the Player of the Game for his three-interception performance.

"I really didn't realize what was at stake until today," said Walter Lewis, who quarterbacked the Alabama Wishbone to three touchdowns.

"I realized it wouldn't be coach Bryant losing, it would be all of us," said Lewis, who hit seven of 13 passes for 130 yards and threw two interceptions. "Everyone gave a maximum effort to win.'

Fullback Ricky Moore put the Crimson Tide into the lead with a first-quarter touchdown on a 4-yard run.

Illinois came back in the closing minutes of the first half with a 1-yard scoring dive by Joe Curtis. Mike Bass missed the extra point kick and Alabama went into the locker room with a 1-point advantage.

The fighting Illini's Tony Eason, who was only the second quarterback in NCAA history to record back-to-back 3,000yard passing seasons, threw four interceptions in the first half and the Illini lost one fumble.

Eason set a new AutoZone Liberty Bowl record with his 35-55 -4 passing performance, which gave him a 423-yard final tally.

"We were very emotional at first, but it tapered off in the sec-ond half," Lewis said. "Everything came back to us in the third and fourth quarter."

Wide receiver Jesse Bendross bumped Alabama's lead to 14-6 by romping around the left end on a reverse from 8 yards out.

Illinois came back to make it 14-12 in the final period with a 2 -yard touchdown pass from Eason to Oliver Williams. Castille knocked down another Eason-to-Williams aerial to deny the Illini a two-point conversion.

Alabama fullback Craig Turner added a 1-yard touchdown plunge after a 66-yard drive in the fourth quarter to finish the Tide scoring.

Illinois coach Mike White said it was probably fate that saw to it Bryant went out a winner. "In a way, it was fitting for us to lose," said the Illini coach. "I don't think we disappointed the fans, did we?

EPRTY BOWL	December 29,				1	Final
BLUES .	Alabama	—	—	_	_	<u>r mar</u> 21
	Illinois	0	6	0	9	15

Scoring Summary:

Alabama: Moore 4 run (Kim kick) Illinois: Curtis 1 run (kick failed) Alabama: Bendross 8 run (Kim kick) Illinois: Williams 2 pass from Eason (pass failed) Illinois: Bass 23 FG Alabama: Turner 1 run (Kim kick)

Penalties-Yards

I	ndividual Statistics				
Rushing:		: (Comp/Att/Yds/Int/TDs)			
Alabama: Moore 13-65	Alaba	ma: Lewis 7-13-130-2-0			
Illinois: Curtis 7-13	Illinois: Eason 35-55-423-4-1				
Alabama	Team Statistics	Illinois			
19	First Downs	21			
347	Total Net Yards	444			
217	Net Rushing	21			
130	Net Passing	423			
13-7-2	Att-Comp-Int	58-35-7			
4-3	Fumbles-Lost	1-1			

Coaches:

Alabama: Paul "Bear" Bryant Illinois: Mike White MVP: Jeremiah Castille Attendance: 54 123

3-14



7-57



Coach Bryant and game MVP Jeremiah Castille (far right) receive the AutoZone Liberty Bowl trophy. The victory was Bryant's last in his long career as the Crimson Tide head coach

December 29, 1983



Scoring Summary:

Boston C

BC: Brennan 17 pass from Flutie (kick failed) Notre Dame: Pinkett 1 run (Johnston kick) Notre Dame: Miller 13 pass from Kiel (kick blocked) Notre Dame: Pinkett 3 run (kick blocked) BC: Phelan 28 pass from Flutie (pass failed) BC: Gieselman 3 pass from Flutie (pass failed)

Inc	dividual Statistics				
Rushing: Passing: (Comp/Att/Yds/Int/TDs)					
Notre Dame: Pinkett 28-111	Notre Dame: Pinkett 28-111 Notre Dame: Kiel 11-19-15				
Boston College: Stradford 16-5	n College: Flutie 16-37-287-3				
Notre Dame	Team Statistics	Boston College			
19	First Downs	15			
376	Total Net Yards	380			
225	Net Rushing	93			
151	Net Passing	287			
19-11-1	Att-Comp-Int	38-16-2			
3-1	Fumbles-Lost	1-0			
5-47	Penalties-Yards	7-55			

Coaches:

Notre Dame: Gerry Faust Boston College: Jack Bicknell MVP: Doug Flutie Attendance: 47.071





Boston College's failed two-point conversion attempt in the 3rd quarter proved to be the difference in their narrow loss to the Fighting Irish of Notre Dame in the AutoZone Liberty Bowl

NOTRE DAME REDEEMS ITSELF

MEMPHIS, Tenn. (AP)- A 19-18 victory over Boston College in Thursday night's AutoZone Liberty Bowl game was redemption of sorts for Notre Dame. But the fighting Irish say the win is a great way to begin the 1984 season.

"I've said all along that we had a good football team," said Coach Gerry Faust as he was lowered to the frozen turf at AutoZone Liberty Bowl Memorial Stadium following his postgame victory ride on the shoulders of several huge linemen. "Tonight we proved it."

The Fighting Irish had been something of a disappointment to their fans this year, finishing a mediocre 6-5 in the regular season. In fact, Notre Dame officials had attempted to back out of their informal commitment to play in the 25th anniversary of AutoZone Liberty Bowl after a season-ending loss to Air-Force.

"What a way to go out," hollered one young player as he entered the jubilant Notre Dame dressing room after the game. "We showed them we're a good team. Now let's get ready for 1984."

Indeed, 1984 was already on Faust's mind as he stood on a box in a boiler room adjacent to the dressing room to talk with reporters.

"It makes recruiting a little better," Faust said. "We're close a football team. I think we're going to surprise some people in 1984."

"I'm happy we were able to accomplish what I thought all along we could accomplish," added senior quarterback Blair Kiel. "We played well and it was a good way to end it."

Kiel completed 11 of 19 passes for 151 yards and one touchdown Thursday night.

The Irish answered Boston College's game-opening scoring drive with a touchdown on their own first possession, driving 87 yards before sophomore All-American Allen Pinkett was voted Notre Dame's most valuable player.

The Eagles, who were 9-2 in regular season play, were never ahead after their own game-opening scoring drive.

Doug Flutie, the 5-foot-9 176-pound Eagle quarterback, needed only seven plays after the opening kickoff to put six points on the board. He connected on passes of 17 and 29 yards to move the ball to the Irish 13. Three plays later, he found Brian Brennan in the end zone to make it 6-0.

Boston College kicker Brian Waldron slipped on the extrapoint try however, and that was the difference.

Notre Dame went ahead 19-6 in the second period, on a pass from Kiel to flanker Alvin Miller, and Pinkett added his second touchdown of the night on a three-yard run.

Pinkett finished the evening with 111 yards on 28 carries while teammate Chris Smith added 104 yards.

Boston College narrowed the score to 19-12 at the half after Flutie, who completed 16 of 37 passed for 287 yards and the game's most valuable player trophy, hit flanker Gerard Phelan with a 28-yard aerial.

AUBURN DEFENSE THE DIFFERENCE

MEMPHIS, Tenn. (AP)- All-American running back Bo Jackson scored two touchdowns, but it was the Auburn defense that allowed the Tigers to escape from the 26th Annual Auto-Zone Liberty Bowl football game with a 21-15 victory over Arkansas Thursday night.

Auburn picked off four Razorback passes, turning one into a quick touchdown and choking off Arkansas drives to give the Auburn partisans among the 50,180 fans something to cheer about.

Jackson, the speedy junior who it touted as a Heisman trophy candidate next year, scored on a 2-yard run in the first quarter and a 39-yard run in the fourth quarter.

His second touchdown proved to be the margin of victory after Arkansas capitalized on an Auburn mistake to draw within striking distance early in the fourth quarter.

The Razorbacks, 7-4-1, scored first on a 31-yard field goal by Greg Horne on their first possession.

But the Tigers came back with an 11-play, 80-yard drive capped by Jackson's first touchdown to make it 6-3.

Before the first period was over, the Tiger defense scored a touchdown of its own when freshman Kevin Porter intercepted a pass from Razorback quarterback Brad Taylor intended for split end James Shibest and returned it 35 yards.

That gave the Tigers a 14-3 lead after a two-point conversion, and that's the way it remained until early in the final period.

The Razorback defense provided some heroics of their own to keep the game close as the bigger, stronger Tigers threatened repeatedly.

Arkansas closed to within 14-9 with 13:25 left to play when the Razorbacks recovered a fumble by Auburn running back Brent Fullwood in the end zone.

Arkansas failed on a fourth-and-1 from the Auburn 45 and five plays later Jackson broke loose for his second touchdown that made it 21-9.

The Razorbacks didn't give up, however. With approximately three minutes left, Taylor threw a 25-yard touchdown pass to Shibest on fourth down to make it 21-15.

Arkansas had one final chance, taking possession on its own 14 with 39 seconds left, but time expired when Joe Edmonds caught a Taylor pass and was tackled at the Auburn 42.

Jackson, who was voted the most valuable player in the game, said he was surprised by Arkansas' speed.

"Everybody knew coming in the game that Arkansas wasn't that big, but they play a lot like Michigan did," Jackson said. "They are quick and get around the football."

Tiger coach Pat Dye said the game went as he expected.'

"They did exactly what we thought they'd do and they did it well," Dye said.



Scoring Summary:

Arkansas: Horne 31 FG Auburn: Jackson 2 run (kick failed) Auburn: Porter 35 INT return (Washington kick) Arkansas: Foreman 2 run (pass failed) Auburn: Jackson 39 run (Knapp kick) Arkansas: Shibest 25 pass from Taylor (kick blocked)

Individual Statistics

Rushing: Auburn: Jackson 18-90 Arkansas: Foreman 15-62 Passing: (Comp/Att/Yds/Int/TDs) Auburn: Washington 5-12-84-0-0 Arkansas: Taylor 18-34-201-2-1

Arkansas

20

356 130

226


40-19-4 0-0

8-60

Auburn	Team Statistics
13	First Downs
252	Total Net Yards
168	Net Rushing
84	Net Passing
15-5-0	Att-Comp-Int
1-1	Fumbles-Lost
8-56	Penalties-Yards

Coaches: Auburn: Pat Dye Arkansas: Ken Hatfield MVP: Bo Jackson Attendance: 50.180





Bowl MVP and future Heisman Trophy winner Bo Jackson, breaks a 39-yard touchdown run during Auburn's win against Arkansas.


Comp der	December 27,	19	85				
11 - 11 /		<u>1</u>	<u>2</u>	<u>3</u>	<u>4</u>	<u>Final</u>	
5	Baylor	7	3	3	8	21	
The second	LSU #12	7	0	0	0	7	

LSU: Jefferson 79 punt return (Lewis kick) Baylor: Clark 5 pass from Carlson (Lyler kick) Baylor: Syler 23 FG Baylor: Syler 35 FG Baylor: Simpson 15 pass from Carlson (Clark pass from Carlson)

	Individual Statistics	5		
Rushing:	Passing: (Comp/Att/Yds/Int/TDs)			
Baylor: Perry 7-45	Ba	ylor: Carlson 9-12-161-0-2		
LSU: Hilliard 20-66	LSU: Wickersham 11-24-95-1-0			
Baylor	Team Statistics	LSU		
26	First Downs	9		
489	Total Net Yards	192		
215	Net Rushing	91		
274	Net Passing	101		
30-18-0	Att-Comp-Int	27-13		
0-0	Fumbles-Lost	2-1		
6-40	Penalties-Yards	5-41		

Coaches: Baylor: Grant Teaff LSU: Bill Arnsparger MVP: Cody Carlson Attendance: 40,186





Baylor QB Cody Carlson took home MVP honors after passing for 161 yards and 2 TDs in a upset win over LSU.

BEARS ROLL OVER LSU, 21-7

MEMPHIS, Tenn. - Baylor fashioned one of its finest bowl efforts ever in beating LSU 21-7 in the 27th AutoZone Liberty Bowl Football Classic.

The Bears dominated virtually every phase of the game. They gained 489 yards total offense to the Tigers' 192. Baylor led in first downs (26-9), rushing yards (215-91), passing yards (274-101), yards per snap (5.4-3.3) and time of possession (37:14-22:46).

The Baylor defense played so well the second half that LSU gained only 72 yards on 26 plays. In the third quarter the Tigers had 11 total-offense yards on nine plays.

LSU got on the board first with a 79-yard Norman Jefferson punt return with 5:17 remaining in the first quarter and that turned out to be the Tigers only fireworks of the cool, clear evening.

The Bears took the ensuing kickoff and marched 80 yards in seven plays to knot the score at seven. On a third and goal from the five, quarterback Cody Carlson hit a diving Matt Clark in the corner of the end zone. Terry Syler added the extra point.

Syler made it 10-7 with his 23-yard field goal with 5:36 left in the first half and upped the score to 13-7 with a 35-yarder early in the third quarter.

Baylor's final tally came when Carlson connected with John Simpson on a 15-yard scoring strike with 10:42 left to play. The junior quarterback, who was named the game's Most Valuable Player, then hit Clark for a two-point conversion, making the final score, 21-7.

LSU quarterback Jeff Wickersham finished the night with 11 completions in 24 passing attempts for 95 yards. He was intercepted once. The Tigers' Dalton Hilliard had 66 yards on 22 carries. Jefferson's 79-yard punt return for the Tigers' lone score set an AutoZone Liberty Bowl record that still stands.

VOLS AIR OUT MINNESOTA, 21-14

MEMPHIS - Jeff Francis threw three touchdown passes, two to Joey Clinkscales, to send Tennessee to a 21-14 triumph over Minnesota Monday night in the 28th annual AutoZone Liberty Bowl.

Francis, a sophomore, hit Clinkscales on an 18-yarder in the first guarter and on a 16-yarder in the fourth period to break a 14-14 tie and ensure the Volunteer victory. Francis also fired a 23-yard scoring pass to fullback William Howard.

The victory gave Tennessee a 7-5 record for the year and left the Gophers at 6-6.

Minnesota, down at one point 14-0, tied the score in the fourth quarter. The Gophers' only touchdown was by quarterback Rickey Foggie on an 11-yard run in the third period.

The Gophers' only other scores came on field goals of 27 yards in the second period and 25 yards in the fourth period by Chip Lohmiller.

Minnesota, down at the half 14-3, scored on its first possession of the second half when Foggie guided the Gophers 88 yards in 10 plays. Following the touchdown, runner Darrell Thompson ran in for a two-point conversion to make it 14-11.

Foggie also contributed a 27-yard run in the drive and was tackled at the 11. After the tackle, a fight erupted among players and three participants were ejected.

Minnesota tied the game with 13:23 remaining when Lohmiller connected on his second field goal.

But on the next possession, Tennessee roared back on a 5play, 66-yard drive with Francis connecting with Clinkscales for the final 16. Carlos Reveiz connected on his third extra point attempt to make it 21-14 with 11:21 to go.

Francis, who was named the game's most valuable player, completed 22 of 31 passes for 243 yards. Clinkscales wound up with seven catches for 72 yards and Tennessee's other wide receiver, Anthony Miller, finished with six catches for 72 yards.

Francis' three touchdown passes was a Tennessee record for bowl games.

For Minnesota, Foggie completed 10 of 25 passes for 136 yards and Thompson rushed for 136 yards on 25 carries.



Scoring Summary:

Tenn: Clinkscales 18 pass from Francis (Reveiz kick) Tenn: Howard 23 pass from Francis (Reveiz kick) Minn: Lohmiller 27 FG Minn: Foggie 11 run (Thompson run) Minn: Lohmiller 25 FG Tenn: Clinkscales 15 pass from Francis (Reveiz kick)


Individua	al Statistics
Rushing:	Passin
Tennessee: Howard 16-63	Tenne
Minnesota: Thompson 25-136	Minne


Passing: (Comp/Att/Yds/Int/TDs) Tennessee: Francis 22-31-243-0-3 Minnesota: Foggie 10-25-136-0-0

Tennessee	Team Statistics	Minnesota
17	First Downs	20
324	Total Net Yards	386
81	Net Rushing	238
243	Net Passing	136
31-22-0	Att-Comp-Int	25-10-0
4-1	Fumbles-Lost	2-2
5-49	Penalties-Yards	5-30
: Johnny Majors		

Tennessee Minnesota: John Gutekunst MVP: Jeff Francis Attendance: 51,327

Coaches:





MVP Jeff Francis led the Vols past the Golden Gophers by passing for 243 yards and 3 TDs.

LIBERTY BOWL 1987

December 29, 1987

	<u>1</u>	<u>2</u>	<u>3</u>	<u>4</u>	Final
Georgia #15	0	7	0	13	20
Arkansas	3	7	7	0	17

Scoring Summary:

Arkansas: Trainor 43 FG Georgia: Tate 1 run (Kasay kick) Arkansas: Thomas 10 run (Trainor kick) Arkansas: Thomas 1 run (Trainor kick) Georgia 24 FG Georgia: Jackson 5 run (Kasay kick) Georgia: Kasay 39 FG

In	dividual Statistics			
Rushing:	Passing: (Comp/Att/Yds/Int/TDs)			
Arkansas: Thomas 13-79	Arkansas: Thomas 7-17-86-2-0			
Georgia: Jackson 10-72	Georgia: Jackson 15-25-148-2-0			
Georgia	Team Statistics	Arkansas		
20	First Downs	19		
344	Total Net Yards	341		
196	Net Rushing	255		
148	Net Passing	86		
25-15-2	Att-Comp-Int	17-7-2		
0-0	Fumbles-Lost	2-1		
5-50	Penalties-Yards	4-45		

Coaches: Georgia: Vince Dooley Arkansas: Ken Hatfield

MVP: Greg Thomas Attendance: 53,249





The Bulldogs defense had a difficult time slowing down MVP Greg Thomas, who had 165 yards of total offense for the Razorbacks.

LAST-SECOND FIELD GOAL LIFTS GEORGIA TO WIN

MEMPHIS, Tenn. (AP)- It was the moment Georgia placekicker John Kasay had waited for and the freshman refused to pass it by as he drilled a 39-yard field goal as time expired Tuesday night, lifting the No. 15 Bulldogs to a 20-17 AutoZone Liberty Bowl victory over Arkansas.

"You prepare for something like this is in your mind for hours and hours," said Kasay, who had missed from 47 and 48 yards and connected on a 24-yard kick earlier in the game.

Kasay took over the AutoZone Liberty Bowl kicking duties for the Bulldogs after Coach Vince Dooley had suspended junior Steve Crumley for breaking team rules.

Prior to Tuesday night, Kasay had hit one of two 3-point attempts during his brief career. Still, he knew he was on target when it counted

"I knew it was good when I hit it. I could just feel it. It's a feeling a kicker gets when he hits it good," Kasay said.

Dooley said the last-second victory was not only a confidence builder for Kasay, but also for the entire Bulldog team." We've lost a lot of games in the last second recently, so it's good to win one that way," Dooley said. "I'm very proud of John for coming back and kicking the winning field goal after missing earlier. He really came through for us at the end."

The game appeared headed for a 17-17 ending when Arkansas kicker Kendall Trainor missed a 35-yard attempt with 1:42 left in the game.

But Bulldog cornerback Carver Russaw intercepted a pass by the Razorbacks' Greg Thomas at the Arkansas 43 with 56 seconds left to setup the dramatic finish.

Arkansas Coach Ken Hatfield said he hoped his Razorbacks would learn from the loss.

"At times this year we found a way to lose," Hatfield said. "We have to do a better job next year."

"Their (Georgia's) kicker made a great kick. Georgia made the plays when they had to. Give them credit," Hatfield said.

The Bulldog's, 9-3, used three plays and 51 seconds in moving to the Arkansas 22 to put Kasay in position. After an Arkansas timeout, the left-footed Kasay split the uprights to make up for the earlier misses from 49 and 47 yards.

Kasay's winning kick came 1:37 after Arkansas missed an opportunity for its third straight bowl victory over the Bulldogs. Trainor missed the 35-yard field goal attempt after Arkansas, 9 -4, had driven from its 12-yard line to the Georgia 11.

Georgia, trailing 17-7 after three periods, got a 24-yard field goal from Kasay on the first play of the fourth quarter and tied it 17-17 with 10:23 left on a 5-yard run by James Jackson.

Arkansas, which beat Georgia 16-2 in the 1969 Sugar Bowl and 31-10 in the 1976 Cotton Bowl, dominated for three quarters under the direction of Thomas, who scored two touchdowns and was named the game's most valuable player.

Thomas led the Razorbacks 68 yards in the final minutes of the first half to push Arkansas into a 10-7 lead. Thomas scrambled 25 yards to the Georgia 17, and, three plays later, scored from the 10 with 31 seconds left.

INDIANA ROARS

MEMPHIS, Tenn. (AP)- Indiana sounded a warning blast for the future Big Ten foes with its 34-10 whipping of South Carolina in the AutoZone Liberty Bowl.

As expected, the Hoosiers got another exceptional rushing performance from junior tailback Anthony Thompson on Wednesday night.

Thompson ran for 140 yards on 26 carries and scored twice, but if was the passing of quarterback Dave Schnell that felled the Gamecocks.

"Schnell had a good game once he got in the groove and got warmed up," Indiana coach Bill Mallory said.

Schnell, a senior with one year of eligibility remaining, riddled the South Carolina defense for 378 yards and two touchdowns as he completed 16 of 31 passes.

"I never, never thought I was going to have a game like this," Schnell said after being named the game's MVP.

Schnell then began to take charge, hitting Cal Miller with a 10 -yard scoring pass with 5:54 remaining in the first half.

Indiana later added a 28-yard field goal by Pete Stovanovich to lead 17-0 at the half.

South Carolina, which rushed for just 23 yards, had its glimmer of hope early in the third quarter when Mike Tolbert picked up a blocked punt at the Indiana 34 and scored the Gamecock's only touchdown.

But the Hoosiers answered with a 19-yard field goal by Stoyanovich for a 20-7 edge.

Schnell opened the final quarter with a AutoZone Liberty Bowl record 88-yard scoring strike to Rob Turner.

"I thought we would be able to throw the deep ball and do about anything we wanted if the offensive line picked up South Carolina's blitz and they did," Schnell said.

Thompson completed the scoring with an 8-yard touchdown run. The touchdown was Thompson's 26th of the year and tied a Big Ten record set by Ohio State's Pete Johnson in 1975.

"Our kids had their jaws locked and they went after them (South Carolina)," Mallory said. "I think we did a good job of keeping them well contained.'

In addition to their stingy defense, the Hoosiers intercepted Gamecock quarterback Todd Ellis three times and recovered one Gamecock fumble.

'We faltered a few times offensively, but we made a lot of good plays, big plays," Mallory said.

South Carolina coach Joe Morrison said the Hoosiers had too many weapons for his Gamecocks to handle.

"At times we were able to contain Thompson, but Schnell had a great night," Morrison said.

"They really hurt us with the long pass and their gains on first down.



,	<u>1</u>	<u>2</u>	<u>3</u>	<u>4</u>	<u>Final</u>
ndiana	7	10	3	14	34
South Carolina	0	0	10	0	10

Scoring Summary:

Indiana: Thompson 7 run (Stoyanovich kick) Indiana: Miller 10 pass from Schnell (Stoyanovich kick) Indiana: Stoyanovich 28 FG SC: Tolbert 34 block punt return (Mackie kick) Indiana: Stoyanovich 19 FG SC: Mackie 43 FG Indiana: Turner 88 pass from Schnell (Stoyanovich kick) Indiana: Thompson 8 run (Stoyanovich kick)

Individual Statistics

Rushing: Indiana: Thompson 26-140 South Carolina: Green 11-41

Passing: (Comp/Att/Yds/Int/TDs) Indiana: Schnell 16-31-378-1-2 South Carolina: Ellis 15-37-130-3-0

South Carolina

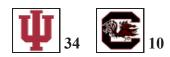
12

Indiana	Team Statistics
23	First Downs
575	Total Net Yards
185	Net Rushing
390	Net Passing
32-17-1	Att-Comp-Int
1-0	Fumbles-Lost
6-40	Penalties-Yards

First Downs otal Net Yards Net Rushing Net Passing Att-Comp-Int umbles-Lost enalties-Yards

153 23 130 37-15-3 1-1 2-15







MVP Dave Schnell passed for 376 yards and 3 TDs, including a 88-TD pass to Rob Turner, as Indiana stifled South Carolina.

December 28, 1989 <u>3</u> 4 Final Ole Miss 14 14 7 7 42 Air Force 29 9 0 6 14


Scoring Summary:

Ole Miss: Hines 23 pass from Darnell (Hogue kick) Air Force: Woods 37 FG Ole Miss: Baldwin 23 run (Hogue kick) Air Force: Dows 2 run (pass failed) Ole Miss: Baldwin 21 run (Hogue kick) Ole Miss: Coleman 58 punt return (Hogue kick) Air Force: Johnson 3 run (run failed) Ole Miss: Coleman 11 run (Hogue kick) Ole Miss: Thigpen 8 pass from Shows (Hogue kick) Air Force: Senn 35 pass from McDowell (pass failed) Air Force: Senn 21 pass from McDowell (Durham run)

I	ndividual Statis	tics	
Rushing:	Passing: (Comp/Att/Yds/Int/TDs)		
Ole Miss: Baldwin 14-177	Ole Miss: Darnell 19-33-261-0-1		
Air Force Dowis 18-92	Air Force: McDowell 7-8-147-0-2		
Ole Miss	Team Statistics	Air Force	
30	First Downs	25	
510	Total Net Yards	492	
225	Net Rushing	259	
285	Net Passing	233	
37-21-0	Att-Comp-Int	24-14-2	
2-2	Fumbles-Lost	3-2	
7-45	Penalties-Yards	2-12	
Coaches:		ANR FORCES	

Ole Miss: Billy Brewer Air Force: Fisher DeBerry **MVP:** Randy Baldwin **Attendance:** 60.128





Ole Miss' Randy Baldwin ran for 177 yards and 2 TDs on his way to being named the AutoZone Liberty Bowl's MVP.

OLE MISS WINS, 42-29

MEMPHIS, Tenn. (AP)- Mississippi gave Air Force a lesson in basic strategy in winning the AutoZone Liberty Bowl- strike quickly through the air, then pound the opponent with the ground troops.

Senior quarterback John Darnell softened up the Falcons with an aerial barrage that produced 261 yards and one Rebel touchdown. Then he handed the ball to fleet-footed Randy Baldwin and Pat Coleman.

"I just followed the linemen who did an excellent job," said Baldwin, who established a Rebel bowl rushing record with 177 yards on 14 carries.

Baldwin, voted most valuable player in the Rebels' 42-29 victory over Air Force Thursday night, scored on runs of 23 and 21 yards.

With Darnell and Baldwin drawing the bulk of Air Force's defensive attention, Coleman delivered the knockout punches- a 58-yard punt return for a touchdown in the second quarter and an 11-yard scoring run on an end-around play.

Darnell, who paced Mississippi to a 28-9 halftime lead, said he knew the Rebels had to put as many points on the scoreboard as possible.

"We knew we had to score a lot of points- 35 or 40. We got off to a good start offensively, but the defense also gave us a couple of big lifts," Darnell said.

Darnell led the Rebels (8-4) on scoring drives of 70 and 67 yards on their first two possessions as Mississippi built a 14-3 lead over the Falcons (8-4-1).

The Rebels sandwiched a 32-yard scoring pass from Darnell to Reid Hines and Baldwin's 23-yard touchdown run around a 37 -yard field goal by Air Force's Joe Woods for a 14-3 lead with 9:18 still left in the first quarter.

Air Force quarterback Dee Dowis then marched the Falcons 66 yards, scoring on a 2-yard run to cut the deficit to 14-9.

But on the Falcons' next possession, Jeff Carter intercepted Dowis at the Air Force 43, setting up Baldwin's 21-yard touchdown run, and Ole Miss was in charge.

Coleman pushed the Rebel lead to 28-9 late in the half when he hauled in an Air Force punt at his own 42, took advantage of some excellent blocks and ran untouched to the Falcon end zone.

Air Force showed some spark at the start of the third quarter when Dowis, the NCAA career leader in career rushing for quarterbacks, bolted 61 yards to set up Greg Johnson's 3-yard scoring run.

Any hopes of an Air Force comeback were ended when Phillip Kent recovered a Chris Howard fumble at the Falcons' 20-yard line. Two plays later, Coleman took a handoff from Baldwin on a reverse and skirted left end for the touchdown that gave Ole Miss a 35-15 advantage with 44 seconds left in the third quarter.

The Rebels added a fourth-quarter touchdown when reserve quarterback Russ Shows hit Ed Thigpen with an 11-yard scoring pass.

Air Force backup quarterback Lance McDowell and Steve Senn hooked up on scoring passes of 35 and 22 yards late in the game to account for the final points.

37

FALCONS UPSET BUCKEYES

Memphis, Tenn. (AP) - Rob Perez scored twice on short runs and Carlton McDonald returned a pass interception 40 yards for a touchdown Thursday night as Air Force upset No. 24 Ohio State 23-11 in the AutoZone Liberty Bowl.

Air Force (7-5), a 17-point underdog, had built a 13-5 lead on a pair 1-yard TD runs by Perez. Then, after Ohio State (7-4-1) got back within two points, McDonald put the game away with his second interception of the game.

Despite having a weight advantage of about 50 pounds a man along the line of scrimmage, Ohio State had trouble throughout trying to run against a quicker Air Force defense.

The Buckeyes finally found the end zone with 13:21 to play on a 29-yard run by Robert Smith. Kent Graham, replacing starter Greg Frey, moved Ohio state 69 yards in four plays for the TD. Graham's 21-yard completion to Brian Stablein produced a first down at the Air Force 36, and Smith carried on the next two plays to pull Ohio State within 13-11.

Ohio State went for a tying 2-point conversion, but Graham overthrew Bobby Olive at the rear of the end zone.

The Falcons responded with a time-consuming drive, but missed out on a possible clinching touchdown when Perez and fullback Rodney Lewis mishandled a handoff and Ohio State's Jim Peel recovered at the Buckeye 12 with 6:59 left to play.

Air Force frustrated the Ohio State passing game, chasing Frey out of the pocket repeatedly and finally forcing a punt. When Jeff Bohlman's kick went only 12 yards, Air Force had the ball at the Ohio state 36 with another opportunity to lock up the game.

This time, Joe Wood kicked a 46-yard field goal for a 16-11 Air Force lead with 2:47 to play. Forced by a Wood's kick to score a touchdown rather than move into position for a field goal, Ohio State came out passing. McDonald was lying in wait on Frey's pass to the sideline and ran untouched to the Ohio State end zone.

Ohio State dominated the opening minutes of play, converting a bad punt snap into a safety and then driving to a field goal for a 5-0 lead.



December 27, 1990 Final 3 4 Air Force 7 10 23 0 6 Ohio State #24 5 0 0 6 11

Scoring Summary:

OSU: Safety, punter tackled in end zone OSU: Williams 28 FG Air Force: Perez 1 run (run failed) Air Force: Perez 1 run (Wood kick) OSU: R. Smith 29 run (pass failed) Air Force: Wood 46 FG Air Force: 40 INT return (Wood kick)

Net Passing

Att-Comp-Int

Fumbles-Lost

Penalties-Yards

	Individual Statistics
Rushing:	
Air Force: Perez 26-9	93
Ohio State: R. Smith 13	3-62
Air Force	Team Statistics
16	First Downs
265	Total Net Yards
254	Net Rushing

Ohio State
14
214
80
134
31-12-3
1-0
6-42

Coaches:


Air Force: Fisher DeBerry Ohio State: John Cooper MVP: Rob Perez Attendance: 39 262


11

3-1-1

3-2

6-60





Ohio State's Robert Smith receives the Outstanding Offensive Player Award after the Buckeyes loss to Air Force.

	December 29,	199	91			
LIBERTY		<u>1</u>	<u>2</u>	<u>3</u>	<u>4</u>	<u>Final</u>
Vernite en en el Li en vertituere November	Air Force	14	7	3	14	38
Line Sof Privat	Mississippi State	0	7	0	8	15


Scoring Summary:

Air Force: Jones 1 run (Wood kick) Air Force: Perez 1 run (Wood kick) Air Force: Yates 35 fumble return (Wood kick) Miss St: Edwards 4 pass from Robinson (Gardner kick) Air Force Wood 20 FG Air Force: Hufford 31 run (Wood kick) Miss St: Davis 7 run (Jordan pass from Robinson) Air Force: Simpson fumble recovery in end zone (Wood kick)

In	dividual Statistics			
Rushing:	Passi	ng: (Comp/Att/Yds/Int/TDs)		
Air Force: Perez 26-114	Air Force: Perez 1-2-10-1-0			
Miss State: Roberts 8-62	Miss State: Robinson 6-12-49-0-1			
Air Force	Team Statistics	Mississippi State		
19	First Downs	18		
328	Total Net Yards	284		
318	Net Rushing	163		
10	Net Passing	121		
2-1-1	Att-Comp-Int	24-13-1		
2-0	Fumbles-Lost	3-2		
4-31	Penalties-Yards	5-35		

Coaches:

Air Force: Fisher DeBerry Mississippi State: Jackie Sherrill MVP: Rob Perez Attendance: 61,497





After earning the MVP in the 1990 Bowl, Air Force QB Rob Perez did it again in 1991, becoming the first and only player to be awarded the prestigious MVP award twice.

AIR FORCE ROUTS MISSISSIPPI ST.

MEMPHIS, Tenn. (AP)- Rob Perez ran for 114 yards and a touchdown and strong safety Shanon Yates returned a Mississippi State fumble 35 yards for a touchdown in Air Force's 38-15 AutoZone Liberty Bowl victory Sunday night.

The Falcons (10-4) built a 14-0 first-quarter lead on 1-yard scoring runs by fullback Jason Jones and Perez, the senior quarterback who was selected the game's MVP.

Air Force, a member of the Western Athletic Conference, pushed the lead to 21-0 on Yate's heads-up play with 6:12 left in the half. Coming up to defend against the option, Yates arrived just as Mississippi State's Karl Williamson bobbled a pitch from quarterback Sleepy Robinson.

Yates grabbed the ball out of the air and raced uncontested to the end zone.

The victory before a record crowd of 61,497 was the second in a row for Air Force, the host team of the game the last three years. The Falcons beat Ohio State 23-11 in last year's game after falling 42-29 to Mississippi in 1989.

The loss by Mississippi State (7-5) of the Southeastern Conference ended first-year coach Jackie Sherrill's rebuilding job on a sour note.

The Bulldogs had only one winning season (6-5 in 1986) in the past decade before this season. The AutoZone Liberty Bowl was the school's first postseason appearance since the defeating Kansas 10-0 in the 1981 Hall of Fame Bowl.

Mississippi State kept the game within reach by driving 76 vards for a touchdown after Yates' fumble return.

The Bulldogs pulled within 21-7 with 35 seconds left in the half when Robinson hit Trenell Edwards with a 4-yard touchdown pass.

The Falcons got only a 20-yard field goal from Joe Wood in the third quarter but still dominated the period, controlling the ball for 13 minutes, 12 seconds.

Wood's field goal capped a 17-play drive that covered 67 yards and consumed 9:03.

The Falcons put the game away on the second play of the fourth quarter when Perez rolled left, drawing the Bulldog defense with him, and then handed off to wide receiver Scott Hufford on a reverse.

Hufford wasn't challenged as he skirted right end on a 31-yard touchdown run.

After Jones' scoring run got Air Force on the board, Wood recovered Tony James' fumble on the kickoff. Six Plays later, Perez sneaked a yard for a 14-0 lead.

The Bulldogs pulled within 31-15 with 7:23 to play on a 7-yard burst up the middle by Michael Davis and Todd Jordan's twopoint pass to Robinson.

The Air Force defense got those points back 78 seconds later when Chris James knocked the ball loose from Jordan and Virgil Simpson recovered in the end zone.

<u>AutoZone Liberty Bow</u>]

Ole Miss Halts Air Force In Thriller

MEMPHIS, Tenn. - It was almost an eerie feeling looking up at the Liberty Bowl Stadium clock when Ole Miss defensive back Tony Collier ended a 41-yard pass interception return in the final minute of the Rebels' 13-0 victory over Air Force in the 1992 AutoZone Liberty Bowl.

Not everyone noticed it. Gunter Brewer, Rebel head coach Billy Brewer's younger son, did, and pointed it out to his father on the sideline. A couple of the Ole Miss players did, and they mentioned it during the timeout that preceded the final play of the game. And then there were those in the stands who just happened to notice the clock while getting ready to leave the stadium.

The time left to play - :38 - is what they saw. Thirty-eight seconds ... 38 ... Chucky's number.

Sure, it was coincidental that teammate Dewayne Dotson bumped into Collier and caused him to go down at precisely that time. But to those that looked up and noticed the time, it was almost like Roy Lee "Chucky" Mullins was making his mark on what would have been the final game of his Rebel career had he survived an injury in the 1989 Vanderbilt game.

"It was like we were drawn back to the AutoZone Liberty Bowl this year," Brewer said, remembering Mullins' visit from the hospital just before the 1989 AutoZone Liberty Bowl game with Air Force. "He's a great memory, an inspiration, and he made his presence known again tonight."

It was enough to give the 20th-ranked Rebels their fifth straight victory. It was enough to give Ole Miss its fourth AutoZone Liberty Bowl victory in as many trips to Memphis. It was enough to allow the Rebels to finish 9-3, their second nine-win season in the last three.

The heroes were plentiful against the pesky and tough-asusual Falcons, who ended their season 7-5. Quarterback Russ Shows passed for 163 yards. Linebacker Cassius Ware was in on 10 tackles, had one tackle for a loss, two sacks and a fumble recovery; Collier and Danny Boyd had interceptions; tackle Artis Ford had 12 stops with three of them behind the line of scrimmage; and Dotson had one tackle for a loss, one sack and broke up a pass.

Those stands, one ending when Boyd sniffed out the halfback option pass to make his interception in the end zone and the other ending with a missed field goal after big plays by Ford and Chad Brown forced the kick, were just two of many the Rebel defense made in limiting the Falcons to just 185 total yards (second best this season only to a 161-yard effort against Arkansas).

Shows, named Ole Miss' Outstanding Offensive Player, directed the attack. He had a strong 24-yard run on the option early, added the two long passes to Small and Kohn, and executed the offense which saw Dou Innocent rush for 65 yards, Corv Philpot (who sat out the first half) add 55 more on the ground and Marvin Courtney rush for 30 and catch four passes for 59 yards.

KICK OFF	December 31,	, 19	92			
2		<u>1</u>	<u>2</u>	<u>3</u>	<u>4</u>	<u>Final</u>
	Ole Miss #20	7	3	0	3	13
AIR FORCE - OLE MISS	Air Force	0	0	0	0	0

Scoring Summary:

А

Ole Miss: Innocent 2 run (Lee kick) Ole Miss: Lee 24 FG Ole Miss: Lee 29 FG

Individual Statistics

Rushing:	
Ole Miss: Innocent 17-	65
Air Force: Pastorello 13	-49

Passing: (Comp/Att/Yds/Int/TDs) Ole Miss: Shows 9-19-163-0-0 Air Force: Baker 5-8-26-0-0

First Downs	14
Total Net Yards	185
Net Rushing	104
Net Passing	81
Att-Comp-Int	17-10-2
Fumbles-Lost	2-1
Penalties-Yards	6-53
	Net Passing Att-Comp-Int Fumbles-Lost

Ole Miss: Billy Brewet Air Force: Fisher DeBerry MVP: Cassius Ware Attendance: 47.602

Coaches:





The Ole Miss defense tossed a shutout thanks in large part to MVP Cassius Ware's record-tying two sacks.

ST. JUDE	December 28,	19	93			
Unenvy	·	<u>1</u>	<u>2</u>	<u>3</u>	<u>4</u>	Final
BOWL	Louisville #25	3	0	0	15	18
Louisville vs. Michigan State	Michigan State	7	0	0	0	7

Scoring Summary:

Mich St: Goulbourne 1 run (Stoyanovich kick) Louisville: Akers 31 FG Louisville: Ferguson 25 pass from Brohm (Akers kick) Louisville: Safety Louisville: Dawkins 11 run (kick failed)

	Individua	I Statistic	s	
Rushing:		Pass	sing: (Comp/Att/Yds/Int/TDs)	
Louisville: Dawkins 14-88		Louisville: Brohm 19-29-197-0-1		
lichigan State: Goulbourne 19-63		Michigan State: Miller 15-28-193-1-0		
Louisville	Team S	tatistics	Michigan State	
20	First I	Downs	18	

20	First Downs	18
369	Total Net Yards	307
172	Net Rushing	114
197	Net Passing	193
31-19-0	Att-Comp-Int	28-15-1
1-0	Fumbles-Lost	0-0
6-45	Penalties-Yards	5-60

Coaches:

Μ

Louisville: Howard Schnellenberger Michigan State: George Perles **MVP:** Jeff Brohm **Attendance:** 34,216





Behind the attack of RB Ralph Dawkins (pictured) and MVP Jeff Brohm's passing, Louisville put away Michigan State late en route to an 18-7 victory over the Spartans

Louisville Knocks Off MSU

MEMPHIS, Tenn. (AP)- Michigan State's key mistake in the AutoZone Liberty Bowl was underestimating Louisville quarterback Jeff Brohm.

The senior, who broke his right index finger in five places on Thanksgiving Day, completed 19 of 29 passing attempts for 197 yards and the go-ahead touchdown Tuesday night in leading the 25th-ranked Cardinals over Michigan State 18-7.

"He surprised me," Michigan State coach George Perles said. "He hurt us as much running as he did passing. We felt with his injury, he might not run as much. It was a credit to him that he did. It shows what kind of courage and toughness he has."

Brohm broke the finger on his passing hand when he was pushed into a cement wall in Louisville's 28-0 regular seasonending victory over Tulsa. Doctors repaired the fingers with a steel plate and pins, and he didn't start throwing again until last week.

"When I first did it, It was obviously scary. (Doctors) just told me it was going to be a matter of time before it healed. They said I'd be throwing with some pain," Brohm said.

"Obviously it hurt. I told myself before we came into the game, win or lose, I was going to make no excuses about it."

Michigan State (6-6) began the game as if the Spartans were going to have an easy time of it, taking the opening kickoff and marching 79 yards in 11 plays, Duane Goulbourne blasting in from the 1 to make it 7-0.

It was Michigan State's final score of the night, although the Spartans led until Louisville's offense took over in the final period.

After the Michigan State touchdown, the Cardinals (9-3) mounted their own scoring drive which ended with David Akers' 31-yard field goal.

In the third quarter, Brohm directed a 14-play drive that failed when Akers missed a 23-yard field goal attempt. But the 6-foot -1 senior completed four of five passes on the next possession, capping a 59-yard drive with a 25-yard TD throw to Reggie Ferguson, putting the Cardinals in front 10-7 with 12:05 to go.

Louisville coach Howard Schnellenberger, who held off naming his starting quarterback until kickoff, appreciated Brohm's performance in 30-degree temperatures with a wind chill hovering around 16.

"Jeff Brohm showed a great deal of courage and maturity by making this gallant effort to rehab and be ready for this game," he said. "The injury happened on the 25th of November, and on the 28th day of December he was playing a major-league football game."

The Cardinals added a safety and another TD in the fourth quarter in posting their first victory over a Big Ten school. Schnellenberger sees the win, after an 0-5-1 mark against the Big Ten, as a big step up for the independent school.

ILLINOIS DEFENSE EARNS SHUT OUT

MEMPHIS, Tenn. (AP) - Forget that talk about Illinois not being excited or ready to play in the AutoZone Liberty Bowl.

The Fighting Illini, fifth in the Big 10 Conference, dismantled East Carolina 30-0 Saturday for only its second bowl victory in nine appearances.

"We haven't had too much luck in bowls," said Illini receiver Jasper Strong, who scored on a 73-yard TD pass. "This sets us up for next season. We have a win going out, and it opens up the season for next year to start off well."

Illinois (7-5) forced five turnovers, held the ball for more than 35 minutes and handed East Carolina (7-5) its first shutout this season in picking up its first bowl victory since the 1990 Citrus Bowl.

"It's a big boost, not only for this year's team, but it helps us for next year," said free safety Antwoine Patton. "To get a shutout helps us a lot."

The Illinois defense ranked ninth overall in the regular season and never let the Pirates set up an offensive rhythm. After Illinois recovered a fumble on East Carolina's second possession, Johnny Johnson hit Ken Dilger with a 17-yard touchdown pass - the first of four - giving the Illini a 7-0 lead it never lost.

"Our offensive line did a great job," Johnson said. "I barely even got dirty. ... I had time to throw all day. We ran our game plan like we knew it like the back of our hand.""

Johnson threw for a career-high four touchdowns. He was 18-of-30 for 250 yards with TD passes of 17, 73, 5 and 9 yards, tying the AutoZone Liberty Bowl record of four touchdown passes set by Purdue's Mark Herrmann in 1980 against Missouri.

Marcus Crandell, the Pirates' sophomore quarterback, had averaged 253 yards per game. But the Illinois coaching staff picked up on his trait of not looking off his receivers, and intercepted four pass.

He finished 20-of-41 for 179 yards.

"Once we started getting a feel for him, we were breaking on him every time he threw it, sometimes even before it was thrown," said Illinois linebacker Kevin Hardy who had an interception.

"It was certainly a big part of the game, and it was unlike East Carolina to have that many turnovers," Tepper said. "... We just had a sharp day."

WIBERTY "	December 3 [°]	1, 1	994	1		
1 Balled					<u>4</u>	<u>Final</u>
ET BA AN ANAL ANAL ANAL ANAL ANAL ANAL ANA	Illinois	14	10	6	0	30
	East Carolina	0	0	0	0	0

Scoring Summary:

Illinois: Dilger 17 pass from Johnson (Richardson kick) Illinois: Strong 73 pass from Johnson (Richardson kick) Illinois: Richardson 21 FG Illinois: Dulick 5 pass from Johnson (Richardson kick) Illinois: Douthard 9 pass from Johnson (kick failed)

-	ndividual Statistics		
Rushing:	Passing: (Comp/Att/Yds/Int/TDs)		
Illinois: Douthard 13-52	Illinois: Johnson 18-30-250-0-4		
ECU: Smith 15-46	ECU: Crandell 20-41-179-		
Illinois	Team Statistics	East Carolina	
18	First Downs	17	
389	Total Net Yards	271	
134	Net Rushing	92	
255	Net Passing	179	
34-20-0	Att-Comp-Int	41-20-4	
0-0	Fumbles-Lost	1-1	
15-164	Penalties-Yards	6-40	

Coaches: Illinois: Lou Tepper East Carolina: Steve Logan MVP: Johnny Johnson Attendance: 33,280





MVP Johnny Johnson tied a Bowl record by tossing 4 TDs, including a 73-yard TD strike to Jasper Strong, in the Illini victory.

December 30, 1995 2

	<u>1</u>	<u>2</u>	<u>3</u>	<u>4</u>	<u>Final</u>
East Carolina	7	9	0	3	19
Stanford	0	7	6	0	13

Scoring Summary:

ECU: Hart 39 INT return (Holcomb kick) ECU: Holcomb 46 FG ECU: Holcomb 26 FG Stanford: Salina 1 run (Abrams kick) ECU: Holcomb 41 FG Stanford: Ellis 2 block punt return (kick failed) ECU: Holcomb 34 FG

Rushing: Passing: (Comp/Att/Yds/Int/TDs)			
ECU: McPhail 27-92	ECU: Crandell 19-46-218-1-0		
Stanford: Bookman 13-52	2 Stanford: Butterfield 15-27-139		
ECU	Team Statistics	Stanford	
18	First Downs	11	
347	Total Net Yards	211	
129	Net Rushing	72	
218	Net Passing	139	
46-19-1	Att-Comp-Int	27-15-2	
0-0	Fumbles-Lost	2-2	
4-25	Penalties-Yards	3-18	

Coaches ECU: Steve Logan Stanford: Tyrone Willingham MVP: Kwame Ellis Attendance: 47.398





ECU strong safety Darren Hart's 39-yard interception return for a touchdown was key in the Pirates victory over Stanford.

ECU SURPRISES STANFORD

MEMPHIS, Tenn. (AP)- East Carolina's defense, long overshadowed by record-setting quarterback Marcus Crandell, took center stage Saturday at the AutoZone Liberty Bowl.

The Pirate defense forced four turnovers and held Stanford to 211 yards total offense as East Carolina won 19-13.

The unit entered the game giving up an average 335 vards, while Stanford (7-4-1) had been rolling up 30 points and 396 yards a game. But the Pirates picked off two Mark Butterfield passes.

"Their defense stymied us just enough," said Stanford coach Tyrone Willingham. "We could not really get our offense on track, and I think that was the difference in the game."

Chad Holcomb kicked a career-high four field goals for East Carolina, which finished the season at 9-4. He also broke the AutoZone Liberty Bowl record of three field goals held by two other kickers.

His second field goal, a 41-yarder, followed a Butterfield fumble that was recovered by Travis Darden. Kwame Ellis blocked a 24-yard kick by Holcomb in the third quarter.

"I haven't been trying to kick it as hard," said Holcomb, who was 10-of-17 on field goals this season. "I've been working on following through straight and making it go straight even if I hit it bad."

His final field goal, a 34-yarder, sealed the Pirate's victory.

East Carolina never trailed in the game but didn't put away Stanford until Crandell directed an 11-play drive that ate up 5:13 of the clock, setting up Holcomb with 1:15 to go.

Damon Dunn gave Stanford one last chance by returning the kickoff to the Cardinal 47. But Brian Manning dropped Mark Butterfield's fourth-and-one pass inside the Pirate 20 with 11 seconds left.

Willingham pointed out that he had predicted the game would be decided by defense even though Butterfield and Crandell each had thrown for more than 2,500 yards this season. A junior, Crandell already is East Carolina's all-time passing and offensive leader.

East Carolina's only touchdown came on Daren Hart's 39-vard interception return in the first quarter. But Logan liked the fact that his defense and special teams outperformed the offense.

Crandell completed 19-of-49 for 218 vards and one interception, as his receivers repeatedly dropped catchable passes. East Carolina converted on only four of 19 third downs compared to 4-of-15 for Stanford but finished with 347 yards total offense.

Stanford's only offensive touchdown came in the second quarter on a one-yard run by Adam Salina. Ellis scored the Cardinal's other TD off a punt blocked by Nicodemus Watts that he ran in from two yards out.

SYRACUSE RUNS OVER HOUSTON

MEMPHIS, Tenn. (AP)- No. 23 Syracuse didn't let disappointment interfere with business Friday.

The Orangemen wanted to spend the holidays somewhere in Florida in a bowl named Orange, Carquest, or Gator. Instead, they found themselves in Elvis Presley's hometown where they ran all over Houston in winning the AutoZone Liberty Bowl, 30-17.

"There were a lot of rumors going around that we weren't happy to go to the AutoZone Liberty Bowl," said Syracuse cornerback Rod Gadson, a Fort Meyers native. "But the people outside didn't really know what was going on. We were very excited."

Syracuse (9-3) finished the regular season sharing the Big East Conference title with Miami and Virginia Tech. A loss to Miami in the final game resulted in Syracuse's only invitation coming from the AutoZone Liberty Bowl, which pays a minimum of \$750,000 to each team.

A quarter of the team voted not to attend.

The attitude couldn't be seen Friday as Syracuse quickly took control with a running attack keyed by senior Malcolm Thomas, who ran for a career-high 201 yards on 24 carries and scored a touchdown.

"Early on, immediately after the Miami game, there was a question as to whether or not Syracuse wanted to be here," coach Paul Pasqualoni said. "I think our kids showed today they wanted to be here very, very badly."

Syracuse won its seventh straight bowl game in the past 10 years by playing keep-away from Houston(7-5). The Orangemen piled up 396 yards rushing and 472 yards total offense.

Pasqualoni said he wanted to throw more, but his running attack worked so well that Donovan McNabb threw only 10 times, completing four for 76 yards.

Thomas easily topped his regular-season best of 168 yards against Minnesota and became the first player to top 200 yards rushing in the AutoZone Liberty Bowl since Colorado's Bobby Anderson ran for 254 against Alabama in 1969.

When Houston did get the ball, the Cougars didn't keep it long. The Orangemen, ranked 10th nationally in defense, allowed Houston 341 yards but held the Cougars well below their 31.3-point scoring average.

"We couldn't get the ball away from them in the second half," Houston coach Kim Helton said. "They held onto the ball, and they made the plays on third down. They had a great outside running game."



Scoring Summary:

Syracuse: McNabb 1 run (Trout kick) UH: Smith 21 pass from Clements (Villarreal kick) Syracuse: Konrad 2 run (Trout kick) Syracuse : Safety UH: Smith 3 run (Villarreal kick) Syracuse: McNabb 2 run (Trout kick) UH: Villarreal 23 FG Syracuse: Thomas 6 run (Trout kick)

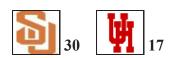
Individua	al Statistics
Rushing:	Passi
Syracuse: Thomas 24-201	Syra
Houston: Smith 19-123	Houst

Passing: (Comp/Att/Yds/Int/TDs) Syracuse: McNabb 4-10-76-0-0 Houston: Clements 14-28-217-1-1

Syracuse	Team Statistics	Houston
25	First Downs	13
472	Total Net Yards	341
396	Net Rushing	124
76	Net Passing	217
10-4-0	Att-Comp-Int	28-14-1
0-0	Fumbles-Lost	0-0
5-41	Penalties-Yards	5-30

Coaches:

Syracuse: Paul Pasqualoni Houston: Kim Helton **MVP:** Malcom Thomas **Attendance:** 49,163





QB Donovan McNabb rushed for two scores while MVP Malcolm Thomas rushed for 201 yards and a score in Syracuse's win.

December 31, 1997 1 2 3 4 Southern Miss #22 7 7 14 13 Pittsburgh 0 7 0 0

Scoring Summary:

USM: Gideon 31 pass from Roberts (Hardaway kick) USM: Gideon 8 pass from Roberts (Hardaway kick) PITT: Hoffart 89 pass from Gonzalez (Ferencik kick) USM: Phenix 16 fumble return (Hardaway kick) USM: Gideon 5 pass from Roberts (Hardaway kick) USM: Thomas 26 INT return (kick failed) USM: Parrish 63 INT return (kick failed)

I	ndividual Statistics			
Rushing: Passing: (Comp/Att/Yds/Int/TDs)				
Southern Miss: Shaw 7-62	Southern Miss: Roberts 18-26-227-1-3			
Pittsburgh: Barlow 9-68	P-68 Pittsburgh: Gonzalez 13-29-172-			
Southern Miss	Team Statistics	Pittsburgh		
15	First Downs	16		
352	Total Net Yards	340		
125	Net Rushing	150		
227	Net Passing	190		
27-18-1	Att-Comp-Int	41-16-2		
0-0	Fumbles-Lost	1-1		
6-40	Penalties-Yards	8-72		

Coaches: Southern Miss: Jeff Bower Pittsburgh: Walt Harris MVP: Sherrod Gideon Attendance: 50,209



Final

41

7



Southern Miss quarterback Lee Roberts threw three touchdowns to MVP Sherrod Gideon.

SOUTHERN MISS WINS BIG

MEMPHIS, Tenn. (AP) - No wonder Southern Mississippi wanted to play in the AutoZone Liberty Bowl the past two seasons. The 22nd-ranked Golden Eagles made themselves at home Wednesday.

Lee Roberts threw three touchdown passes to Sherrod Gideon and the defense scored three more TDs in the second half as Southern Mississippi routed Pittsburgh 41-7 to win in its first bowl since 1990.

The Eagles finished 9-3, their best record since going 10-2 in 1988, and ruined the first bowl game for Pittsburgh (6-6) since 1989. Coach Jeff Bower called it a fitting end for the Eagles' season.

Southern Mississippi was Conference USA's cochampion in 1996, but the Eagles missed the automatic bid by losing to Houston. They made sure that didn't happen again this season by going undefeated in the league.

Thanks to Roberts and Gideon, Southern Miss never trailed as the duo connected on a 31-yard TD toss on the team's sixth play. Roberts also threw TD passes of 8 and 5 yards to Gideon.

Roberts picked the Panthers' defense apart, going 18-of-26 for 227 yards. Gideon finished with a bowl record seven catches for 111 yards.

Pittsburgh, which earned a bid as the Big East Conference's fourth-best team by upsetting Virginia Tech and West Virginia in its final two games, ran out of magic against Southern Miss.

The Eagles' blitzing, aggressive defense kept Pete Gonzalez, who led the Big East in passing with 241 yards per game, from getting into a rhythm. Gonzalez, who threw for 30 touchdowns and 2,657 yards in the regular season, completed only five passes before hitting Jake Hoffart along the left sideline just before halftime.

Pittsburgh still trailed only 14-7 when Southern Mississippi's defense, which ranked 18th in the nation, took over.

Adalius Thomas stripped Billy West of the ball, and Perry Phenix picked it up and returned it 16 yards for a touchdown on Pittsburgh's first possession of the third quarter.

With the Eagles leading 28-7, Thomas intercepted a Gonzalez pass and ran in 26 yards for another touchdown. Terrance Parrish picked off Gonzalez three minutes later and scored from 63 yards out to make it 41 -7.

TULANE ENDS 1998 UNBEATEN

MEMPHIS, Tenn. (AP)- Maybe No. 10 Tulane will get some respect now.

Michael Jordan returned an interception 79 yards for a touchdown and Shaun King threw for two TDs and ran for one as Tulane beat Brigham Young 41-27 Thursday afternoon in the AutoZone Liberty Bowl, clinching the Green Wave's best season ever at 12-0.

Tulane came in as one of only two undefeated teams in Division I-A with Tennessee (12-0). But the Green Wave, with is Conference USA schedule, wasn't part of the Bowl Championship Series.

So the Green Wave had something to prove, and got the chance against Brigham Young (9-5), making its 22nd bowl appearance in 28 years.

King shredded a defense that ranked fifth nationally, going 23 -of-38 for 276 yards and rushing 16 times for 109 yards as Tulane went one better than an 11-1 record in 1931.

It was the Green Wave's first bowl victory since the 1970 AutoZone Liberty Bowl, improving the school's bowl record to 3-6.

New coach Chris Scelfo wound up a winner in his coaching debut in place of Tommy Bowden, who left a month ago for Clemson. Scelfo handled the game with help from five assistants, including offensive coordinator Rich Rodriguez, who now will join Bowden at Clemson.

Before Bowden's arrival in 1997, the Green Wave had won only 11 games in five years and hadn't had a winning record in 16 years. Tulane completed its miraculous turnaround without him.

Tulane's defense never let Brigham Young get on track with an offense hampered by the loss of tailback Ronney Jenkins, expelled last week for an honor code violation.

The Cougars scored on their second possession and had only 168 yards offense through three quarters. They didn't get inside the Tulane 20 again until the fourth quarter, when they scored three times to close the final margin.

Tulane started slowly, and it looked like BYU would take advantage. Kevin Feterik found Brian Horton in the left corner of the end zone for an 11-yard TD on BYU's second possession. But a celebration penalty backed the Cougars' Owen Pochman for a 35-yard extra point attempt that was blocked.

The Cougars had a chance to add to the lead when Jordan put Tulane ahead to stay near the end of first quarter. He stepped in front of Feterik's pass to Mike Rigell at the Tulane 21 and ran up the left sideline, cutting back at the BYU 15 to score untouched on the 79-yard return for a 10-3 lead.

His return was the longest in AutoZone Liberty Bowl history, topping the 70-yarder by Mississippi's Robert Bailey in 1968.

Tulane finally got its offense going in the second quarter as King keyed a six-play drive with a 47-yard pass to Kerwin Cook despite double coverage.

King scored three plays later on a 3-yard draw for a 17-6 lead. He also tossed TD passes of 60 yards to Cook and 13 yards to Jamaican Dartez in the third quarter.

Brad Palazzo added his second field goal of the half, a 23yarder, just before halftime for a 20-6 lead.



Scoring Summary:

BYU: Horton 11 pass from Feterik (kick failed) Tulane: Palazzo 31 FG Tulane: Jordan 79 INT return (Palazzo kick) Tulane: King 3 run (Palazzo kick) Tulane: Palazzo 23 FG Tulane: Cook 60 pass from King (Palazzo kick) Tulane: Dartez 13 pass from King (Palazzo kick) BYU: Cupp 3 run (Pochman kick) Tulane: Converse 5 run (Palazzo kick) BYU: Cupp 18 pass from Feterik (Pochman kick) BYU: Mahe 3 run (Pochman kick)

1	ndividual Statistics	
Rushing:	Passing	g: (Comp/Att/Yds/Int/TDs)
Tulane: King 16-109	Tula	ine: King 23-38-276-0-2
BYU: Mahe 16-70	BYU	J: Feterik 27-44-267-1-2
Tulane	Team Statistics	BYU
28	First Downs	20
528	Total Net Yards	321
252	Net Rushing	54
276	Net Passing	267
38-23-0	Att-Comp-Int	44-27-1
2-0	Fumbles-Lost	3-0
8-59	Penalties-Yards	10-110
Coaches: Tulane: Chris Scelfo BYU: Lavell Edwards MVP: Shaun King Attendance: 52,192	Ţ	41 27



The Tulane Green Wave, led by an MVP performance from Shaun King, defeated BYU to secure a 12-0 season and top-10 national ranking.

46

Koose Brrne Hre Blasser	December 3
	Southern Miss #
	Colorado Stat

ecember 31, 1999 1 2 3 4 Final Southern Miss #16 13 7 3 0 23

Colorado State 3 14 0 0 17

Scoring Summary:

USM: Williams 5 fumble return (Hanna kick) CSU: Hurst 35 FG USM: Frances recovers block punt in end zone (kick failed) CSU: Rice 2 run (Hurst kick) CSU: Woolstenhulme 38 pass from Newton (Hurst kick) USM: Nix 3 run (Hannah kick) USM: Hannah 25 FG

Passing: (Comp/Att/Yds/Int/TDs) Southern Miss: Kelly 13-30-125-1-0 Colorado State: Newton 20-46-228-1-1

Southern Miss	Team Statistics	Colorado State
11	First Downs	15
187	Total Net Yards	268
62	Net Rushing	40
125	Net Passing	228
30-13-1	Att-Comp-Int	46-20-1
2-1	Fumbles-Lost	3-2
11-59	Penalties-Yards	8-71


Coaches:


Southern Miss: Jeff Bower Colorado State: Sonny Lubick **MVP:** Adalius Thomas **Attendance:** 54,866

Rushing:

Southern Miss: Nix 17-55

Colorado State: McDougal 25-59





Led by MVP Adalius Thomas, the Southern Miss defense forced 3 turnovers in the win over Colorado State.

DEFENSE SAVES SOUTHERN MISS

MEMPHIS, Tenn. (AP) - Defense saved the day for Southern Mississippi.

Adalius Thomas had three sacks and the Golden Eagles converted three turnovers into 10 points in a 23-17 victory over Colorado State Friday night, winning the AutoZone Liberty Bowl for the second time in three years.

"I'm officially declaring this the best defense ever in Southern Miss history," coach Jeff Bower said after the unit held Colorado State scoreless in the second half despite spending nearly 19 minutes on the field.

Colorado State (8-4) wound up with 268 yards total offense, its second-lowest total this season. Southern Miss (9-3) managed only 187.

Southern Miss led only 20-17 at halftime and managed only a 25-yard field goal by Brant Hanna midway through the third quarter. The defense made its stand by stopping the Rams when it mattered.

Colorado State had one last chance to win in the final two minutes, with two downs from the Southern Miss 24. Matt Newton threw incomplete on third down and Southern Miss safety Leo Barnes knocked away a fourth-and-3 pass with 1:15 to play.

Southern Miss' special teams blocked a punt and recovered it for a touchdown.

Thomas' first sack caused Newton to fumble for the second time, and Cedric Scott recovered, setting up Hanna's second field goal. Thomas, who finished with eight tackles and one pass broken up, also pressured Newton into another incomplete pass on fourth-and-2 with 5:28 left.

The Rams had come into the game as one of the hottest teams in the country, winning five straight to earn a share of the Mountain West Conference title. But the Golden Eagles shut down Colorado State's Kevin McDougal, who averaged 116 yards a game this season. He got only 59 in the game, just 17 in the second half.

SAPP, HURST LEAD RAMS

MEMPHIS, Tenn. (AP)- Cecil Sapp and the Colorado State Rams played a great game of keep-away Friday.

The sophomore ran for a career-high 160 yards, and C.W. Hurst kicked three field goals as the No. 23 Rams held onto the ball for more than 35 minutes beating Louisville 22-17 in the AutoZone Liberty Bowl.

Louisville (9-3) came in looking for only its second 10-victory season and first since 1990 with an offense that averaged 35.3 points and the nation's fourth-stingiest defense against the run.

But Sapp wore down the 22nd-ranked Cardinals, who had allowed only Florida State's Travis Minor to top 100 yards this season. Sapp said it all went according to plan for the Rams (10-2).

"The offensive coordinator told me he wanted to give me the ball 40 times," said Sapp, who had a bowl-record 36 carries, topping the 35 attempts by Colorado's Bob Anderson in 1969 against Alabama.

"I ran 36 times for 160 yards. I could still go out there and play another football game."

Running the ball was an excellent idea on a day where the temperature dipped into the mid-20s by halftime with the wind chill hovering at 0 due to wind gusting up to 28 mph. Sapp, a Florida native, said his job is to carry the ball and that he ignored the weather.

Louisville end Dewayne White said Sapp took advantage of the Rams' big bodies on the offensive line, popping out whenever he saw light. Teammate Rashad Harris said Colorado State just controlled the game.

"At the end of the game, they just stuffed it down our throats," Harris said.

The weather didn't bother Louisville as much as Colorado State's defense. The Cardinals had scored at least 32 points in every victory this season outgained the Rams 397 yards to 315, but they had only the ball for 25 offensive plays in the first half.

The Rams also shut out Louisville in the third quarter, only the second time that's happened this season.

"They're a physical group and did a good job running it," said Louisville coach John L. Smith, 0-3 in bowl games with the Cardinals.

"When it came time to control the game and be physical, they did that. They got after us on the line of scrimmage and made it the type of game they wanted to play, which was more of a physical game and it worked."



Scoring Summary:

CSU: Hurst 24 FG Louisville: Dorsey 58 pass from Ragone (Smith kick) Louisville: Smith 24 FG CSU: Sapp 2 run (Hurst kick) CSU: Rice 16 run (kick failed) CSU: Hurst 21 FG Louisville: Branch 14 pass from Ragone (Smith kick) CSU: Hurst 32 FG

Individual Statistics

Rushing: Colorado State: Sapp 36-160 Louisville: Stallings 15-63 Passing: (Comp/Att/Yds/Int/TDs) Colorado State: Newton 13-28-158-1-0 Louisville: Ragone 24-37-321-0-2

4

3

7

Final


22

17

Colorado State	Team Statistics	Louisville
22	First Downs	17
315	Total Net Yards	397
157	Net Rushing	76
158	Net Passing	321
28-13-1	Att-Comp-Int	37-24-0
3-1	Fumbles-Lost	3-3
3-39	Penalties-Yards	6-55

Coaches:

Colorado State: Sonny Lubick Louisville: John L. Smith **MVP:** Cecil Sapp **Attendance:** 58,302





MVP Cecil Sapp rushed for 160 yards and a TD on a Bowl record 36 carries in Colorado State's win over Louisville.

A Distances of Parameters	December 31,						
1		<u>1</u>	<u>2</u>	<u>3</u>	<u>4</u>	<u>Final</u>	
	Louisville #23	7	7	7	7	28	
A Carris V. FIV A Press Reserve 101 Attos mension Ex	BYU #19	0	7	3	0	10	

Scoring Summary:

Louisville: Miller 1 run (Smith kick) BYU: Rykert 10 run (Payne kick) Louisville: Mattingly 1 pass from Ragone (Smith kick) BYU: FG Payne 29 Louisville: Branch 34 pass from Ragone (Smith kick) Louisville: Ghent 27 pass from Ragone (Smith kick)

	Passing: (Comp/Att/Yds/Int/TDs) Louisville: Ragone 19-28-228-1-3 BYU: Doman 18-37-192-2-0 S BYU
	BYU: Doman 18-37-192-2-0
eam Statistic	
eam Statistic	s DVI
	5 DIU
First Downs	17
Fotal Net Yards	276
Net Rushing	84
Net Passing	192
Att-Comp-Int	38-18-3
Fumbles-Lost	0-0
Penalties-Yards	4-40
_	
1	Net Rushing Net Passing Att-Comp-Int Fumbles-Lost

Louisville: John L. Smith BYU: Gary Crowton **MVP:** Dave Ragone **Attendance:** 58,968

Coach





MVP Dave Ragone tosses one of his three touchdown passes to guide Louisville to a win over BYU.

NO. 22 CARDINALS UPSET NO. 17 BYU

MEMPHIS, Tenn. (UPI) -- No. 22 Louisville put the finishing touches on the most successful season in school history Monday as Dave Ragone passed for three touchdowns in a 28-10 victory over 19th-ranked Brigham Young in the AutoZone Liberty Bowl.

The Cardinals set a school record with their 11th win, surpassing the 1990 team that went 10-1-1 under Howard Schnellenberger and defeated Alabama in the Fiesta Bowl.

Louisville (11-2) held BYU to its lowest point total of the season. The Cougars struggled without Doak Walker Award winner Luke Staley and dropped to 0-6 in bowl games east of the Mississippi River.

Staley, who rushed for a school-record 1,582 yards and 24 touchdowns despite missing two games, suffered a broken left leg in BYU's win over Mississippi St. on Dec. 1.

The turning point of the game may have come late in the first half, when Crowton's decision to fake a punt at the BYU 40 backfired. The Cougars failed to convert the first down and Louisville took advantage, grabbing a 14-7 lead on Ragone's one-yard toss to Chip Mattingly with 14 seconds left in the second quarter.

"The fake punt probably gave them some momentum going into the half because there was only about two minutes left," Crowton said. "At that time, I felt like they wouldn't be expecting it, but we didn't execute it well. I was hoping to get a big play with that so we would have momentum, but it didn't work."

BYU took the second-half kickoff and held the ball for more than seven minutes before settling for Matt Payne's 29-yard field goal with 7:58 left in the third quarter.

BYU was held to 276 total yards, less than half its season average.

Louisville reached the end zone on its first possession of the second half, taking a 21-10 lead on Ragone's 34-yard pass to Deion Branch with 4:15 left in the period.

BYU again drove into Louisville territory on its next possession, only to have Brian Doman throw an interception.

Ragone, who led Conference USA with more than 3,000 yards and 23 touchdown passes, was 19 of 28 for 228 yards. He put away the contest with a 49-yard TD strike to Ronnie Gant 49 seconds into the final quarter.

Louisville rebounded from last season's 22-17 loss to Colorado State in the AutoZone Liberty Bowl and restored some pride for Conference USA, which had been 0-3 in bowl games this season. East Carolina, Texas Christian and Cincinnati all dropped bowl games.

Doman passed for more than 3,500 yards and 33 touchdowns during the season, but was held to 192 yards against the nation's 10th-best scoring defense. He completed 18 of 37 passes.

TCU DOWNS NO. 21 COLORADO ST.

MEMPHIS, Tennessee -- Texas Christian showed No. 21 Colorado State why it ranks second in the nation in total defense.

Keeping the high-powered Rams out of the end zone, the Horned Frogs posted a 17-3 victory in the AutoZone Liberty Bowl to record the 500th win in school history.

After the teams battled to a scoreless tie for more than 28 minutes, TCU (10-2) took the lead on Sean Stilley's 15-yard touchdown pass to LaTerance Dunbar with 1:21 left before halftime.

The Horned Frogs put away the contest on Ricky Madison's three-yard run with 3:15 left in the fourth quarter. Madison rushed for 111 yards on 19 carries, gaining all but four of his yards in the second half.

TCU, which came in yielding fewer than 63 yards per game on the ground, allowed only seven total yards after halftime as conditions worsened.

The Rams (10-4) got their only points on Jeff Babcock's 46yard field goal 3:38 into the third quarter.

Colorado State's Cecil Sapp tied a school record with his ninth 100-yard game of the season, rushing for 106 on 19 carries, although a large chunk of his total came on two runs of 57 and 29 yards early in the first quarter.

The Rams, who were averaging 31 points per game, finished with just 89 yards on the ground.

Stilley completed 16-of-28 passes for 141 yards for the Horned Frogs, who gained 338 total yards.

December 31, 2002 3 Final 4 TCU 0 7 0 10 17 Colorado St. #23 3 0 3 0 0

Scoring Summary:

TCU: Dunbar 15 pass form Stilley (Browne kick) CSU: Babcock 46 FG TCU: Browne 25 FG TCU: Madison 3 run (Browne kick)

In	dividual Statistics	5		
Rushing:	Passing: (Comp/Att/Yds/Int/TDs)			
TCU: Madison 19-111	TCU: Stilley 16-28-141-1-1			
Colorado State: Sapp 19-10	6 Colorado State: Van Pelt 4-19-24-1-			
TCU	Team Statistics	Colorado State		
19	First Downs	8		
338	Total Net Yards	139		
197	Net Rushing	89		
141	Net Passing	50		
28-16-1	Att-Comp-Int	28-6-3		
2-1	Fumbles-Lost	5-3		
9-70	Penalties-Yards	7-49		

Coaches:

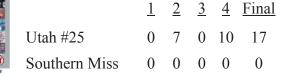
TCU: Gary Patterson Colorado State: Sonny Lubick **MVP:** LaTerance Dunbar **Attendance:** 55,207





MVP LaTerance Dunbar and quarterback Sean Stilley (pictured) teamed up to guide TCU past #23 Colorado State.

December 31, 2003



Scoring Summary:

Utah: Warfield 5 run (Borreson kick) Utah: Borreson 19 FG Utah: Scalley 74 fumble recovery (Borreson kick)

In	dividual Statistics			
Rushing:	Passing: (Comp/Att/Yds/Int/TDs)			
Utah: Warfield 27-91	Utah: Smith 8-19-124-1-0			
Southern Miss: Harris 14-70	Southern Miss: Almond 11-33-122-0-0			
Utah	Team Statistics	Southern Miss		
12	First Downs	11		
228	Total Net Yards	213		
104	Net Rushing	69		
124	Net Passing	144		
19-8-1	Att-Comp-Int	13-39-0		
6-2	Fumbles-Lost	4-4		
12-85	Penalties-Yards	12-92		

Coaches:

Utah: Urban Meyer Southern Miss: Jeff Bower **MVP:** Morgan Scalley **Attendance:** 55,989





QB Alex Smith guides Utah against Southern Miss in the 45th AutoZone Liberty Bowl. The Utes won the game 17-0 and finished the season with a 10-2 record.

SCALLEY SCORES TD, SETS UP ONE

MEMPHIS, Tenn. (AP) -- With a convoy of teammates leading the way, Morgan Scalley hopped into the end zone to seal a milestone victory for Utah and make a case for these being the best Utes ever.

Scalley returned a fumble for a touchdown late in the game and set up the only other TD by causing a turnover, leading No. 25 Utah to a 17-0 victory over Southern Mississippi in the AutoZone Liberty Bowl on Wednesday.

The Mountain West Conference champions finished the season with back-to-back shutouts and tied a school record set in 1994 with 10 victories.

"With all due respect to the '94 football team and Utah, and there have been some great teams at Utah, I think this will go down as the greatest senior class and one of the top football teams ever in the history of this program," first-year coach Urban Meyer said. "You won the championship. You won the championship bowl game. And forever they will be remembered for that."

In a lackluster game dominated by hard-hitting defense and sloppy offense, Scalley provided a little excitement.

The junior safety scooped up a fumble after a completed pass and raced 74 yards for a score behind a wall of blockers with 1:36 left to play.

"The ball just popped into my hands," Scalley said. "I got made fun of earlier in the season because I had a kickoff return I should have scored on, but I gassed out after 80 yards. Luckily, this one wasn't 80 yards so I was able to get it in the end zone."

Southern Miss (9-4) managed to get deep into Utah territory just once in the second half when Anthony Harris broke free for a 41-yard run to the 18 with about eight minutes left and Utah up 7-0.

But the Utes (10-2) stiffened, and on fourth-and-2 from the 10 Revill and Ray Holdcraft combined to sack Micky D'Angelo.

The fourth-down stop seemed to inspire Utah's offense momentarily. Alex Smith hit Paris Warren deep down the middle for 49 yards on the next play.

That led to Bryan Borreson's 19-yard field goal to make it 10-0 with 3:24 left.

Brandon Warfield had 91 yards rushing on 27 carries for Utah and scored the only offensive touchdown in the second quarter.

Warfield bulled into the end zone from 5 yards out, two plays after Scalley forced a fumble by Southern Miss quarterback Dustin Almond deep in Golden Eagles' territory.

The shutout was the first in the AutoZone Liberty Bowl since 1994, when Illinois beat East Carolina 30-0.

"Our defensive staff and our defense played phenomenal. For 10 quarters now, they've played as good a defensive football as I've ever been around," Meyer said.

Southern Miss, the Conference USA champion, had its sixgame winning streak snapped, despite a stellar game by linebacker Rod Davis and the Golden Eagles' swarming defense.

"We just didn't make the plays when we had to," said Davis, who had 11 tackles and a sack. "We just couldn't get that big play to happen for us."

Neither starting quarterback had much time to throw against the constantly blitzing defenses, and when they did they were rarely accurate.

Almond, who made great strides after a poor start to the season, was 11-for-33 for 122 yards. He was relieved by D'Angelo to start the fourth quarter.

D'Angelo was 2-for-6 for 22 yards and sustained a concussion on the fourth-down sack.

Smith wasn't much better. He went 8-for-19 for 124 yards.

CARDINALS LEAVE C-USA IN STYLE

MEMPHIS, Tenn. (AP) -- In the highest scoring AutoZone Liberty Bowl ever, it was a defensive play by Louisville that ended Boise State's 22-game winning streak.

Louisville safety Kerry Rhodes intercepted a pass in the end zone as time expired to preserve Louisville's 44-40 victory over 10th-ranked Boise State on Friday.

Now Louisville (No. 8 ESPN/USA Today; No. 7 AP) will enter the Big East Conference in grand style after handing Boise State its first loss since September 2003 in a game that was the most important in school history for both programs.

Eric Shelton scored on the go-ahead touchdown on a 1-yard run with 6:48 left. Stefan LeFors threw two touchdowns and ran for a third as the Cardinals (11-1), who have never finished ranked higher than 13th, matched a school record for victories in a season.

The Cardinals won their third AutoZone Liberty Bowl in their final appearance as a Conference USA team.

The Broncos (11-1) had one last chance to win after Art Carmody's 19-yard field goal with 1:10 left put Louisville up four.

Quarterback Jared Zabransky drove the Broncos to the Louisville 30 before his final pass into the end zone as time expired was intercepted by Rhodes. He more than atoned for his missed interception opportunity in a 41-38 loss on Oct. 14 to then-No. 3 Miami.

The win was a welcome end to a week in which the Cardinals were forced to deal with the news that Petrino had interviewed with LSU about its open coaching job. They certainly didn't seem distracted against the Broncos.

Everyone expected a high-scoring game in a bowl pairing the nation's top two offenses, and the teams didn't disappoint as they swapped the lead five times. The 84 combined points topped the 80 points by Colorado and Alabama in 1969 and was one of a handful of records set.

Louisville won only for the second time in seven bowls despite a season-high four turnovers. The Cardinals rolled up 564 yards, topping 500 yards for the ninth time this season.

LeFors was 18-of-26 for 193 yards and ran 12 times for 76 yards. The Cardinals rushed for 329 yards against a defense that had been the nation's fourth-best against the run.

This was the biggest game in school history for Boise State, a program that moved up to Division I-A in 1996. The Broncos, who played their first three bowls on their home field known for its blue turf, thought they could keep up with an offense that had trailed only Louisville for most yards and points.

But the Broncos, who lost 12 starters from their 2003 squad, finished with 284 yards offense, well below their 511.6-yard average.

The teams still rewrote the AutoZone Liberty Bowl record book.

They combined for the most points in the first quarter with 24, and their 52 points were the most for the first half.

Boise State kicker Tyler Jones had a record 48-yard field goal on the Broncos' first drive, and Broncos linebacker Andy Avalos had a 92-yard interception return off LeFors in the first quarter that bested the 79-yarder by Michael Jordan of Tulane in 1998.



December 31, 2004 <u>1</u> <u>2</u> <u>3</u> <u>4</u>

	<u>1</u>	<u>2</u>	<u>3</u>	<u>4</u>	<u>Final</u>
Louisville #7	14	7	14	9	44
Boise State #10	10	21	3	6	40

Scoring Summary:

Boise: Jones 48 FG Lou: Barnidge 6 pass from LeFors (Carmody kick) Boise: Avalos 92 INT return (Jones kick) Lou: Douglas 65 run (Carmody kick) Lou: Clark 30 pass from Brohm (Carmody kick) Boise: Lau 0 fum return (Jones kick) Boise: Acree 19 pass from Zabransky (Jones kick) Boise: Zabransky 1 run (Jones kick) Boise: Jones 42 FG Lou: Russell 14 pass from LeFors (Carmody kick) Lou: LeFors 1 run (Carmody kick) Boise: Helmandollar 2 run (pass failed) Lou: Shelton 1 run (pass failed) Lou: Carmody 19 FG

Individual Statistics			
Rushing:	Passing: (Comp/Att/Yds/Int/TDs)		
Louisville: Bush 12-96	Louisville: LeFors 18-26-193-1-2		
Boise State: Marks 15-66	Boise State: Zabransky 14-29-199-1-1		
т.:.ц. т.	St. 1. 1. D St. 1		

Louisville	Team Statistics	Boise State
29	First Downs	15
564	Total Net Yards	284
329	Net Rushing	88
235	Net Passing	196
31-21-2	Att-Comp-Int	31-15-1
2-2	Fumbles-Lost	1-0
5-34	Penalties-Yards	6-55

Coaches:

Louisville: Bobby Petrino Boise State: Dan Hawkins **MVP:** Stefan LeFors **Attendance:** 58,355





Quarterback Jared Zabransky leads undefeated Boise State against Louisville.

December 31, 2005 3 4

Tulsa	0	17	0	14	31
Fresno State	7	7	3	7	24

Final

Scoring Summary:

Fresno State: Pat Hill

MVP: Paul Smith Attendance: 54.894

Fresno St: Mathis 6 run (Zimmerman kick) Tulsa: Uril 22 run (DeVault kick) Tulsa: Terrion 63 run (DeVault kick) Fresno St: Sumlin 25 run (Zimmerman kick) Tulsa: DeVault 41 FG Fresno St: Zimmerman 27 FG Fresno St: Fernandez 21 pass from Pinegar (Zimmerman kick) Tulsa: Davis 54 pass from Smith (DeVault kick) Tulsa: Smith 4 run (DeVault kick)

In	dividual Statistics			
Rushing:	Passing: (Comp/Att/Yds/Int/TDs)			
Tulsa: Tarrion 11-102	Tulsa: Smith 18-27-234-0-1			
Fresno State: Mathis: 31-117	Fresno State: Pinegar 19-30-213-2-1			
Tulsa	Team Statistics	Fresno State		
20	First Downs	22		
430	Total Net Yards	421		
196	Net Rushing	208		
234	Net Passing	213		
27-18-0	Att-Comp-Int	30-19-2		
1-1	Fumbles-Lost	1-0		
2-10	Penalties-Yards	5-35		
Coaches:				
Tulsa: Steve Kragthorpe		200		

Tulsa quarterback Paul Smith received MVP honors after passing for 234 yards and a touchdown against Fresno State.

SMITH'S DASH FOR LATE TD GIVES **TULSA THE 'W'**

MEMPHIS, Tenn. (AP) -- Tulsa made a remarkable comeback this season. Fittingly, the Golden Hurricane used a timely rally to win their biggest game of the year.

Paul Smith ran four yards for the winning touchdown with 2:55 remaining, and Tulsa's defense had two key fourthquarter interceptions in a 31-24 victory over Fresno State on Saturday in the AutoZone Liberty Bowl.

Smith, the game's MVP, finished 18-of-27 passing for 234 yards with a 54-yard touchdown pass to Ashlan Davis. But made his biggest play on the ground, scrambling around three defenders and into the end zone to secure Tulsa's first bowl victory in 14 years.

The Golden Hurricane forced a pair of turnovers from the Bulldogs' Paul Pinegar in clinching their seventh win in eight games to close the season.

First, defensive back Anthony Germany set up Tulsa's decisive drive by picking off Pinegar's pass with just under 7 minutes remaining.

Fresno State then had one final chance to force overtime, and Pinegar drove the Bulldogs into Tulsa territory before his pass toward the sideline was picked off by linebacker Nelson Coleman at the 30.

The Golden Hurricane (9-4) then ran out the clock and celebrated their first bowl victory since they beat San Diego State in the Freedom Bowl in 1991.

The victory capped a tremendous turnaround under Kragthorpe, who before the 2003 season took over a Tulsa program that was coming off 11 straight losing seasons and led it to two bowls in three years.

The Golden Hurricane overcame low expectations this season to claim an unlikely Conference USA championship in their first year in the league, then beat a Fresno State team that gave top-ranked Southern California fits and once was ranked 16th in the nation before the Bulldogs slid into a late-season slump.

Tulsa had to come from behind to beat its former WAC rival, scoring two touchdowns in the fourth quarter. Fresno State took a 24-17 lead on Pinegar's 21-yard touchdown pass to Joe Fernandez on the second play of the quarter.

The Golden Hurricane tied it at 24 two possessions later when Smith found Davis streaking behind the secondary for a 54vard TD pass.

Tarrion Adams led Tulsa with 102 yards rushing, but most of that came on a 63-vard touchdown burst in the second guarter. That scoring run gave Tulsa its first lead at 14-7 and came about four minutes after teammate Uril Parrish tied it by running 22 yards for the Golden Hurricane's first touchdown.

Pinegar finished 19-of-30 passing for 213 yards with one touchdown and two interceptions, while Wendell Mathis had 117 yards rushing and his WAC-best 15th rushing touchdown of the season for Fresno State (8-5), which closed a oncepromising year with four straight losses after beating Boise State on Nov. 10.

The closer-than-expected loss to the top-ranked Trojans came nine days later.

Pinegar also was denied in his attempt to become the first quarterback to go 4-0 as a starter in bowl games.

SPURRIER GETS FIRST BOWL WIN AS SOUTH CAROLINA COACH

MEMPHIS, Tenn. (AP) -- Steve Spurrier's offense was humming along in the first half, but the South Carolina defense was doing nothing to stop Houston.

Defensive end Jordin Lindsey came up with two turnovers for a defense that made the stops that mattered most, and South Carolina beat Houston 44-36 in the AutoZone Liberty Bowl on Friday for its first bowl victory under Spurrier.

Lindsey, who intercepted a pass and recovered a fumble that set up 13 points, said they knew they had to turn up the pressure or endure Spurrier's wrath.

Blake Mitchell tied a bowl record by throwing four touchdown passes, Cory Boyd ran for two more TDs as the Gamecocks (8-5) finished Spurrier's second season with their best record since going 9-3 in 2001.

Kevin Kolb, making his 50th start at quarterback for Houston (10-4) and leading the nation's sixth-best offense, finished 26 -of-39 for 386 yards and three touchdowns.

Houston, which went 0-11 in 2001, came in with a six-game winning streak and looking to cap its Conference USA championship season.

Instead, the Cougars lost their seventh straight bowl game, third under Briles, and have not won a bowl since the 1980 Garden State Bowl.

Houston led 28-27 at the half -- a AutoZone Liberty Bowl record for points in a half -- but South Carolina held the Cougars to 63 yards in the third quarter when the Gamecocks took control. They sacked Kolb three times, forced two turnovers and stopped the Cougars twice on fourth down in the fourth quarter.

The Cougars and Gamecocks combined for 588 yards in the first half, much of it just before halftime. The second quarter took 61 minutes, and a game that was tied at 7 went haywire.

In the final three minutes of the half, four TDs were scored in a span 12 plays -- the last a 77-yard TD catch by Houston's Vincent Marshall with 11 seconds left.

The Cougars didn't score in the second half until Jackie Battle ran in from 3 yards out with 5:42 left. The 2-point conversion cut South Carolina's lead to 44-36.

Houston outgained South Carolina 527-512, but the Cougars managed only 200 in the second half. It was the first time in AutoZone Liberty Bowl history both teams topped 500 yards.

Cougars receiver Vincent Marshall, who set a bowl record with 201 yards receiving, said South Carolina's zone defense took away the middle of the field.

With a pair of coaches known for their offensive ingenuity, this had a little of everything: four TDs in a span of 12 plays, a flea flicker for an interception, a punt on fourth-and-goal, a halfback pass and an option by Houston when backed up against its own goal line.

Each quarterback passed for more than 300 yards -- a first in the 48-year history of this bowl game.

Ryan Succop kicked a 45-yard field goal into winds gusting up to 20 mph on the Gamecocks' opening drive of the second half to put South Carolina ahead to stay at 30-28. Mitchell padded the lead with a pair of 43-yard TD passes to Kenny McKinley, the last with 7:39 to go for a 44-28 lead.

Mitchell, the game's Most Valuable Player, was 19-of-29 for 323 yards.



Scoring Summary:

Houston: Marshall 32 pass from Kolb (Bell kick) USC: Boyd 2 run (Succop kick) USC: Pavlovic 1 pass from Mitchell (Succop kick) Houston: Hafner 4 pass from Kolb (Bell kick) USC: Rice 19 pass from Mitchell (Succop kick) Houston: Battle 42 run (Bell kick) USC: Boyd 9 run (Succop kick) Houston: Marshall 77 pass from Kolb (Bell kick) USC: Succop 45 FG USC: McKinley 43 pass from Mitchell (Succop kick) USC: McKinley 43 pass from Mitchell (Succop kick) Houston: Battle 3 run (Aldridge rush)

Rushing:	Passing: (Comp/Att/Yds/Int/TDs)
South Carolina: Boyd 18-94	South Carolina: Mitchell 19-29-323-1-4
Houston: Battle 11-85	Houston: Kolb 26-39-386-1-3

outh Carolina	Team Statistics	Houston
25	First Downs	27
512	Total Net Yards	527
189	Net Rushing	135
323	Net Passing	392
29-19-1	Att-Comp-Int	40-27-1
1-0	Fumbles-Lost	2-1
9-93	Penalties-Yards	4-40

Coaches: South Carolina: Steve Spurrier

Houston: Art Briles MVP: Blake Mitchell Attendance: 56,103

So





MVP Blake Mitchell tied a Bowl record by tossing four touchdown passes against Houston.

LIBERTY	December 29,	20	07				
		<u>1</u>	<u>2</u>	<u>3</u>	<u>4</u>	<u>Final</u>	
- UG-	Mississippi State	0	3	0	7	10	
	UCF	0	3	0	0	3	


Scoring Summary:

UCF: Torres 45 FG MSU: Carlson 23 FG MSU: Dixon 1 run (Carlson Kick)

Individual Statistics					
Rushing:	Pas	ssing: (Comp/Att/Yds/Int/TDs)			
MSU: Dixon 24-86		MSU: Carroll 8-18-39-1-0			
UCF: Smith 35-119	UCF: Israel 10-24-88-3-0				
MSU	Team Statistics	UCF			
10	First Downs	13			
199	Total Net Yards	219			
160	Net Rushing	131			
39	Net Passing	88			
20-8-1	Att-Comp-Int	24-10-3			
0-0	Fumbles-Lost	0-0			
5-45	Penalties-Yards	3-25			

Coaches: MSU: Sylvester Croom UCF: George O'Leary MVP: Derek Pegues

Attendance: 63.816





Mississippi State running back Anthony Dixon (24) celebrates after scoring the game-winning touchdown against UCF.

PEGUES' TWO INTS GIVE MISSISSIPPI STATE EDGE OVER UCF

MEMPHIS, Tenn. (AP) -- Mississippi State's win in the Auto-Zone Liberty Bowl was the kind of game coach Sylvester Croom's mentor would have loved.

Playing at the site of Paul "Bear" Bryant's final game 25 years ago, the Bulldogs used power running and a dominant defense to beat Central Florida 10-3 on Saturday and earn a milestone win for the once dormant program.

Anthony Dixon powered in from the 1 for the winning touchdown with 1:54 to go and most valuable player Derek Pegues picked off two passes in a game featuring anemic offenses and 17 punts.

The Bulldogs (8-5) kept the Knights (10-4) out of the end zone and Kevin Smith from breaking the single-season rushing record. The junior finished with 119 yards, leaving him 61 shy of Barry Sanders' mark of 2,628 yards set for Oklahoma State in 1988.

It was the lowest scoring AutoZone Liberty Bowl since Penn State beat Tulane 9-6 in 1979, but the pro-Mississippi State record crowd of 63,816 was rewarded for its patience as Dixon and the Bulldogs offense came alive late in the fourth quarter.

Croom, in his fourth season with Mississippi State, and the Bulldogs have played this way all year, resurrecting a program that hadn't won more than three games in six seasons.

As the Bulldogs did in big wins over Auburn, Kentucky and Alabama this season, they concentrated on the running game -- both on offense and defense. Smith found the going difficult in the second half and finished with an average of 3.4 yards per carry after rushing for 188.3 yards per game during the regular season.

Dixon finished with 86 yards and became the seventh Bulldogs runner to go over 1,000 yards (1,066). But like the rest of the Bulldogs, he was ineffective much of the game.

Neither team converted a third down in the first half (0 for 16) as Mississippi State was held to 84 total yards and Central Florida to 79.

UCF quarterback Kyle Israel had 12 yards passing and two interceptions by halftime and Mississippi State's Wes Carroll had 15 yards and an interception. UCF also didn't get much help from kicker Michael Torres, who gave the Knights a 3-0 lead in the second quarter with a 45-yard field goal, but missed from 32 and 37 in the second half.

Mississippi State finished with 199 total yards and Blake McAdams tied the AutoZone Liberty Bowl record with 11 punts. But the Bulldogs came up with just enough big plays after Keith Fitzhugh picked off Îsrael's pass at the Mississippi State 41 with 5:47 left.

Carroll, pulled the series before, returned and responded with two rushes for 17 yards and two completions for 15 yards. All went for first downs and spurred a 10-play, 59-yard drive that consumed 3:53 and finally led to a touchdown.

Pegues, fittingly, made the final key defensive play, knocking down a fourth-down pass on UCF's final drive. The Bulldogs held the Knights to 219 yards and forced four turnovers.

The junior safety gave Mississippi State two excellent opportunities with interceptions in the first 30 minutes, returning the ball to Central Florida's 6 and 38. The safety's first pick set up a 22-yard field goal by Adam Carlson in the second quarter.

As for Croom, the season began with talk about the SEC's first black head football coach needing a winning season to save his job. It ended with the Bulldogs' first bowl victory since the 2000 Independence Bowl and no more questions about job security.

KENTUCKY EARNS PROGRAM-BEST THIRD STRAIGHT BOWL WIN

MEMPHIS, Tenn. (AP)-- Ventrell Jenkins barreled his 285pound frame 56 yards with the ball in his arm, but it would take some improvisation to reach the end zone and help Kentucky achieve history.

Who can blame them? This wasn't your garden-variety, goahead fumble return by a lineman.

No, this one gave Kentucky a 25-19 win over East Carolina in the AutoZone Liberty Bowl on Friday, and gave the Wildcats a third straight postseason victory -- a distinction not even Bear Bryant's teams were able to achieve decades earlier.

Jenkins was an unpredictable MVP after two straight Music City Bowl wins in which Kentucky's former record-setting quarterback Andre Woodson led the way.

Kentucky (7-6) never led in this one until the fourth quarter, when fellow lineman Myron Pryor, who had his own 72-yard fumble return TD earlier this year, forced a fumble with about 3 minutes left. In the scramble for the loose ball, Jenkins came up with it and rumbled down the right sideline untouched.

Lones Seiber's extra point attempt was blocked -- the third blocked extra point of the game and second off Seiber's foot.

That gave East Carolina (9-5) plenty of time to drive for the win, but the ensuing kickoff was downed at the 1. The Pirates wound up punting four plays later, and Kentucky picked up a first down before running out the clock.

Coming off its first Conference USA championship, East Carolina jumped to a 16-3 halftime lead before failing in its attempt to win a third game this season against a team from a BCS conference. It had already defeated West Virginia and ACC champion Virginia Tech.

Moments before Jenkins' heroics, it appeared Kentucky might get the go-ahead score with another fumble return -albeit not nearly as long -- by linebacker Micah Johnson. However, instant replay determined East Carolina quarterback Patrick Pinkney was sacked on the play by Memphis native Jeremy Jarmon, so the Pirates retained possession.

Even before that, the Wildcats' defense missed another chance at a game-breaking play in the fourth quarter when Sam Maxwell's interception deep in East Carolina territory was negated by a holding penalty on teammate Winston Guy.

Although Kentucky's defensive stars were outplayed in the first half, they saved their best for when it counted.

Bryant, who took his Alabama teams to four AutoZone Liberty Bowls -- including the inaugural game 50 years ago and the final game of his career in 1982 -- was the only other Wildcats coach to lead the program to three straight bowl games. Unlike Brooks, Bryant only won two of them.

Kentucky saved virtually all its magic for the second half, in every aspect of the game, and it started when David Jones took the opening kickoff for a AutoZone Liberty Bowl-record 99-yard TD.

Minutes later, quarterback Mike Hartline, starting for injured freshman Randall Cobb, gave Kentucky its lone offensive TD when he hit Kyrus Lanxter on a crossing pattern for a 19-yard touchdown that tied the game 16-all midway through the third quarter.

Trevard Lindley, elected the Wildcats' team MVP, hyperextended his elbow while deflecting a pass in the end zone. The cornerback, who is considering leaving college a year early for the NFL, said afterward that he hadn't yet made a decision but doubted the injury would affect it.



Scoring Summary:

ECU: Hartman 22 FG ECU: Simmons 28 run (Hartman Kick) UK: Seiber 21 FG ECU: Freeney 80 pass from Pinkney (PAT blocked) UK: Jones 99 KO return (PAT blocked) UK: Lanxter 19 pass from Hartline (Seiber Kick) ECU: Hartman 43 FG UK: Seiber 34 FG UK: Jenkins 56 fumble return (PAT blocked)

]	Individual Statisti	cs
Rushing:	Pa	ssing: (Comp/Att/Yds/Int/TDs)
Kentucky: Dixon 28-89	Ke	entucky: Hartline 19-31-204-1-1
ECU: Simmons 10-44]	ECU: Pinkney 18-36-296-0-1
Kentucky	Team Statistics	ECU
16	First Downs	17
310	Total Net Yards	397
106	Net Rushing	101
204	Net Passing	296
31-19-1	Att-Comp-Int	36-18-0
0-0	Fumbles-Lost	1-1
4-35	Penalties-Yards	4-17
Coaches:	5 205 21	

Kentucky: Rich Brooks ECU: Skip Holtz MVP: Ventrell Jenkins Attendance: 56.125





MVP Ventrell Jenkins of Kentucky returns an ECU fumble 56yards for the game winning TD in the final minutes of the 50th AutoZone Liberty Bowl.

LIBERTY	January 2, 2	201	0				
	2 .	<u>1</u>	<u>2</u>	<u>3</u>	<u>4</u>	<u>OT</u>	<u>Final</u>
The ATTENNE LINEER AND	Arkansas	0	0	17	0	3	20
	East Carolina	0	10	7	0	0	17
		-	-		-	_	

Scoring Summary:

ECU: Skip Holtz

MVP: Ryan Mallett Attendance: 62.742

ECU: Lindsay 3 yd run (Hartman kick) ECU: Hartman 33 yd FG ARK: Tejada 25 yd FG ARK: Thomas 37 vd INT return (Tejada kick) ECU: Harris 13 vd pass from Pinkney (Hartman kick) ARK: Wright 41 yd pass from Mallett (Tejada kick) OT ARK: Tejada 37 vd FG

Individual Statistics					
Rushing:	Passing: (Comp/Att/Yds/Int/TDs)				
Arkansas: Green 11-54		Arkansas: Mallett 15-36-202-1-0			
ECU: Lindsay 33-151	ECU: Pinkney 17-33-209-1-2				
Arkansas	Team Statistic	es ECU			
10	First Downs	24			
283	Total Net Yards	393			
81	Net Rushing	184			
202	Net Passing	209			
36-15-0	Att-Comp-Int	33-17-2			
3-1	Fumbles-Lost	2-1			
4-25	Penalties-Yards	4-10			
Coaches: Arkansas: Bobby Petrino	The second				

20

SEC ARKANSAS

Arkansas QB Ryan Mallett earned MVP honors after tossing two second half touchdown passes to lead the Razorbacks to a 20-17 overtime win against East Carolina.

TEJADA'S BOOT LIFTS ARKANSAS TO VICTORY IN OVERTIME

MEMPHIS, Tenn. (AP) -- Alex Tejada kicked the ball through the uprights, turned around and ran toward the opposite end of the field. His Arkansas teammates chased him all the way to the end zone amid a wild scene of celebration and relief.

Tejada's 37-yard field goal in overtime gave Arkansas a 20-17 win in the AutoZone Liberty Bowl on Saturday night after East Carolina's Ben Hartman missed two field goal attempts late in regulation and another in the extra session. Tejada, who missed an overtime kick in a loss to LSU to end the regular season, redeemed himself by helping the Razorbacks overcome the upset-minded Pirates.

Tejada missed a crucial kick in a loss to Florida in October, and his miss against LSU prevented the Razorbacks from forcing a second overtime.

Tejada missed from 43 yards in the fourth quarter Saturday, but his struggles were nothing compared with Hartman's. The East Carolina senior missed four attempts in all, each at the same end of the field. He was short from 45 yards in the first quarter, then hit the left upright from 39 yards with 1:03 remaining in regulation with the score tied.

He missed from 39 yards again on the final play of the fourth quarter, then missed from 35 in overtime.

Arkansas (8-5) had won only two of its previous 14 bowls, and the Razorbacks insisted they were unusually focused on this one. It didn't show. Arkansas' vaunted offense had the ball for only 22:05. Mallett was named most valuable player, but he only went 15 of 36 for 202 yards and a touchdown.

The AutoZone Liberty Bowl is right across the Mississippi River from Arkansas, but the Razorbacks were playing in the game for the first time since 1987. Except for a small section of purple in one corner, the crowd was a sea of Arkansas red.

Those fans watched their team go 0 of 13 on third down. The low point came toward the end of regulation: After Hartman's miss with just over a minute remaining, the Razorbacks went three-and-out in only 29 seconds, allowing the Pirates (9-5) to set up Hartman again.

This potential game-winner went wide right.

Hartman's field goal and two extra points in the game were enough to break the school's career scoring record, but that was small consolation.

Dominique Lindsay rushed for 151 yards on 33 carries for East Carolina. His 3-yard touchdown run opened the scoring in the second quarter, ending a 99-yard drive by the Pirates. It was 10-0 at halftime, the first time the Razorbacks had been shut out in the first half since September against Alabama.

The Razorbacks tied it in the third quarter with a defensive touchdown when Tramain Thomas intercepted a pass and ran 37 yards to the end zone.

East Carolina took the lead again on Patrick Pinkney's 13-yard touchdown pass to Dwayne Harris with 5:52 left in the third. Arkansas answered 36 seconds later when Mallett threw a 41yard scoring pass to Jarius Wright to make it 17-all.

Still, it was a struggle for the Razorbacks, who became only the second major college team this season to win without converting a third down. Colorado State went o for 8 while beating Weber State in September, according to STATS LLC.

The last time Arkansas played in the AutoZone Liberty Bowl, the Razorbacks lost to Georgia 20-17 on a last-second field goal by John Kasay. That kick was from 39 yards, the same distance as Hartman's fourth-quarter misses.

UCF CAPS BEST SEASON IN SCHOOL HISTORY WITH BOWL WIN

MEMPHIS, Tenn. (AP) -- Latavius Murray scored on a 10vard touchdown run with 9:01 left, and UCF held on to beat Georgia 10-6 Friday in the AutoZone Liberty Bowl and cap the best season in school history with the program's first postseason victory.

The Knights (11-3) had never won more than 10 games in a season and had lost their first three bowl games, including their last visit here in 2007. The Conference USA champs made this win even sweeter by knocking off a Southeastern Conference team in the process, just their second win over that league. The Knights had been 1-13 with the lone win over Alabama in 2000.

Georgia (6-7) snapped a four-game bowl winning streak with its first loss since the 2006 Sugar Bowl. Worse for the Bulldogs is notching their first losing season since going 5-6 in 1996. Georgia coach Mark Richt didn't accept the runner-up trophy, instead telling an official to get it to him later.

The Bulldogs had the ball longer and last, converting two fourth downs before Kemal Ishmael knocked down Aaron Murray's final long throw into the end zone as time expired.

Murray's first deep throw into the end zone landed incomplete and the clock appeared to run out. But replay officials reviewed the play and ruled the clock should have stopped with 2 seconds left.

Players from both teams went back to their sideline.

The Bulldogs had one more shot to pull out the win. Murray rolled to his left and heaved the ball into the end zone, but Ishmael knocked it to the ground with one hand to start the Knights' celebration ..

Latavius Murray finished with 104 yards on 18 carries, but it was the Knights' defense that pulled out this victory.

UCF came in with C-USA's stingiest defense and 18th best in the nation. The Knights held Georgia to 280 yards total offense, well below the Bulldogs' average of 393.8. Senior captain and two-time C-USA defensive player of the year Bruce Miller had 1 1/2 sacks in the fourth quarter, including one on the final drive.

They picked off Murray twice and sacked him a total of three times.

UCF had its struggles moving the ball. The Knights finished with 241 yards on offense and Georgia picked off freshman Jeff Godfrey twice, including once in the end zone.

They moved the ball when it mattered most, and Murray capped the 65-yard drive with the winning TD.

Areadown LIBERTYY BOWL	December 31, 2010					
Synd Autolone Liberty Bows		<u>1</u>	<u>2</u>	<u>3</u>	<u>4</u>	<u>Final</u>
G·	Georgia	3	0	3	0	6
FedEx	UCF	0	3	0	7	10

Scoring Summarv:

UGA: Walsh 20yd FG UCF: Cattoi 22yd FG UGA: Walsh 41 yd FG UCF: Murray 10yd run (Cattoi kick)

Rushing:	Passing: (Comp/Att/Yds/Int/TDs)				
UGA: Ealey 16-60		A: Murray 21-38-198-2-0			
UCF: Murray 18-104	UC	F: Godfrey 16-29-117-0-2			
UGA	Team Statistics	UCF			
19	First Downs	16			
280	Total Net Yards	241			
82	Net Rushing	124			
198	Net Passing	117			
38-21-2	Att-Comp-Int	30-16-2			
0-0	Fumbles-Lost	0-0			
5-35	Penalties-Yards	3-30			
Coaches:					
UGA: Mark Richt		-			
UCF: George O'Leary					

MVP: Latavius Murray Attendance: 51,231







MVP Latavius Murray reaches the end zone in the fourth quarter to secure the victory for UCF.

58

LILERTY	December 3	81, 3	201	1		
REEM		<u>1</u>	<u>2</u>	<u>3</u>	<u>4</u>	<u>Final</u>
Sand AutoLone Liberty Bowl	Cincinnati	0	14	0	17	31
Fedix 🔝 🛲 🔗	Vanderbilt	7	0	7	10	24

Scoring Summary:

VAN: Stacy 7 Yd Run (Fowler Kick); CIN: Winn 69 Yd Run (Miliano Kick); CIN: McClung 8 Yd Pass From Collaros (Miliano Kick); VAN: Seymour 5 Yd Run (Fowler Kick); CIN: Miliano 44 Yd FG; VAN: Boyd 68 Yd Pass From Smith (Fowler Kick); CIN: Abernathy 90 Yd Kickoff Return (Miliano Kick); CIN: Pead 12 Yd Run (Miliano Kick); VAN: Fowler 35 Yd FG

	Individual Statisti	cs			
Rushing:	Passing: (Comp/Att/Yds/Int/TDs)				
CIN: Pead 28-149		CIN: Collaros 12-29-80-2-1			
VAN: Stacy 18-57	VAN: Smith 8-19-142-1-1				
CIN	Team Statistics	VAN			
20	First Downs	14			
301	Total Net Yards	295			
221	Net Rushing	127			
80	Net Passing	168			
29-12-2	Att-Comp-Int	34-12-2			
0-0	Fumbles-Lost	1-1			
5-55	Penalties-Yards	6-39			

Coaches: CIN: Butch Jones VAN: James Franklin MVP: Isaiah Pead Attendance: 57,103





MVP Isaiah Pead rushed for 149 yds on 28 carries and wrapped up the 2011 AutoZone Liberty Bowl for Cincinnati with at 12-yd TD run late in the 4th quarter.

KICKOFF RETURN TD SPARKS CINCINNATI PAST VANDERBILT

MEMPHIS, Tenn. (AP) -- Cincinnati coach Butch Jones rang the bell on the AutoZone Liberty Bowl trophy, eager to get the Bearcats' party started.

And he knew just the place to celebrate in Memphis.

"We officially get to ring in the New Year on Beale Street," Jones yelled.

Isaiah Pead ran for 149 yards and a touchdown, and Ralph David Abernathy IV's 90-yd kickoff return early in the fourth quarter put Cincinnati ahead to stay as the Bearcats edged Vanderbilt 31-24.

The Bearcats (10-3) capped the season with their third straight victory by snapping a two-game skid in bowl games. It was their first bowl win since downing Southern Miss in the 2007 Papa-Johns.com Bowl. They also notched their fourth 10-win season in the past five years, bouncing back from 4-8 in 2010 during Jones' first season.

But the co-Big East Conference champs had to work to put away Vanderbilt (6-7), a team that tied for fourth in the SEC's East Division, despite forcing three turnovers and coming up with two sacks. The Commodores led 21-17 when Abernathy became the first Cincinnati player to return a kickoff for a TD in the program's 13 bowl appearances.

Abernathy is the grandson of the civil rights leader who was in Memphis with Martin Luther King when he was assassinated in 1968 at the Lorraine Motel, a few miles away from the Liberty Bowl Memorial Stadium.

Vanderbilt cornerback Casey Hayward called the return a dagger, and Jones called it very fitting for the Abernathy family.

Vandy's Archibald Barnes blocked Tony Miliano's 39-yd field goal with 3:58 left, giving the Commodores the ball with plenty of time to go ahead. Nick Temple picked off Larry Smith's pass with 3:15 remaining, and Pead sealed the victory with a 12-yd TD run with 1:52 left.

Pead was the game's MVP, and the senior finally got to celebrate a bowl win.

Vanderbilt kicked a 35-yd field goal with 35 secs left, but the Bearcats recovered the onside kick to kneel down for the victory.

George Winn also scored on a 69-yd TD run when he replaced Pead, while the Big East Offensive Player of the Year got his helmet fixed.

Zach Collaros, playing for the first time since breaking his right ankle Nov. 12, threw a touchdown pass but was intercepted twice. He was just 12 - 29 for 80 yds, though he moved around well.

This was only the fifth bowl for the SEC's only private university yet the second in four seasons. But the Commodores had trouble getting their offense going to match a defense that came up with three sacks and two interceptions -- both by Casey Hayward.

Smith replaced Jordan Rodgers at quarterback in the third quarter, and he threw for a season-high 142 yds, including a short pass to Chris Boyd that the receiver took 68 yds up the right sideline before pulling up early and diving into the end zone for a 21-17 lead with 14:03 left that lasted only as long as Abernathy could sprint down field after the kickoff.

The Bearcats led 14-7 at halftime and couldn't take advantage of two Vanderbilt turnovers in the third quarter.

The Commodores first muffed the opening kickoff before Rodgers was intercepted by Camerron Cheatham. Rodgers, the younger brother of NFL Green Bay Packers quarterback Aaron Rodgers, didn't play after that. Franklin turned to Smith, who started the Commodores' Music City Bowl win in 2008.

Rodgers was 4 - 14 for 26 yds passing and ran for 33 yds. The Commodores had 106 yds total offense in the first half but finished with 295.

Smith nearly pulled it off. He drove the Commodores 52 yds with a couple of key passes to set up Jerron Seymour's 5-yd TD run with 3:53 left in the quarter to tie it up at 14-all.

Zac Stacy also ran for a TD.

TULSA GETS REVENGE ON **IOWA STATE**

MEMPHIS, Tenn. (AP) -- Tulsa capped one of the greatest seasons in school history by relying on the two strengths that carried the Golden Hurricane all season: running the ball and rushing the passer.

Trey Watts rushed for 149 yards, Alex Singleton ran for three scores and Tulsa avenged a season-opening loss to Iowa State with a 31-17 victory in the AutoZone Liberty Bowl on Monday.

Tulsa's defense recorded five sacks, forced three turnovers and held Iowa State scoreless over the final three guarters as the Golden Hurricane erased an early 10-point deficit.

The Golden Hurricane (11-3) posted the second 11-win season in school history. Tulsa, which has the smallest enrollment of any Football Bowl Subdivision program, also finished 11-3 in 2008.

Iowa State (6-7) rallied to beat Tulsa 38-23 on Sept. 1, but the Golden Hurricane put together the comeback in the rematch. Tulsa trailed 17-7 at the end of the first quarter.

Both teams had changed quite a bit since that regular-season opener.

Iowa State's Steele Jantz, who threw two touchdown passes and ran for a third score in the season opener, lost his starting job to redshirt freshman Sam Richardson. The Cyclones' leading rusher (Shontrelle Johnson) and top tackler (Jake Knott) from the Sept. 1 game missed the AutoZone Liberty Bowl with injuries.

Tulsa linebacker Shawn Jackson, a three-year starter who was serving a three-game suspension during the first meeting, sacked Richardson on consecutive plays late in the first quarter Monday and forced a fumble in the game's closing minutes.

After going 6 for 7 for 114 yards and a touchdown in the first quarter, Richardson was 4 of 14 for 15 yards with an interception the rest of the day while battling flu-like symptoms. Jantz replaced Richardson early in the fourth quarter.

Iowa State capitalized on big plays to take an early 17-7 lead in front of a partisan crowd. About 80 percent of the fans were dressed in Iowa State cardinal-and-gold.

After Edwin Arceo capped Iowa State's opening series with a 33yard field goal, Jeremy Reeves put the Cyclones in front 10-0 with a 31-yard interception return midway through the first quarter.

Tulsa answered with Singleton's 2-yard touchdown dive, but Richardson connected with tight end Ernst Brun for a 69-yard score on Iowa State's ensuing possession.

But after moving the ball at will in the opening period, Iowa State's offense did virtually nothing right the rest of the day.

Tulsa took the lead for good with a pair of touchdown runs -- an 8yarder from quarterback Cody Green and a 2-yarder from Singleton -- in the first four minutes of the second quarter. Tulsa extended the lead to 28-17 in the third quarter on Singleton's 1-yard dive on fourth-and-goal.

The Golden Hurricane's comeback followed a familiar pattern. Tulsa headed into the bowl game ranked third in the nation in sacks (48) and 11th in rushing (240.2).



December 31, 2012

		<u>1</u>	<u>2</u>	<u>3</u>	<u>4</u>	<u>Final</u>
A r	Iowa State	17	0	0	0	17
Q.	Tulsa	7	14	7	3	31

Scoring Summary:

TULSA: Bill Blankenship

MVP: Trey Watts

Attendance: 53,687

ISU: Arceo 33yd FG ISU: Reeves 31yd Int Return (Arceo kick) TULSA: Singleton 2yd run (Schwarz kick) ISU: Brun 69 yd pass from Richardson (Arceo kick) TULSA: Green 8yd run (Schwarz kick) TULSA: Singleton 2yd run (Schwarz kick) TULSA: Singleton 1 yd run (Schwarz kick) TULSA: Schwarz 40 yd FG

Individual Statistics				
Rushing: Passing: (Comp/Att/Yds/Int/TDs)				
ISU: Richardson 10-46	ISU: Richardson 10-21-129-1-1			
TULSA: Watts 25-149	TULSA: Green 11-23-93-1-0			

TULSA. watts 23-149	
ISU	Team Statistics
9	First Downs
268	Total Net Yards
98	Net Rushing
170	Net Passing
28-14-2	Att-Comp-Int
1-1	Fumbles-Lost
9-84	Penalties-Yards
Coaches:	
ISU: Paul Rhoads	_



TULSA

23

410

317

93 23-11-1

0-0



MVP Trey Watts breaks a long fourth quarter run to set up a pivotal touchdown for Tulsa.

60

	December 3	1,	201	3		
		<u>1</u>	<u>2</u>	<u>3</u>	<u>4</u>	<u>Final</u>
AR A	Rice	7	0	0	0	7
BATTLE FOR THE BELL Manager and the set Federal Construction and the set	Mississippi State	7	20	14	3	44

Scoring Summary:

Ν

Coache

Rice: D

RICE: Ross 1 Yd Run (Boswell Kick); STATE: Perkins 10 Yd Pass from Prescott (Sobiesk Kick); STATE: Shumpert 1 Yd Run (Sobiesk Kick); STATE: Johnson 13 Yd Pass from Prescott (Sobiesk Kick blocked); STATE: Samuel 4 Yd Pass from Prescott (Sobiesk Kick); STATE: Prescott 5 Yd Run (Sobiesk Kick); STATE: Prescott 11 Yd Run (Sobiesk Kick); STATE: Earjhart 19 Yd FG

	Individual Statistic	8		
Rushing:Passing: (Comp/Att/Yds/Int/TDs)Rice: Ross 10-28Rice: McHargue 8-15-8-0-87				
Mississippi State: Prescott 14	ppi State: Prescott 17-28-0-3-283			
Rice	Team Statistics	Mississippi State		
7	First Downs	27		
145	Total Net Yards	533		
61	Net Rushing	239		
84	Net Passing	294		
16-8-0	Att-Comp-Int	30-18-0		
2-1	Fumbles-Lost	1-1		
3-18	Penalties-Yards	2-30		
es: David Bailiff sippi State: Dan Mullen	R	7 44		

Mississippi State: Dan Mullen MVP: Dak Prescott Attendance: 57,846



Quarterback Dak Prescott, the game's MVP, accounted for 5TDs (3 passing, 2 rushing) to lead Mississippi State to their third AutoZone Liberty Bowl trophy.

MISSISSIPPI STATE POUNDS RICE

MEMPHIS, Tenn. -- Dak Prescott delivered a performance that would have made his mother proud.

Prescott threw three touchdown passes and ran for two more scores Tuesday as Mississippi State trounced Rice 44-7 in the most one-sided AutoZone Liberty Bowl victory in the game's 55-year history. The sophomore quarterback delivered arguably the finest performance of his career less than two months after his mother, Peggy, died of cancer.

Mississippi State (7-6) wrapped up its fourth straight winning season and prevented Rice (10-4) from winning bowl games in back-to-back years for the first time. All of Mississippi State's losses this season came against teams currently in the Top 25: No. 13 Oklahoma State, No. 2 Auburn, No. 14 LSU, No. 8 South Carolina, No. 20 Texas A&M and No. 3 Alabama.

The Bulldogs became bowl eligible by closing the regular season with consecutive overtime victories over Arkansas and Ole Miss. This marks the first time since 1974 that Mississippi State has closed a season with three straight wins.

Prescott, who set an AutoZone Liberty Bowl record by accounting for five touchdowns, was 17 of 28 for 283 yards passing and also ran for 78 yards on 14 carries. Prescott's performance delighted a partisan crowd of 57,846 and capped a triumphant late-season performance amid personal tragedy for the sophomore quarterback. Prescott came off the bench in the fourth quarter to lead Mississippi State to a 17-10 overtime victory over Ole Miss last month that earned the Bulldogs a bowl bid.

Although Prescott and senior Tyler Russell had shared quarterback duties throughout the regular season, Prescott had the job to himself in the AutoZone Liberty Bowl while Russell recovered from surgery to repair a torn labrum in his throwing shoulder. Prescott responded better than anyone could have reasonably imagined.

Prescott wasn't Mississippi State's only star on a night when the Bulldogs outgained Rice 533-145 and scored the game's final 44 points. Mississippi State's Jameon Lewis caught nine passes for 220 yards to break the AutoZone Liberty Bowl receiving record held by Houston's Vincent Marshall, who had 201 yards in a 44-36 loss to South Carolina in 2006. Lewis also set the school singlegame record.

The Bulldogs also played dominant defense.

Rice had won the Conference USA title -- its first outright league championship of any kind since 1957 -- by relying on a rushing attack that was ranked 16th among all Football Bowl Subdivision teams. Rice gained only 61 yards rushing -- 179 below its season average -- on 32 carries against Mississippi State. Charles Ross, who entered the day having rushed for 1,252 yards and 14 touch-downs this season, was held to 28 yards on 10 carries.

Rice took an early lead on Ross' 1-yard touchdown run, but Mississippi State took control by reaching the end zone on six of its next seven possessions. Prescott threw first-half touchdown passes to LaDarius Perkins, Malcolm Johnson and Artimus Samuel before running for two scores in the third quarter.

AGGIES WIN SHOOTOUT OVER WVU

MEMPHIS, Tenn. -- The Texas A&M Aggies and West Virgnia Mountaineers provided offensive fireworks for 51, 282 in attendance.

Led by quarterback Kyle Allen, the Aggies scored an ample amount of points to defeat the Mountaineers in the 56th Auto-Zone Liberty Bowl .

Texas A&M (8-5) ended the season on high note after a bumpy season in 2014. At the beginning of the year, many wondered how the Aggies would make up for losing star quarterback, Johnny Manziel. However, the Aggies were on top of college football after a impressive performance against top 10 ranked South Carolina. But after certain miscues during the season, the Aggies could not find consistency at quarterback in the tough SEC West division . Although in post-season play, they found a stellar quarterback in Kyle Allen to lead them to victory against West Virginia.

Allen, only making his 5th start in his career, accounted for 5 total touchdowns in the game and earned MVP of the game. Although, the Aggies faced an early 10 point defect due to an interception thrown by Allen to West Virginia defensive back KJ Dillion for a touchdown. Yet, they battled back and forth against the Mountaineers in an offensive shoot-out. The first quarter alone casted 34 points between the two teams. The game was the second highest scoring game in AutoZone Liberty Bowl history .

The Aggies struggled in all areas during the 2014 season including on defense. However, the defense rose to the occasion allowing the Aggies to secure their fourth straight bowl victory. The defense held the Mountaineers, a top 10 offense, to 4 yards a carry.

West Virginia faced their own struggles during the season. They lost their quarterback who started all season, Clink Trickett to a concussion and an unexpected retirement. So, freshman Skyler Howard was named starter for the second time in his career for the bowl game. Impressively, he threw for 346 yards with the help of the offensive weapon, 1st round draft pick Kevin White. White accounted for 129 yards with one touchdown., but it was n't enough.

West Virginia coach, Dana Holgorson said the offense had "too many stalled drives." He added, "When you play a game that you're going to have to score 46 points to win it, you can't settle for that many field goals. We just didn't score enough points."

Those 45 points scored by the Aggies came with the help of rushing game. Thanks to a 133 yard performance by Tra Carson, the Aggies had the upper hand in the time of possession (32:50). Kyle Allen also had help from the Texas A&M receiver corps. Malcome Kennedy accounted for two touchdowns, and Josh Reynolds and Trey Williams scored a touchdown each.

The Texas A&M victory prove to be a success that would propel them into the 2015 season with high hopes. Allen said after the game, "Next year we're going to be a much more experienced team, and we're going to work hard in the offseason because we know what's at stake and how our work ethic this year didn't produce the record we want . It's going to be great for us, winning this game, for confidence."



December 29, 2014 1 2 3 4 Final Texas A&M 14 14 17 0 45 West Virginia 20 7 3 7 37

Scoring Summary:

TAMU: Reynolds 44 Yd Pass from Allen (Lambo Kick); WVU: Lambert 32 Yd FG; WVU: Alford 45 Yd pass from Howard (Lambert Kick); WVU: Dillon 35 Yd INT return (Lambert Kick); TAMU: Williams 40 Yd Pass from Allen (Lambo Kick); WVU: 40 Yd FG; TAMU: Kennedy 11 Yd Pass from Allen (Lambo Kick); WVU: White 49 Yd pass from Howard (Lambert Kick); TAMU: Allen 14 Yd Run (Lambo kick); TAMU: Lambo 26 Yd FG; TAMU: Williams 18 Yd Run (Lambo kick); WVU: Lambert 31 Yd FG; TAMU: Kennedy 9 Yd pass from Allen (Lambo kick); WVU: Wellman 4 Yd pass from Howard (Lambert Kick);

Individual Statistics

Rushing: TAMU: Carson 25-133 WVU: Smallwood 8-77 Passing: (Comp/Att/Yds/Int/TDs) TAMU: Allen 22-35-294-1-4 WVU: Howard 20-45-346-0-3

Texas A&M	Team Statistics	West Virginia
28	First Downs	21
529	Total Net Yards	472
235	Net Rushing	126
294	Net Passing	346
22-35-1	Att-Comp-Int	20-45-0
0-0	Fumbles-Lost	1-1
8-102	Penalties-Yards	7-45

Coaches: West Virginia: Dana Holgorsen Texas A&M: Kevin Sumlin MVP: Kyle Allen Attendance: 51,282





Quarterback Kyle Allen, the game's MVP, scored for 5 TDs (4 passing, 1 rushing) to lead Texas A&M to their first AutoZone Liberty Bowl trophy.

h2



AutoZone Liberty Bowl All-Time Results (1959-2014)

1959 Penn State 7 - Alabama o 1960 Penn State 41 - Oregon 12 1961 Syracuse 15 - Miami 14 1962 Oregon State 6 - Villanova o 1963 Mississippi State 16 - N.C. State 12 1964 Utah 32 - West Virginia 6 1965 Ole Miss 13 - Auburn 7 1966 Miami 14 - Virginia Tech 7 1967 N.C. State 14 - Georgia 7 1968 Ole Miss 34 - Virginia Tech 17 1969 Colorado 47 - Alabama 33 1970 Tulane 17 - Colorado 3 1971 Tennessee 14 - Arkansas 13 1972 Georgia Tech 31 - Iowa State 30 1973 N.C. State 31 - Kansas 18 1974 Tennessee 7 - Maryland 3 1975 USC 20 - Texas A&M 0 1976 Alabama 36 - UCLA 6 1977 Nebraska 21 - North Carolina 17 1978 Missouri 20 - LSU 15 1979 Penn State 9 - Tulane 6 1980 Purdue 28 - Missouri 25 1981 Ohio State 31 – Navy 28 1982 Alabama 21 - Illinois 15 1983 Notre Dame 19 - Boston College 18 1984 Auburn 21 - Arkansas 15 1985 Baylor 21 - LSU 7 1986 Tennessee 21 - Minnesota 14

1987 Georgia 20 - Arkansas 17 1988 Indiana 34- South Carolina 10 1989 Ole Miss 42 - Air Force 29 1990 Air Force 23 - Ohio State 11 1991 Air Force 38 - Mississippi State 15 1992 Ole Miss 13 - Air Force 0 1993 Louisville 18 - Michigan State 7 1994 Illinois 30 - East Carolina o 1995 East Carolina 19 – Stanford 13 1996 Syracuse 30 - Houston 17 1997 Southern Miss 41 - Pittsburgh 7 1998 Tulane 41 - BYU 27 1999 Southern Miss 23 - Colorado State 17 2000 Colorado State 22 - Louisville 17 2001 Louisville 28 - BYU 10 2002 TCU 17 - Colorado State 3 2003 Utah 17 - Southern Miss o 2004 Louisville 44 - Boise State 40 2005 Tulsa 31 - Fresno State 24 2006 South Carolina 44 - Houston 36 2007 Mississippi State 10 - UCF 3 1/2/2009 Kentucky 25 - East Carolina 19 1/2/2010 Arkansas 20 - East Carolina 17 (OT) 12/31/2010 UCF 10 - Georgia 6 2011 Cincinnati 31 - Vanderbilt 24 2012 Tulsa 31 - Iowa State 17 2013 Mississippi State 44 - Rice 7 2014 Texas A&M 45 - West Virginia 35


03



AutoZone Liberty Bowl MVPs

1959	Jay Huffman, Penn State	QB
1960	Dick Hoak, Penn State	QB
1961	Dick Easterly, Syracuse	WR
1962	Terry Baker, Oregon State	QB
1963	Ode Burrell, Mississippi State	RB
1964	Ernest Allen, Utah	QB
1965	Tom Bryan Auburn	RB
1966	Jimmy Cox, Miami	WR
1967	Jim Donnan, N.C. State	QB
1968	Steve Hindman, Ole Miss	RB
1969	Bob Anderson, Colorado	RB
1970	David Abercrombie, Tulane	RB
1971	Joe Ferguson, Arkansas	QB
1972	Jim Stevens, Georgia Tech	QB
1973	Stan Fritts, N. C. State	RB
1974	Randy White, Maryland	DL
1975	Ricky Bell, USC	RB
1976	Barry Krauss, Alabama	LB
1977	Matt Kupec, North Carolina	QB
1978	James Wilder, Missouri	RB
1979	Roch Hontas, Tulane	QB
1980	Mark Herrmann, Purdue	QB
1981	Eddie Myers, Navy	RB
1982	Jeremiah Castille, Alabama	DB
1983	Doug Flutie, Boston College	QB







1984	Bo Jackson, Auburn	RB
1985	Cody Carlson, Baylor	QB
1986	Jeff Francis, Tennessee	QB
1987	Greg Thomas, Arkansas	QB
1988	Dave Schnell, Indiana	QB
1989	Randy Baldwin, Ole Miss	RB
1990	Rob Perez, Air Force	QB
1991	Rob Perez, Air Force	QB
1992	Cassius Ware, Ole Miss	LB
1993	Jeff Brohm, Louisville	QB
1994	Johnny Johnson, Illinois	QB
1995	Kwame Ellis, Stanford	CB
1996	Malcom Thomas, Syracuse	RB
1997	Sherrod Gideon, Southern Miss	WR
1998	Shaun King, Tulane	QB
1999	Adalius Thomas, Southern Miss	DL
2000	Cecil Sapp, Colorado State	RB
2001	Dave Ragone, Louisville	QB
2002	LaTerance Dunbar, TCU	WR
2003	Morgan Scalley, Utah	DB
2004	Stefan LeFors, Louisville	QB
2005	Paul Smith, Tulsa	QB
2006	Blake Mitchell, South Carolina	QB
2007	Derek Pegues, Mississippi State	DB
2008	Ventrell Jenkins, Kentucky	DE
2009	Ryan Mallett, Arkansas	QB
2010	Latavius Murray, UCF	RB
2011	Isaiah Pead, Cincinnati	RB
2012	Trey Watts, Tulsa	RB
2013	Dak Prescott, Mississippi State	QB
2014	Kyle Allen, Texas A&M	QB

AutoZone Liberty Bowl Team Win/Loss Records



Air Force	1989; 1990; 1991; 1992	2-2
Alabama	1959; 1969; 1976; 1982	2-2
Arkansas	1971; 1984; 1987; 2009	1-3
Auburn	1965; 1984	1-1
Baylor	1985	1-0
Boise State	2004	0-1
Boston College	1983	0-1
BYU	1998; 2001	0-2
Cincinnati	2011	1-0
Colorado	1969; 1970	1-1
Colorado State	1999; 2000; 2002	1-2
East Carolina	1994; 1995; 2008; 2009	1-3
Fresno State	2005	0-1
Georgia	1967; 1987; 2010	1-2
Georgia Tech	1972	1-0
Houston	1996; 2006	0-2
Illinois	1982; 1994	1-1
Indiana	1988	1-0
Iowa State	1972; 2012	0-2
Kansas	1973	0-1
Kentucky	2008	1-0
Louisville	1993; 2000; 2001; 2004	3-1
LSU	1978; 1985	0-2
Maryland	1974	0-1
Miami	1961; 1966	1-1
Michigan State	1993	0-1
Minnesota	1986	0-1
Mississippi State	1963; 1991; 2007; 2013	3-1
Missouri	1978; 1980	1-1
Navy	1981	0-1

Nebraska	1977	1-0
North Carolina	1977	0-1
N.C. State	1963; 1967; 1973	2-1
Notre Dame	1983	1-0
Ohio State	1981; 1990	1-1
Ole Miss	1965; 1968; 1989; 1992	4-0
Oregon	1960	0-1
Oregon State	1962	1-0
Penn State	1959; 1960; 1979	3-0
Pittsburgh	1997	0-1
Purdue	1980	1-0
Rice	2013	0-1
South Carolina	1988; 2006	1-1
Southern Miss	1997; 1999; 2003	2-1
Stanford	1995	0-1
Syracuse	1961; 1996	2-0
Tennessee	1971; 1974; 1986	3-0
Texas A&M	1975; 2014	1-1
TCU	2002	1-0
Tulane	1970; 1979; 1998	2-1
Tulsa	2005; 2012	2-0
UCF	2007; 2010	1-1
UCLA	1976	0-1
USC	1975	1-0
Utah	1964; 2003	2-0
Vanderbilt	2011	0-1
Villanova	1962	0-1
Virginia Tech	1966; 1968	0-2
West Virginia	1964; 2014	0-2



AutoZone Liberty Bowl Attendances

Year	Teams	<u>Attendance</u>
2007	Mississippi State/UCF	63,816
2009	East Carolina/Arkansas	62,742
1991	Air Force/Mississippi State	61,497
1989	Ole Miss/Air Force	60,128
2001	Louisville/BYU	58,968
2004	Louisville/Boise State	58,355
2000	Colorado State/Louisville	58,302
2013	Mississippi State/Rice	57,846
2011	Cincinnati/Vanderbilt	57,103
2008	Kentucky/East Carolina	56,125
2006	South Carolina/Houston	56,103
2003	Utah/Southern Miss	55,989
2002	TCU/Colorado State	55,207
2005	Tulsa/Fresno State	54,894
1999	Southern Miss/Colorado State	54,866
1982	Alabama/Illinois	54,123
2012	Iowa State/Tulsa	53,687
1987	Georgia/Arkansas	53,249
1978	Missouri/LSU	53,064
1976	Alabama/UCLA	52,736
1998	Tulane/BYU	52,192
1975	USC/Texas A&M	52,129
1971	Tennessee/Arkansas	51,410
1986	Tennessee/Minnesota	51,327
1974	Tennessee/Maryland	51,284
2014	Texas A&M/West Virginia	51,282
2010	Georgia/UCF	51,231
1997	Southern Miss/Pittsburgh	50,209
1984	Auburn/Arkansas	50,180
1969	Colorado/Alabama	50,042
1972	Georgia Tech/Iowa State	50,021
1979	Penn State/Tulane	50,021
1973	N.C. State/Kansas	50,011
1977	Nebraska/North Carolina	49,456
1996	Syracuse/ Houston	49,163

Year	Teams	Attendance
1992	Ole Miss/Air Force	47,602
1995	East Carolina/Stanford	47,398
1983	Notre Dame/Boston College	47,071
1968	Ole Miss/ Virginia Tech	46,206
1970	Tulane/Colorado	44,640
1981	Ohio State/Navy	43,216
1985	Baylor/LSU	40,186
1990	Air Force/Ohio State	39,262
1988	Indiana/South Carolina	39,210
1966	Miami/Virginia Tech	39,101
1965	Ole Miss/Auburn	38,607
1959	Penn State/Alabama	36,211
1980	Purdue/Missouri	35,667
1967	N.C. State/Georgia	35,045
1993	Louisville/Michigan State	34,216
1994	Illinois/East Carolina	33,280
1962	Oregon State/Villanova	17,048
1960	Penn State/Oregon	16,624
1961	Syracuse/Miami	15,712
1963	Mississippi State/N.C. State	8,309
1964	Utah/West Virginia	6,059



2007 Mississippi State vs. UCF Record Attendance: 63,816

1980



Record *Player (school vs opponent)* Year $(\mathbf{M}) = \mathbf{M}\mathbf{V}\mathbf{P}$

SCORING

Most Points Scored (Min. 12)

- 18 Bob Anderson (Colorado vs Alabama) (3 TD) (M) 1969
- Sherrod Gideon (Southern Miss vs Pittsburgh) (3 TD) (M) 1997 18
- 18 Alex Singleton (Tulsa vs. Iowa State) (3 TD) 2012
- Chad Holcomb (East Carolina vs Stanford) (1 PAT/4 FG) 1995 13
- 12 Dick Hoak (Penn State vs Oregon) (2 TD) (M) 1960
- 12 Johnny Musso (Alabama vs Colorado) (2 TD) 1969
- 12 David Abercrombie (Tulane vs Colorado) (2 TD)(M) 1970
- Ike Harris (Iowa State vs Georgia Tech) (2 TD) 1972 12
- 12 Bucky Berrey (Alabama vs UCLA) (3 PAT/3 FG) 1976
- 12 Bart Burrell (Purdue vs Missouri) (2 TD)
- 12 James Gayle (Ohio State vs Navy) (2 TD) 1981
- 12 Greg Papajohn (Navy vs Ohio State) (2 TD) 1981
- 12 Allen Pinkett (Notre Dame vs Boston Col.) (2 TD) 1983
- Bo Jackson (Auburn vs Arkansas) (2 TD) (M) 1984 12
- 12 Joey Clinkscale (Tennessee vs Minnesota) (2 TD) 1986
- 12 Derrick Thomas (Arkansas vs Georgia) (2 TD) 1987
- 12 Anthony Thompson (Indiana vs South Carolina) (2 TD) 1988
- Randy Baldwin (Ole Miss vs Air Force) (2 TD) (M) 1989 12
- 12 Steve Senn (Air Force vs Ole Miss) (2 TD) 1989
- 12 Donovan McNabb (Syracuse vs Houston) (2 TD) 1996
- Cory Boyd (South Carolina vs Houston) (2 TD) 2006 12
- Jackie Battle (Houston vs South Carolina) (2 TD) 12 2006
- Vincent Marshall (Houston vs South Carolina) (2 TD) 2006 12
- Kenny McKinley (South Carolina vs Houston) (2 TD) 2006 12
- 12 Dak Prescott (Mississippi State vs Rice) (2 TD) (M) 2013

Most Touchdowns Scored (Min. 2)

3	Bob Anderson (Colorado vs Alabama) (M)	1969
3	Sherrod Gideon (Southern Miss vs Pittsburgh) (M)	1997
3	Alex Singleton (Tulsa vs. Iowa State)	2012
2	Dick Hoak (Penn State vs Oregon) (M)	1960
2	Johnny Musso (Alabama vs Colorado)	1969
2	David Abercrombie (Tulane vs Colorado) (M)	1970
2	Ike Harris (Iowa State vs Georgia Tech)	1972
2	Bart Burrell (Purdue vs Missouri)	1980
2	James Gayle (Ohio State vs Navy)	1981
2	Greg Papajohn (Navy vs Ohio State)	1981
2	Allen Pinkett (Notre Dame vs Boston College)	1983
2	Bo Jackson (Auburn vs Arkansas)	1984
2	Joey Clinkscale (Tennessee vs Minnesota)	1986
2	Derrick Thomas (Arkansas vs Georgia)	1987
2	Anthony Thompson (Indiana vs South Carolina)	1988
2	Randy Baldwin (Ole Miss vs Air Force)	1989

2	Steve Senn (Air Force vs Ole Miss)	1989
2	Donovan McNabb (Syracuse vs Houston)	1996
2	Cory Boyd (South Carolina vs Houston)	2006
2	Jackie Battle (Houston vs South Carolina)	2006
2	Vincent Marshall (Houston vs South Carolina)	2006
2	Kenny McKinley (South Carolina vs Houston)	2006
2	Dak Prescott (Mississippi State vs Rice) (M)	2013
Ma	ost Field Goals Made (Min. 3)	
4	Chad Holcomb (East Carolina vs Stanford)	1995
3	Bucky Berrey (Alabama vs UCLA)	1976
3	Herb Menhardt (Penn State vs Tulane)	1979
3	C.W. Hurst (Colorado State vs Louisville)	2000
	18 players tied with 2 each	
Ma	ost PATs Made (Min. 5)	
6	Josh Lambo (Texas A&M vs West Virginia) (6x6)	2014
6	Dave Haney (Colorado vs Alabama) (6x6)	1969
6	Greg Hogue (Ole Miss vs Air Force) (6x6)	1989
5	Joseph Wood (Air Force vs Mississippi State) (5x5)	1991
5	Brad Palazzo (Tulane vs BYU) (5x5)	1998

- 5 Arthur Carmody (Louisville vs Boise State) (5x5) 2004
- Ryan Succop (South Carolina vs Houston) (5x6) 5 2006
- 5 Evan Sobiesk (Mississippi State vs Rice) (5x6) 2013 13 players tied with 4 each

Most Kicking Points (Min. 8)

13	Chad Holcomb (East Carolina vs Stanford)	
	(1 PAT/4 FG)	1995
12	Bucky Berrey (Alabama vs UCLA)	
	(3 PAT/3 FG)	1976
11	Brad Palazzo (Tulane vs BYU)	
	(5 PAT/2 FG)	1998
10	C.W. Hurst (Colorado State vs Louisville)	
	(1 PAT/3 FG)	2000
10	Pete Stoyanovich (Indiana vs South Carolina)	
	(4 PAT/2 FG)	1988
10	Van Brown (Ole Miss vs Virginia Tech)	
	(4 PAT/2 FG)	1968
9	Dave Haney (Colorado vs Alabama)	
	(6 PAT/1 FG)	1969
	6 players tied with 8 each	

RUSHING

Most Rushes (Min. 26)

36	Cecil Sapp (Colorado State vs Louisville) (M)	2000
35	Kevin Smith (UCF vs Mississippi State)	2007

35 1969 Bob Anderson (Colorado vs Alabama) (M)



33 Dominque Lindsay (East Carolina vs Arkansas) 2009 Ernie Davis (Syracuse vs Miami) 30 1961 30 Eddie Meyers (Navy vs Ohio State) (M) 1981 28 James Wilder (Missouri vs LSU)(M) 1978 Allen Pinkett (Notre Dame vs Boston College) 28 1983 Tony Dixon (Kentucky vs East Carolina) 2008 28 Isaiah Pead (Cincinnati vs Vanderbilt) 2011 28 27 Brandon Warfield (Utah vs Southern Miss) 2003 27 Jerris McPhail (East Carolina vs Stanford) 1995 1990 26 Rob Perez (Air Force vs Ohio State) (M) Rob Perez (Air Force vs Mississippi State) (M) 1991 26 26 Anthony Thompson (Indiana vs South Carolina) 1988

Most Yards Rushing (Min. 104)

	8 (
254	Bob Anderson (Colorado vs Alabama) (M)	1969
201	Malcolm Thomas (Syracuse vs Houston) (M)	1996
177	Randy Baldwin (Ole Miss vs Air Force) (M)	1989
160	Cecil Sapp (Colorado State vs Louisville) (M)	2000
154	Ron Coleman (Utah vs West Virginia)	1964
151	Dominque Lindsay (East Carolina vs Arkansas)	2009
149	Isaiah Pead (Cincinnati vs Vanderbilt) (M)	2011
149	Trey Watts (Tulsa vs. Iowa State) (M)	2012
140	Anthony Thompson (Indiana vs South Carolina)	1988
140	Ernie Davis (Syracuse vs Miami)	1961
137	Terry Baker (Oregon State vs Villanova) (M)	1962
136	Darrell Thompson (Minnesota vs Tennessee)	1986
133	Tre Carson (Texas A&M vs West Virginia	2014
133	Charles Alexander (LSU vs Missouri)	1978
128	David Abercrombie (Tulane vs Colorado) (M)	1970
121	Steve Hindman (Ole Miss vs Virginia Tech) (M)	1968
119	Kevin Smith (UCF vs Mississippi State)	2007
119	Antowain Smith (Houston vs Syracuse)	1996
119	Ken Edwards (Virginia Tech vs Ole Miss)	1968
117	Wendell Mathis (Fresno State vs Tulsa)	2005
117	Eddie Meyers (Navy vs Ohio State) (M)	1981
115	James Wilder (Missouri vs LSU) (M)	1978
114	Rob Perez (Air Force vs Mississippi State) (M)	1991
112	Matt Suhey (Penn State vs Tulane)	1979
111	Ricky Madison (TCU vs Colorado State)	2002
111	Allen Pinkett (Notre Dame vs Boston College)	1983
111	Tom Bryan (Auburn vs Ole Miss) (M)	1965
111	Jim Bratten (Colorado vs Alabama)	1969
109	Shaun King (Tulane vs BYU) (M)	1998
107	Johnny Musso (Alabama vs Colorado)	1969
106	Cecil Sapp (Colorado State vs TCU)	2002
106	Mike Gayles (Tennessee vs Maryland)	1974
104	Chris Smith (Notre Dame vs Boston College)	1983
104	Robert Miller (Kansas vs N.C. State)	1973
104	Latavious Murray (UCF vs. Georgia) (M)	2010

Most Rushing Touchdowns (Min. 2)

	8	
3	Bob Anderson (Colorado vs Alabama) (M)	1969
3	Alex Singleton (Tulsa vs. Iowa State)	2012
2	Dick Hoak (Penn State vs Oregon) (M)	1960
2	Johnny Musso (Alabama vs Colorado)	1969
2	David Ambercrombie (Tulane vs Colorado) (M)	1970
2	James Gayle (Ohio State vs Navy)	1981
2	Allen Pinkett (Notre Dame vs Boston College)	1983
2	Bo Jackson (Auburn vs Arkansas) (M)	1984
2	Derrick Thomas (Arkansas vs Georgia)	1987
2	Anthony Thompson (Indiana vs South Carolina)	1988
2	Randy Baldwin (Ole Miss vs Air Force) (M)	1989
2	Donovan McNabb (Syracuse vs Houston)	1996
2	Cory Boyd (South Carolina vs Houston)	2006
2	Jackie Battle (Houston vs South Carolina)	2006
2	Dak Prescott (Mississippi State vs Rice) (M)	2013

Highest Average Per Carry (Min. 13 carries)

•	e	,
11.8	Randy Baldwin (Ole Miss vs Air Force) (M)	1989
10.5	Terry Baker (Oregon State vs Villanova)	1962
10.3	Ron Coleman (Utah vs West Virginia)	1964
8.4	Malcolm Thomas (Syracuse vs Houston)	1996
7.3	Bob Anderson (Colorado vs Alabama) (M)	1969
7.2	Hoyle Granger (Mississippi State vs N.C. State)	1963
6.9	Robert Miller (Kansas vs N.C. State)	1973
6.8	Shaun King (Tulane vs BYU) (M)	1998
6.7	Bob Marshall (Tulane vs Colorado)	1970
6.4	Theotis Brown (UCLA vs Alabama)	1976
6.3	Antowain Smith (Houston vs Syracuse)	1996
6.3	Ralph Dawkins (Louisville vs Michigan State)	1993
6.2	Mike Gayles (Tennessee vs Maryland)	1974
6.0	George Amundson (Iowa State vs Georgia Tech)	1972
6.0	Trey Watts (Tulsa vs. Iowa State) (M)	2012

Longest Run From Scrimmage (Min. 50 yards)

-		,,
99	Terry Baker (Oregon State vs Villanova)	1962
79	Steve Hindman (Ole Miss vs Virginia Tech)	1968
69	George Winn (Cincinnati vs Vanderbilt)	2011
65	Harry Douglas (Louisville vs Boise State)	2004
63	Tarrion Adams (Tulsa vs Fresno State)	2005
61	Dee Dowis (Air Force vs Ole Miss)	1989
61	Theotis Brown (UCLA vs Alabama)	1976
59	Cecil Sapp (Colorado State vs TCU)	2002
58	Malcolm Thomas (Syracuse vs Houston) (M)	1996
58	Ken Edwards (Virginia Tech vs Ole Miss)	1968
53	Ron Coleman (Utah vs West Virginia)	1964
51	Antowain Smith (Houston vs Syracuse)	1996



PASSING

Most Pass Attempts (Min. 35)

55	Tony Eason (Illinois vs Alabama)	1982
46	Matt Newton (Colorado State vs Southern Miss)	1999
46	Marcus Crandell (East Carolina vs Stanford)	1995
45	Skyler Howard (West Virginia vs Texas A&M)	2014
44	Kevin Feterik (BYU vs Tulane)	1998
41	Marcus Crandell (East Carolina vs Illinois)	1994
39	Roch Hontas (Tulane vs Penn State) (M)	1979
39	Kevin Kolb (Houston vs South Carolina)	2006
38	Shaun King (Tulane vs BYU) (M)	1998
38	Aaron Murray (Georgia vs UCF)	2010
37	Doug Flutie (Boston College vs Notre Dame) (M)	1983
37	Todd Ellis (South Carolina vs Indiana)	1988
37	Dave Ragone (Louisville vs Colorado State) (M)	2000
36	David Jaynes (Kansas vs N.C. State)	1973
36	Ryan Mallett (Arkansas vs. East Carolina) (M)	2009
36	Patrick Pinkney (East Carolina vs. Kentucky)	2008

Most Pass Completions (Min. 20)

35	Tony Eason (Illinois vs Alabama)	1982
27	Kevin Feterik (BYU vs Tulane)	1998
26	Kevin Kolb (Houston vs South Carolina)	2006
24	David Jaynes (Kansas vs N.C State)	1973
24	Dave Ragone (Louisville vs Colorado State)	2000
23	Dave Sarette (Syracuse vs Miami)	1961
23	Shaun King (Tulane vs BYU) (M)	1998
22	Kyle Allen (Texas A&M vs West Virginia) (M)	2014
22	Mark Herrmann (Purdue vs Missouri) (M)	1980
22	Jeff Francis (Tennessee vs Minnesota) (M)	1986
21	Roch Hontas (Tulane vs Penn State) (M)	1979
21	Aaron Murray (Georgia vs UCF)	2010
20	Jim Maxwell (Tennessee vs Arkansas)	1971
20	Marcus Crandell (East Carolina vs Illinois)	1994
20	Matt Newton (Colorado State vs Southern Miss)	1999

Most Passing Yards (Min. 255)

	0	
423	Tony Eason (Illinois vs Alabama)	1982
386	Kevin Kolb (Houston vs South Carolina)	2006
378	Dave Schnell (Indiana vs South Carolina) (M)	1988
346	Skyler Howard (West Virginia vs Texas A&M)	2014
323	Blake Mitchell (South Carolina vs Houston) (M)	2006
321	Dave Ragone (Louisville vs Colorado State)	2000
296	Patrick Pinkney (East Carolina vs. Kentucky)	2008
294	Kyle Allen (Texas A&M vs West Virginia) (M)	2014
289	Mark Herrmann (Purdue vs Missouri) (M)	1980
287	Doug Flutie (Boston College vs Notre Dame) (M)	1983
283	Dak Prescott (Mississippi State vs Rice) (M)	2013
276	Shaun King (Tulane vs BYU) (M)	1998

267	Kevin Feterik (BYU vs Tulane)	1998
261	John Darnell (Ole Miss vs Air Force)	1989
Mo	st Touchdown Passes (Min. 3)	
4	Kyle Allen (Texas A&M vs West Virginia (M)	2014
4	Mark Herrmann (Purdue vs Missouri) (M)	1980
4	Johnny Johnson (Illinois vs East Carolina) (M)	1994
4	Blake Mitchell (South Carolina vs Houston) (M)	2006
3	Jim Stevens (Georgia Tech vs Iowa State) (M)	1972
3	Doug Flutie (Boston College vs Notre Dame) (M)	1983
3	Jeff Francis (Tennessee vs Minnesota)	1986
3	Lee Roberts (Southern Miss vs Pittsburgh)1997	
3	Dave Ragone (Louisville vs BYU) (M)	2001
3	Kevin Kolb (Houston vs South Carolina)	2006
3	Dak Prescott (Mississippi State vs Rice) (M)	2013
Mo	st Pass Interceptions Thrown (Min. 3)	
4	Allen McCune (West Virginia vs Utah)	1964
4	Tony Eason (Illinois vs Alabama)	1982
4	Marcus Crandell (East Carolina vs Illinois)	1994
3	Jim Maxwell (Tennessee vs Arkansas)	1971
3	Joe Ferguson (Arkansas ys Tennessee) (M)	1971

5	soe i eiguson (i irkunsus vs i ennessee) (ivi)	17/1
3	Jeff Dankworth (UCLA vs Alabama)	1976
3	Todd Ellis (South Carolina vs Indiana)	1988
3	Greg Frey (Ohio State vs Air Force)	1990
3	Kris Jenner (Illinois vs Alabama)	1982
3	Kyle Israel (UCF vs. Mississippi State)	2007

Highest Average Gain/Completion (Min. 17 yards)

11.5"	csi meruge duni compicion (min. 17	Jura
29.0	Vince Evans (USC vs Texas A&M)	1975
23.6	Dave Schnell (Indiana vs South Carolina) (M)	1988
20.5	Neb Hayden (Alabama vs Colorado)	1969
19.7	Dave Grosz (Oregon vs Penn State)	1961
17.9	Doug Flutie (Boston College vs Notre Dame) (M)	1983
17.3	Skyler Howard (Texas A&M vs WVU) (M)	2014
17.0	Blake Mitchell (South Carolina vs Houston) (M)	2006

Longest Pass Completion (Min. 50 yards)

	8	•	/	
89	Pete Gonzalez to Jake Hoffart			
	(Pittsburgh vs Southern Miss) (TD)		1997	
88	Dave Schnell to Rob Turner			
	(Indiana vs South Carolina) (TD)		1988	
80	Patrick Pinkney to Daryl Freeney			
	(East Carolina vs Kentucky) (TD)		2008	
77	Kevin Kolb to Vincent Marshall			
	(Houston vs South Carolina) (TD)		2006	
76	Vince Evans to Ricky Bell			
	(USC vs Texas A&M) (TD)		1975	
73	Johnny Johnson to Jasper Strong			
	(Illinois vs East Carolina) (TD)		1994	



69	Sam Richardson to Earnst Brun, Jr.			
	(Iowa State vs Tulsa) (TD)	2012		
68	Larry Smith to Chris Boyd			
	(Vanderbilt vs Cincinnati) (TD)	2011		
65	Vince Evans to Randy Simmrin			
	(USC vs Texas A&M)	1975		
65	Dak Prescott to Jameon Lewis			
	(Mississippi State vs Rice)	2013		
59	Cody Carlson to John Simpson			
	(Baylor vs LSU) (TD)	1985		
58	Dave Ragone to Damien Dorsey			
	(Louisville vs Colorado State) (TD)	2000		
55	Neb Hayden to Griff Langston			
	(Alabama vs Colorado) (TD)	1969		
54	Paul Smith to Ashlan Davis			
	(Tulsa vs Fresno State) (TD)	2005		
51	Chuck Clements to Maurice Bryant			
	(Houston vs Syracuse)	1996		
51	Chuck Clements to Scott Regimbald			
	(Houston vs Syracuse)	1996		
50	Art Schlichter to Gary Williams			
	(Ohio State vs Navy) (TD)	1981		
RF	RECEIVING			

Most Receptions (Min. 7)

10	Deion Branch (Louisville vs Colorado State)	2000
10	Bobby Joe Edmonds (Arkansas vs Auburn)	1984
9	Vincent Marshall (Houston vs South Carolina)	2006
9	Jameon Lewis (Mississippi State vs Rice)	2013
8	Bruce Adams (Kansas vs N.C. State)	1973
8	Mike Martin (Illinois vs Alabama)	1982
8	Ashlan Davis (Tulsa vs Fresno State)	2005
8	Sydney Rice (South Carolina vs Houston)	2006
8	A.J. Green (Georgia vs UCF)	2010
7	Milt Clegg (West Virginia vs Utah)	1964
7	Harry Martell (NC State vs Georgia)	1967
7	Alton Alexis (Tulane vs Penn State)	1979
7	David Williams (Illinois vs Alabama)	1982
7	Joey Clinkscale (Tennessee vs Minnesota)	1986
7	John Thomas (Georgia vs Arkansas)	1987
7	Steve Senn (Air Force vs Ole Miss)	1989
7	Ken Dilger (Illinois vs East Carolina)	1994
7	Sherrod Gideon (Southern Miss vs Pittsburgh) (M)	1997
7	Malcome Kennedy (Texas A&M vs WVU)	2014
7	Donnie Avery (Houston vs South Carolina)	2006

Most Yards Receiving (Min. 100)

220	Jameon Lewis (Mississippi State vs Rice)	2013
-----	------------------------------------------	------

201	Vincent Marshall (Houston vs South Carolina)	2006
182	Rob Turner (Indiana vs South Carolina)	1988
170	Deion Branch (Louisville vs Colorado State)	2000
150	Steve Senn (Air Force vs Ole Miss)	1989
139	Sydney Rice (South Carolina vs Houston)	2006
128	Ashlan Davis (Tulsa vs Fresno State)	2005
127	Mike Martin (Illinois vs Alabama)	1982
124	Kirby Moore (Georgia vs N.C. State)	1967
123	Kerwin Cook (Tulane vs BYU)	1998
121	Jake Hoffart (Pittsburgh vs Southern Miss)	1997
121	Jim Donnan (N.C. State vs Georgia) (M)	1967
117	John Simpson (Baylor vs LSU)	1985
113	Bart Burrell (Purdue vs Missouri)	1980
112	Kenny McKinley (South Carolina vs Houston)	2006
111	Sherrod Gideon (Southern Miss vs Pittsburgh) (M)	1997
104	Earnst Brun, Jr. (Iowa State vs Tulsa)	2012
100	Tony Buford (Indiana vs South Carolina)	1988
100	Mill Coleman (Michigan State vs Louisville)	1993

Average Gain/Receptions (Min. 3 receptions)

		/
39.0	John Simpson	
	(Baylor vs LSU) (3x117)	1985
37.3	Kenny McKinley	
	(South Carolina vs Houston) (3x112)	2006
36.4	Rob Turner	
	(Indiana vs South Carolina) (5x182)	1988
33.3	Tony Buford	
	(Indiana vs South Carolina) (3x100)	1988
32.0	Jasper Strong	
	(Illinois vs East Carolina) (3x96)	1994
27.3	Randy Simmrin	
	(USC vs Texas A&M) (3x82)	1975
25.5	Earnst Brun, Jr.	
	(Iowa State vs Tulsa) (4x102)	2012
24.4	Jameon Lewis	
	(Mississippi State vs Rice) (9x220)	2013
24.2	Jake Hoffart	
	(Pittsburgh vs Southern Miss) (5x121)	1997
22.8	Brian Brennan	
	(Boston College vs Notre Dame) (4x91)	1983
22.5	Mickey Bruce	
	(Oregon vs Penn State) (4x90)	1960
22.5	Jarius Wright	
	(Arkansas vs East Carolina) (4x90)	2009

Most Touchdowns Receptions (Min. 2)

3	Sherrod Gideon (Southern Miss vs Pittsburgh) (M)	1997
2	Ike Harris (Iowa State vs Georgia Tech)	1972

2 Bart Burrell (Purdue vs Missouri) 1980



2	Greg Papajohn (Navy vs Ohio State)	1981
2	Joey Clinkscale (Tennessee vs Minnesota)	1986
2	Anthony Thompson (Indiana vs South Carolina)	1988
2	Steve Senn (Air Force vs Ole Miss)	1989
2	Vincent Marshall (Houston vs South Carolina)	2006
2	Malcome Kennedy (Texas A&M vs West Virginia)	2014
2	Kenny McKinley (South Carolina vs Houston)	2006
Lon	gest Reception (Min. 50 yards)	
89	Jake Hoffart (Pittsburgh vs Southern Miss) (TD)	1997
88	Rob Turner (Indiana vs South Carolina) (TD)	1988
80	Daryl Freeney (East Carolina vs Kentucky) (TD)	2008
77	Vincent Marshall (Houston vs South Carolina) (TD)	2006
76	Ricky Bell (USC vs Texas A&M) (TD) (M)	1975
73	Jasper Strong (Illinois vs East Carolina) (TD)	1994
69	Earnst Brun, Jr. (Iowa State vs Tulsa) (TD)	2012
68	Chris Boyd (Vanderbilt vs Cincinnati) (TD)	2011
65	Randy Simmrin (USC vs Texas A&M)	1975
65	Jameon Lewis (Mississippi State vs Rice)	2013
60	Kerwin Cook (Tulane vs BYU) (TD)	1998
59	John Simpson (Baylor vs LSU) (TD)	1985
58	Damien Dorsey (Louisville vs Colorado State) (TD)	2000
55	Griff Langston (Alabama vs Colorado) (TD)	1969
54	Ashlan Davis (Tulsa vs Fresno State) (TD)	2005
51	Maurice Bryant (Houston vs Syracuse)	1996
51	Scott Regimbald (Houston vs Syracuse)	1996
50	Gary Williams (Ohio State vs Navy) (TD)	1981
то	TAL OFFENSE	
	st Total Offense Plays (Min. 42 plays)	
65	Tony Eason	
05	(Illinois vs Alabama) (10 rush/55 pass)	1982
54	Shaun King (M)	1702
51	(Tulane vs BYU) (16 rush/38 pass)	1998
53	Marcus Crandell	1770
00	(East Carolina vs Stanford) (7 rush/46 pass)	1995
52	Matt Newton	1770
02	(Colorado State vs Southern Miss) (6 rush/46 pass)	1999
50	Aaron Murray	1777
•••	(Georgia vs UCF) (12 rush, 38 pass)	2010
49	Dave Feterik	
	(BYU vs Tulane) (5 rush/44 pass)	1998
47	Roch Hontas (M)	1770
.,	(Tulane vs Penn State) (8 rush/39 pass)	1979
46	Todd Ellis	- / / /
	(South Carolina vs Indiana) (9 rush/37 pass)	1988
46	Kevin Kolb	1,00
	(Houston vs South Carolina) (7 rush/39 pass)	2006

45	(East Carolina vs Kentucky) (10 rush/36 pass) Marcus Crandell	2008
75	(East Carolina vs Illinois) (4 rush/41 pass)	1994
45	Kyle Allen (M)	
	(Texas A&M vs West Virginia (10 rush/35 pass)	2014
44	Dave Ragone	
	(Louisville vs Colorado State) (7 rush/37 pass)	2000
42	Doug Flutie (M)	
	(Boston College vs Notre Dame) (5 rush/37 pass)	1983
42	John Darnell	1000
40	(Ole Miss vs Air Force) (9 rush/33 pass)	1989
42	Dustin Almond (Southern Miss vs Utah) (9 rush/33 pass)	2003
42	Dak Prescott (M)	2003
12	(Mississippi State vs Rice) (14 rush/28 pass)	2013
Мо	st Total Offense Yards (Min. 250 yards)	
413	Tony Eason	
115	(Illinois vs Alabama) (-10 rush/423 pass)	1982
385	Shaun King (M)	
	(Tulane vs BYU) (109 rush/276 pass)	1998
381	Kevin Kolb	
	(Houston vs South Carolina) (-5 rush/386 pass)	2006
367	Dave Schnell (M)	
	(Indiana vs South Carolina) (-11 rush/378 pass)	1988
361	Dak Prescott (M)	0010
245	(Mississippi State vs Rice) (78 rush/283 pass)	2013
345	Blake Mitchell (M) (South Carolina vs Houston) (22 rush/323 pass)	2006
340	Dave Ragone	2000
510	(Louisville vs Colorado State) (19 rush/321 pass)	2000
327	Kyle Allen (M)	
	(Texas A&M vs West Virginia) (33 rush/294 pass) 2014
296	Patrick Pinkney	
	(East Carolina vs Kentucky) (0 rush/296 pass)	2008
295	Bob Anderson (M)	
	(Colorado vs Alabama) (254 rush/41 pass)	1969
279	Paul Smith (M)	
2(0	(Tulsa vs Fresno State) (45 rush/234 pass)	2005
269	Stefan LeFlors (M) (Leviaville va Beige State) (76 mah/102 mag)	2004
261	(Louisville vs Boise State) (76 rush/193 pass) John Darnell	2004
201	(Ole Miss vs Air Force) (0 rush/261 pass)	1989
260	Terry Baker	1707
	(Oregon State vs Villanova) (137 rush/123 pass)	1962
Hir	hest Average Gain/Play (Min. 30 plays))
10.2 Dava Sahrall (M)		

10.2 Dave Schnell (**M**) (Indiana vs South Carolina) (-11 rush/378 pass) 1988



9.3 Blake Mitchell (M)	
(South Carolina vs Houston) (22 rush/323 pass)	2006
8.6 Dak Prescott (M)	
(Mississippi State vs Rice) (78 rush/283 pass)	2013
8.4 Kyle Allen (M)	
(Texas A&M vs West Virginia) (10 rush/294 pas	ss) 2014
8.3 Kevin Kolb	
(Houston vs South Carolina) (-5 rush/386 pass)	2006
8.2 Paul Smith (M)	
(Tulsa vs Fresno State) (45 rush/234 pass)	2005
7.7 Dave Ragone	
(Louisville vs Colorado State) (19 rush/321 pass)	2000
7.6 Terry Baker	
(Oregon State vs Villanova) (137 rush/123 pass)	1962
7.5 Bob Anderson (M)	
(Colorado vs Alabama) (254 rush/41 pass)	1969
7.1 Shaun King (M)	
(Tulane vs BYU) (109 rush/276 pass)	1998
7.1 Stefan LeFlors (M)	
(Louisville vs Boise State) (76 rush/193 pass)	2004
ALL-PURPOSE YARDAGE	
Most All-Purpose Yards/Game (Min. 1	180)
279 Vincent Marshall (Houston vs South Care	olina) 2006
277 Bob Anderson (Colorado vs Alabama) (N	A) 1969
267 Jameon Lewis (Mississippi State vs Rice)) 2013
231 Willie Jones (Iowa State vs Georgia Tech	n) 1972
225 Mike Rigell (BYU vs Tulane)	1998
221 Rob Turner (Indiana vs South Carolina)	1988
209 Trey Watts (Tulsa vs Iowa State) (M)	2012
201 Malcolm Thomas (Syracuse vs Houston)	(M) 1996
196 Deion Branch (Louisville vs Colorado Sta	ate) 2000
195 Randy Baldwin (Ole Miss vs Air Force) ((M) 1989
188 David Abercrombie (Tulane vs Colorado) (M) 1970
184 Harry Douglas (Louisville vs Boise State) 2004
KICKING	

Most Kicking Points (Min. 8)

1995
1976
1998
2000
1988

10	Van Brown	
	(Ole Miss vs Virginia Tech) (4 PAT/2 FG)	1968
9	Dave Haney	
	(Colorado vs Alabama) (6 PAT/1 FG)	1969
	6 players tied with 8 each	
M	ost PATs Attempted (Min. 5)	
6	Dave Haney (Colorado vs Alabama) (6x6)	1969
6	Greg Hogue (Ole Miss vs Air Force) (6x6)	1989
6	Tim Hardaway (Southern Miss vs Pittsburgh) (4x6)	1997
6	Ryan Succop (South Carolina vs Houston) (5x6)	2006
6	Evan Sobiesk (Mississippi State vs Rice) (5x6)	2013
6	Josh Lambo (Texas A&M vs West Virginia (6x6)	2014
5	Henry Opperman (Penn State vs Oregon) (4x5)	1960
5	Joseph Wood (Air Force vs Mississippi State) (5x5)	1991
5	Brad Palazzo (Tulane vs BYU) (5x5)	1998
5	Arthur Carmody (Louisville vs Boise St.) (5x5)	2004
	11 players tied with 4 each	

Most PATs Made (Min. 5)

6	Dave Haney (Colorado vs Alabama) (6x6)	1969
6	Josh Lambo (Texas A&M vs West Virginia (6x6)	2014
6	Greg Hogue (Ole Miss vs Air Force) (6x6)	1989
5	Joseph Wood (Air Force vs Mississippi State) (5x5)) 1991
5	Brad Palazzo (Tulane vs BYU) (5x5)	1998
5	Arthur Carmody (Louisville vs Boise State) (5x5)	2004
5	Ryan Succop (South Carolina vs Houston) (5x6)	2006
5	Evan Sobiesk (Mississippi State vs Rice) (5x6)	2013
	13 players tied with 4 each	

Most Field Goals Attempted/Game (Min. 4)

5	Ben Hartman (East Carolina vs Arkansas)	2009
5	Chad Holcomb (East Carolina vs Stanford)	1995
4	Herb Menhardt (Penn State vs Tulane)	1979
4	John Kasay (Georgia vs Arkansas)	1987
4	Terry Syler (Baylor vs LSU)	1985
4	Brian Lee (Ole Miss vs Air Force)	1992
	9 tied at 3 each	

Most Field Goals Made/Game (Min. 3)

4	Chad Holcomb (East Carolina vs Stanford)	1995
3	Bucky Berrey (Alabama vs UCLA)	1976
3	Herb Menhardt (Penn State vs Tulane)	1979
3	C.W. Hurst (Colorado State vs Louisville)	2000

Longest Field Goal Made (Min. 41 yds)

48	Tyler Jones (Boise State vs Louisville)	2004
47	Tom Biddle (North Carolina vs Nebraska)	1977
46	Chad Holcomb (East Carolina vs Stanford)	1995
46	Van Brown (Ole Miss vs Virginia Tech)	1968

46	Jeff Babcock (Colorado State vs TCU)	2002
45	Michael Torres (UCF vs Mississippi State)	2007
45	Glen Walker (USC vs Texas A&M)	1975
45	Ryan Succop (South Carolina vs Houston)	2006
44	Tony Milano (Cincinnati vs Vanderbilt)	2011
43	Justin Canale (Mississippi State vs N.C. State)	1963
43	Collin Mackie (South Carolina vs Indiana)	1988
43	Ben Hartman (East Carolina vs Kentucky)	2008
42	Tyler Jones (Boise State vs Louisville)	2004
42	Jimmy Keyes (Ole Miss vs Auburn)	1965
41	Chad Holcomb (East Carolina vs Stanford)	1995
41	Blair Walsh (Georgia vs UCF)	2010

PUNTING

Most Punts/Game (Min. 9)

11	Blake McAdams (Mississippi State vs UCF)	2007
11	Gene Fisher (Virginia Tech vs Miami)	1966
9	Chuck Norman (Ole Miss vs Auburn)	1965
9	Lewis Colbert (Auburn vs Arkansas)	1984
9	Rodney Price (South Carolina vs Indiana)	1988
9	Matt Kovacevich (Utah vs Southern Miss)	2003
Mos	st Yards Punted/Game (Min. 310)	
432	Gene Fisher (Virginia Tech vs Miami)	1966
384	Blake McAdams (Mississippi State vs UCF)	2007
382	Matt Dodge (East Carolina vs. Kentucky)	2008
366	Luke Johnson (Southern Miss vs Utah)	2003
341	Lewis Colbert (Auburn vs Arkansas)	1984
341	Matt Kovacevich (Utah vs Southern Miss)	2003
338	Rodney Price (South Carolina vs Indiana)	1988
333	Frank Wills (Tulane vs Penn State)	1979
325	Matt DeFrank (LSU vs Baylor)	1985
312	Tommy Lunceford (Auburn vs Ole Miss)	1965

Highest Punt Average/Game (Min. 42.5)

47.8	Matt Dodge (East Carolina vs. Kentucky)	2008
46.2	Matt Dodge (East Carolina vs Arkansas)	2009
45.8	Luke Johnson (Southern Miss vs Utah)	2003
45.0	Ryan Succop (South Carolina vs Houston)	2006
45.0	Ralph Giacomarro (Penn State vs Tulane)	1979
44.8	Joey Huber (Colorado State vs Louisville)	2000
43.8	Bobby Majors (Tennessee vs Arkansas)	1971
43.3	Jason Christ (Air Force vs Mississippi State)	1991
43.3	Eric Olsen (Air Force vs Ole Miss)	1989
42.9	John Stearnes (Colorado vs Tulane)	1970
42.8	Blake Clingan (UCF vs Mississippi State)	2007
Longest Punt/Game (Min 50)		

Longest Punt/Game (Min. 50)

73	Joey Huber (Colorado State vs Louisville)	2000
68	Matt Dodge (East Carolina vs Kentucky)	2008

64	Matt DeFrank (LSU vs Baylor)	1985
63	Matt Dodge (East Carolina vs Arkansas)	2009
61	Pat O'Connell (Cincinnati vs Vanderbilt)	2011
61	Richard Kent (Vanderbilt vs Cincinnati)	2011
59	Brandon Brookfield (Louisville vs Michigan State)	1993
57	Ralph Giacomarro (Penn State vs Tulane)	1979
56	John Stearnes (Colorado vs Tulane)	1970
56	Jason Christ (Air Force vs Mississippi State)	1991
56	Luke Johnson (Southern Miss vs Utah)	2003
56	Blake Clingan (Georgia vs UCF)	2010
55	Bobby Majors (Tennessee vs Arkansas)	1971
55	Frank Wills (Tulane vs Penn State)	1979
55	Blake Clingan (UCF vs Mississippi State)	2007

KICKOFF RETURNS

Most Kickoff Returns/Game (Min. 5)

6	Wally Henry (UCLA vs Alabama)	1976
6	Robert Brooks (South Carolina vs Indiana)	1986
6	Mike Rigell (BYU vs Tulane)	1998
5	Willie Jones (Iowa State vs Georgia Tech) (TD)	1972
5	Perez Mattison (East Carolina vs Illinois)	1994
5	Ketric Sanford (Houston vs Syracuse)	1996
5	Pete Rebstock (Colorado State vs Louisville)	1999
5	Harry Douglas (Louisville vs Boise State)	2004
5	Chris Carr (Boise State vs Louisville)	2004
5	Malcom Hill (Mississippi State vs Rice)	2013

Most Kickoff Return Yds/Game (Min. 110)

	55	
220	Mike Rigell (BYU vs Tulane)	1998
166	Willie Jones (Iowa State vs Georgia Tech)	1972
146	Robert Brooks (South Carolina vs Indiana)	1988
138	Ketric Sanford (Houston vs Syracuse)	1996
130	Dwight Beverly (Illinois vs Alabama)	1982
122	Steve Engel (Colorado vs Alabama)	1969
120	Ralph Abernathy (Cincinnati vs Vanderbilt)	2011
119	Harry Douglas (Louisville vs Boise State)	2004
117	Damon Dunn (Stanford vs East Carolina)	1995
114	Chris Carr (Boise State vs Louisville)	2004

Longest Kickoff Return (Min. 50)

99	David Jones (Kentucky vs East Carolina) (TD)	2008
93	Willie Jones (Iowa State vs Georgia Tech) (TD)	1972
92	Ron Fellows (Missouri vs Purdue) (TD)	1980
91	Steve Engel (Colorado vs Alabama) (TD)	1969
90	Ralph David Abernathy (Cincinnati vs Vanderbilt)	2011
79	Mike Rigell (BYU vs Tulane)	1998
70	Zek Parker (Louisville vs BYU)	2001
66	David Abercrombie (Tulane vs Colorado) (M)	1970





Longest Kickoff Return TD (Min. 50)

99	David Jones (Kentucky vs East Carolina)	2008
93	Willie Jones (Iowa State vs Georgia Tech)	1972
92	Ron Fellows (Missouri vs Purdue)	1980
91	Steve Engel (Colorado vs Alabama)	1969
90	Ralph David Abernathy (Cincinnati vs Vanderbilt)	201

PUNT RETURNS

Most Punt Returns/Game (Min. 4)

6	Joe Burnett (UCF vs Mississippi State)	2007
5	Jim Wahnee (Miami vs Virginia Tech)	1965

- 4 Dexter Wynn (Colorado State vs Louisville) 2000
- 4 Montrell Jones (Louisville vs Boise State) 2004

Most Punt Return Yards/Game (Min. 50)

79	Norman Jefferson (LSU vs Baylor)	1985
64	Dexter Wynn (Colorado State vs Louisville)	2000
63	Bob Smith (Maryland vs Tennessee)	1974
58	Pat Coleman (Ole Miss vs Air Force)	1989
54	Stanley Morgan (Tennessee vs Maryland) 1974	
54	Joe Burnett (UCF vs Mississippi State)	2007

Longest Punt Return/Game (Min. 50)

79	Norman Jefferson (LSU vs Baylor) (TD)	1985
63	Bob Smith (Maryland vs Tennessee)	1974
60	Nick Spinelli (Miami vs Syracuse) (TD) 1961	
58	Pat Coleman (Ole Miss vs Air Force) (TD)	1989

Longest Punt Return TD/Game (Min. 30)

79	Norman Jefferson (LSU vs Baylor)	1985
60	Nick Spinelli (Miami vs Syracuse)	1961

- 58
 Pat Coleman (Ole Miss vs Air Force)
 1989
- 34 Mike Tolbert (South Carolina vs Indiana) 1988

DEFENSIVE RECORDS

Most Solo Tackles/Game (Min. 11)

12	Randy White (Maryland vs Tennessee) (M)	1974
11	Mike Widger (Virginia Tech vs Ole Miss) 1968	
11	Steve Poole (Tennessee vs Maryland)	1974
11	Lee Kunz (Nebraska vs North Carolina) 1977	
11	Anthony Griggs (Ohio State vs Navy)	1981
11	Brian Hill (Air Force vs Ohio State)	1990
	8 players tied at 10	

Most Assisted Tackles/Game (Min. 10)

13	Alvin Samples (Alabama vs Colorado)		
13	A.J. Klein (Iowa State vs Tulsa)	2012	
11	Robin Parkhouse (Alabama vs Colorado)	1969	

1969

Мо	st Total Tackles/Game (Min. 16)	
10	Buddy Curry (North Carolina vs Nebraska)	1977
10	Rick Ogle (Colorado vs Alabama)	1969
10	Danny Gilbert (Alabama vs Colorado)	1969
10	Jim Duke (Alabama vs Colorado)	1969
11	Bill Collins (Colorado vs Alabama)	1969

1977 19 George Andrews (Nebraska vs North Carolina) 19 A.J. Klein (Iowa State vs. Tulsa) 2012 Barry Krauss (Alabama vs UCLA) (M) 1976 18 Buddy Curry (North Carolina vs Nebraska) 1977 18 18 Lee Kunz (Nebraska vs North Carolina) 1977 17 Anthony Griggs (Ohio State vs Navy) 1981 Harry Walters (Maryland vs Tennessee) 1974 16 1974 Randy White (Maryland vs Tennessee) 16 1979 16 Frank Robinson (Tulane vs Penn State) Chris Carrier (LSU vs Baylor) 1985 16

16 Keo Coleman (Mississippi State vs Air Force) 1991

Most Fumble Recoveries/Game

2	David Cochran (Alabama vs Penn State)	1959
	31 players tied at one	

Longest Fumble Return TD

74	Morgan Scalley (Utah vs Southern Miss) (M)	2003
56	Ventrell Jenkins (Kentucky vs. East Carolina) (M)	2008
35	Shannon Yates (Air Force vs Mississippi State)	1991
16	Perry Phenix (Southern Miss vs Pittsburgh)	1997
5	Chad Williams (Southern Miss vs Colorado State)	1999
0	Vergil Simpson (Air Force vs Mississippi State)	1991
Me	ost Pass Break Ups/Game (Min. 3)	
4	Less Const (TOLLess College de State)	2002

4	Jason Goss (ICU vs Colorado State)	2002
4	Josh Savage (Utah vs Southern Miss)	2003
3	Leroy Pruitt (Stanford vs East Carolina)	1995
3	Carlton McDonald (Air Force vs Mississippi State)	1991
3	Carlton McDonald (Air Force vs Ohio State)	1990
3	Justin Boddie (UCF vs Georgia)	2010
	29 players tied at 2	

Most Blocked Kicks/Game (Min. 1)

2	Linval Joseph (East Carolina vs Kentucky)	2008
1	W.E. Richardson (Alabama vs Penn State)	1959
1	Kurt Petersen (Missouri vs LSU)	1978
1	Steve Wisniewski (Penn State vs Tulane)	1979
1	George Herlong (Navy vs Ohio State)	1981
1	Jeff Cisco (Ohio State vs Navy)	1981
1	Mike Golic (Notre Dame vs Boston College)	1983
1	Rob Swanke (Boston College vs Notre Dame)	1983
1	Kevin Greene (Auburn vs Arkansas)	1984



40	Carlton McDonald (Air Force vs Ohio State)	1990		
Loi	Longest Blocked Punt Return/Touchdown			
34	Mike Tolbert (South Carolina vs Indiana)	1988		
20	Kenneth Olson (Navy vs Ohio State)	1981		
11	Tommy Inman (Mississippi State vs NC State)	1963		
2	Kwame Ellis (Stanford vs East Carolina) (M)	1995		
0	Brandon Frances (Southern Miss vs Colorado State)	1999		
Мо	st Tackles for Loss/Game (Min. 3)			
4	Anthony Griggs (Ohio State vs Navy)	1981		
4	Donovan Arp (Louisville vs Colorado State)	2000		
3	Jon Leverenz (Minnesota vs Tennessee)	1986		
3	Wayne Martin (Arkansas vs Georgia)	1987		
3	Artis Ford (Ole Miss vs Air Force)	1992		
3	Chris Hoke (BYU vs Tulane)	1998		
3	Dewayne White (Louisville vs Colorado State)	2000		
3	Ryan Denney (BYU vs Louisville)	2001		
3	Martin Patterson (TCU vs Colorado State)	2002		
3	Ray Holdcraft (Utah vs Southern Miss)	2003		
3	Rod Davis (Southern Miss vs Utah)	2003		
3	Sha'Reef Rashad (UCF vs Mississippi State)	2007		
Мо	st Tackles for Loss Yards/Game (Min. 2	6)		
32	Nathan Jones (Arkansas vs Auburn)	1984		
26	Anthony Griggs (Ohio State vs Navy)	1981		
26	Dewayne White (Louisville vs Colorado State)	2000		
Мо	st Quarterback Sacks/Game (Min. 2)			
2	Anthony Griggs (Ohio State vs Navy)	1981		
2	Russ Wood (Alabama vs Illinois)	1982		
2	James Lee (Baylor vs LSU)	1985		
2	Joe Huff (Indiana vs South Carolina)	1988		
2	Doug Schlereth (Indiana vs South Carolina)	1988		
2	Cassius Ware (Ole Miss vs Air Force) (M)	1992		
2	Richard Glover (Michigan State vs Louisville)	1993		
2	Dewayne White (Louisville vs Colorado State)	2000		
2	Bobby Leffew (Louisville vs BYU)	2001		
2	Dave Revill (Utah vs Southern Miss)	2003		
2	Casper Brinkley (South Carolina vs Houston)	2006		
2	Shawn Jackson (Tulsa vs Iowa State)	2012		
Мо	st Quarterback Sack Yds/Game (Min. 1)	5)		
25	Dewayne White (Louisville vs Colorado State)	2000		
21	Anthony Griggs (Ohio State vs Navy)	1981		
21	David Edwards (Illinois vs Alabama)	1982		
17	James Lee (Baylor vs LSU)	1985		
17	Joe Huff (Indiana vs South Carolina)	1988		
17	Richard Glover (Michigan State vs Louisville)	1993		
16	Doug Schlereth (Indiana vs South Carolina)	1988		
16	Dave Revill (Utah vs Southern Miss)	2003		



SCORING

Most .	Points Scored - Game (Min. 40)		41
47	Colorado (vs Alabama)	1969	40
45	Texas A&M (vs West Virginia)	2014	34
44	Louisville (vs Boise State)	2004	28
44	South Carolina (vs Houston)	2006	28
44	Mississippi State (vs Rice)	2013	27
42	Ole Miss (vs Air Force)	1989	24
41	Tulane (vs BYU)	1998	24
41	Southern Miss (vs. Pittsburgh)	1997	24
41	Penn State (vs Oregon)	1960	24
40	Boise State (vs Louisville)	2004	M
Fewes	t Points Scored - Game		31
0	6 teams tied at 0		31 28
Most 1	Points Scored Two Teams - Game (M	lin. 55)	28
84	Louisville 44/Boise State 40	2004	28
82	Texas A&M 45/West Virginia 37	2014	27
80	South Carolina 44/Houston 36	2006	27
80	Colorado 47/Alabama 33	1969	27
71	Ole Miss 42/Air Force 29	1989	M
68	Tulane 41/BYU 27	1998	
61	Georgia Tech 31/Iowa State 30	1972	55
59	Ohio State 31/Navy 28	1981	55
55	Tulsa 31/Fresno State 24	2005	52
55	Cincinnati 31/Vanderbilt 24	2011	50 42
Fewes	t Combined Points Scored - Game (M	<i>(in. 15)</i>	38
6	Oregon State 6/Villanova 0	1962	38
7	Penn State 7/Alabama 0	1959	37
10	Tennessee 7/Maryland 3	1974	37
13	Ole Miss 13/Air Force 0	1992	7
13	Mississippi State 10/UCF 3	2007	
15	Penn State 9/Tulane 6	1979	37 34
Most	Points Scored - Quarter (Min. 20)		30
21	Penn State (vs Oregon) (2nd)	1960	30
21	Colorado (vs Alabama) (2nd)	1969	29
21	BYU (vs Tulane) (4th)	1998	27
21	Boise State (vs Louisville) (2nd)	2004	26
21	Houston (vs South Carolina) (2nd)	2006	C
20	South Carolina (vs Houston) (2nd)	2006	S
20	Penn State (vs Oregon) (4th)	1960	1
20	Mississippi State (vs Rice) (2nd)	2013	1
20	Texas A&M (vs West Virginia (1st)	2014	1
			1 1

Most Points Scored - Quarter Two Teams (Min.24)

41	Houston 21/South Carolina 20 (2nd)	2006
40	Colorado 21/Alabama 19 (2nd)	1969
34	Texas A&M 20/West Virginia 14 (1st)	2014
28	BYU 21/Tulane 7 (4th)	1998
28	Boise State 21/Louisville 7 (2nd)	2004
27	17 Cincinnati/ Vanderbilt 10 (4th)	2011
24	Louisville 14/Boise State 10 (1st)	2004
24	Tulsa 17/Fresno State 7 (2nd)	2005
24	Arkansas 17/East Carolina 7 (3rd)	2009
24	Iowa State 17/Tulsa 7 (1st)	2012
Most H	Points Scored - Half (Min. 27)	
31	Colorado (vs Alabama) (1st)	1969
31	Boise State (vs Louisville) (1st)	2004
28	Texas A&M (vs West Virginia) (1st)	2014
28	Houston (vs South Carolina) (1st)	2006
28	Ole Miss (vs Air Force) (1st)	1989
27	South Carolina (vs Houston) (1st)	2006
27	Southern Miss (vs Pittsburgh) (2nd)	1997
27	Mississippi State (vs Rice) (1st)	2013
Most H	Points Scored - Half Two Teams (M	(in. 37)
55	Texas A&M 28/West Virginia 27 (1st)`	2014
55	Houston 28/South Carolina 27 (1st)	2006
52	Boise State 31/Louisville 21 (1st)	2004
50	Colorado 31/Alabama 19 (1st)	1969
42	Tulane 21/BYU 21 (2nd)	1998
38	Iowa State 21/Georgia Tech 17 (1st)	1972
38	Tulsa 21/Iowa State 17 (1st)	2012
37	Ole Miss 28/Air Force 9 (1st)	1989
37	Southern Miss 20/Colorado State 17 (1st)	1999
Larges	t Margin of Victory - Game (Min. 2)	5)
37	Mississippi State 44 vs Rice 7	2013
34	Southern Miss 41 vs Pittsburgh 7	1997
30	Illinois 30 vs East Carolina 0	1994
30	Alabama 36 vs UCLA 6	1976
29	Penn State 41 vs Oregon 12	1960
27	Ole Miss 34 vs Virginia Tech 7	1968
26	Utah 32 vs West Virginia 6	1964
Smalle	est Margin of Victory - Game (Max.	1)
1	Notre Dame 19 vs Boston College 18	1983
1	Georgia Tech 31 vs Iowa State 30	1972
1	Tennessee 14 vs Arkansas 13	1971
1	Syracuse 15 vs Miami 14	1961

Most Touchdowns - Game (Min. 5)

6	Penn State (vs Oregon)	1960
6	Colorado (vs Alabama)	1969
6	Ole Miss (vs Air Force)	1989
6	Southern Miss (vs Pittsburgh)	1997
6	Louisville (vs Boise State)	2004
6	Mississippi State (vs Rice)	2013
6	Texas A&M (vs West Virginia)	2014
5	Air Force (vs Mississippi State)	1991
5	Tulane (vs BYU)	1998
5	Boise State (vs Louisville)	2004
5	Houston (vs South Carolina)	2006
5	South Carolina (vs Houston)	2006

Most Rushing Touchdowns - Game (Min. 3)

5	Penn State (vs Oregon)	1960
5	Colorado (vs Alabama)	1969
4	Syracuse (vs Houston)	1996
4	Tulsa (vs Iowa State)	2012
3	Utah (vs West Virginia)	1964
3	N.C. State (vs Kansas)	1973
3	Ole Miss (vs Air Force)	1989
3	Air Force (vs Mississippi State)	1991
3	Louisville (vs Boise State)	2004
3	Mississippi State (vs Rice)	2013

Most Touchdown Passes - Game (Min. 3)

4	Purdue (vs Missouri)	1980	
4	Texas A&M (vs West Virginia)	2014	
4	Illinois (vs East Carolina)	1994	
4	South Carolina (vs Houston)	2006	
3	Georgia Tech (vs Iowa State)	1972	
3	Boston College (vs Notre Dame)	1983	
3	Tennessee (vs Minnesota)	1986	
3	Southern Miss (vs Pittsburgh)	1997	
3	Louisville (vs BYU)	2001	
3	Louisville (vs Boise State)	2004	
3	Houston (vs South Carolina)	2006	
3	Mississippi State (vs Rice)	2013	
Мо	Most Field Goals Made/Game (Min. 3)		
4	East Carolina (vs Stanford)	1995	
3	Alabama (vs UCLA)	1976	
3	Penn State (vs Tulane)	1979	
3	Colorado State (vs Louisville)	2000	
	16 tied with 2 each		

Most PATs Made (Min. 5)

wiosi	rais made (min. 5)	
6	Colorado (vs Alabama) (6x6)	1969
6	Ole Miss (vs Air Force) (6x6)	1989
6	Texas A&M (vs West Virginia (6x6)	2014
5	Penn State (vs Oregon) (5x6)	1960
5	Air Force (vs Mississippi State) (5x5)	1991
5	Tulane (vs BYU) (5x5)	1998
5	Louisville (vs Boise State) (5x5)	2004
5	South Carolina (vs Houston) (5x6)	2006
5	Mississippi State (vs Rice) (5x6)	2013
	14 tied with 4 each	
Most	t Safeties (Min. 1)	
1	Colorado (vs Alabama)	1969
1	Ohio State (vs Air Force)	1990
1	Louisville (vs Michigan State)	1993
1	Syracuse (vs Houston)	1996
RUS	HING	
	Rushes - Game (Min. 56)	
73	Penn State (vs Oregon)	1960
70	Colorado (vs Alabama)	1969
69	Air Force (vs Mississippi State)	1991
68	Penn State (vs Alabama)	1959
64	Syracuse (vs Houston)	1996
60	Virginia Tech (vs Ole Miss)	1968
60	Tulsa (vs Iowa State)	2012
59	Colorado (vs Tulane)	1970
59	Villanova (vs Oregon State)	1962
58	Penn State (vs Tulane)	1979
56	N.C. State (vs Kansas)	1973
Most	Rushing Yards - Game (Min. 300)	
473	Colorado (vs Alabama)	1969
396	Syracuse (vs Houston)	1996
330	Virginia Tech (vs Ole Miss)	1968
329	Louisville (vs Boise State)	2004
323	Utah (vs West Virginia)	1964
318	Air Force (vs Mississippi State)	1991
317	Tulsa (vs Iowa State)	2012
301	Penn State (vs Oregon)	1960
Fewe	est Rushing Yards - Game (Max. 55)	
-8	Tulane (vs Penn State)	1979
21	Illinois (vs Alabama)	1982
23	South Carolina (vs Indiana)	1988
36	Virginia Tech (vs Miami)	1966
40	Colorado State (vs Southern Miss)	1999
54	BYU (vs Tulane)	1998
55	Miami (vs Virginia Tech)	1966





PASSING

Most	Pass Attempts - Game (Min. 40)	
58	Illinois (vs Alabama)	1982
46	East Carolina (vs Stanford)	1995
46	Colorado State (vs Southern Miss)	1999
44	BYU (vs Tulane)	1998
41	East Carolina (vs Illinois)	1994
41	Pittsburgh (vs Southern Miss)	1997
40	Arkansas (vs Auburn)	1984
40	Houston (vs South Carolina)	2006
Fewe	est Pass Attempts - Game (Min. 2)	
2	Air Force (vs Mississippi State)	1991
3	Air Force (vs Ohio State)	1990
Most	Pass Completions - Game (Min. 22)	
35	Illinois (vs Alabama)	1982
27	BYU (vs Tulane)	1998
27	Houston (vs South Carolina)	2006
24	Kansas (vs N.C. State)	1973
24	Louisville (vs Colorado State)	2000
23	Tulane (vs BYU)	1998
22	Purdue (vs Missouri)	1980
22	Tennessee (vs Minnesota)	1986
22	Texas A&M (vs West Virginia)	2014
Fewe	est Pass Completions - Game (Min. 1)	
1	Virginia Tech (vs Ole Miss)	1968
1	Air Force (vs Ohio State)	1990
1	Air Force (vs Mississippi State)	1991
2	Penn State (vs Alabama)	1959
2	Alabama (vs Penn State)	1959
Most	Passing Yards - Game (Min. 280)	
423	Illinois (vs Alabama)	1982
392	Houston (vs South Carolina)	2006
390	Indiana (vs South Carolina)	1988
346	West Virginia (vs Texas A&M)	2014
323	South Carolina (vs Houston)	2006
321	Louisville (vs Colorado State)	2000
296	East Carolina (vs Kentucky)	2008
294	Mississippi State (vs Rice)	2013
204	Tawas A P.M (res West Vincinia)	2014

294	Texas A&M (vs West Virginia)	2014
289	Purdue (vs Missouri)	1980
287	Boston College (vs Notre Dame)	1983
285	Ole Miss (vs Air Force)	1989

Fewest Passing Yards - Game (Min. 30)

2	Virginia Tech (vs Ole Miss)	196
2	virginia recir (vs Ole Miss)	190

10	Air Force (vs Mississippi State)	1991
11	Air Force (vs Ohio State)	1990
20	Colorado (vs Tulane)	1970
24	Ole Miss (vs Auburn)	1965
27	Alabama (vs Penn State)	1959
28	Mississippi State (vs N.C. State)	1963
28	Tulane (vs Colorado)	1970
Mos	t Touchdown Passes - Game (Min	ı. 3)
4	Texas A&M (vs West Virginia)	2014
4	Purdue (vs Missouri)	1980
4	Illinois (vs East Carolina)	1994
4	South Carolina (vs Houston)	2006
3	Georgia Tech (vs Iowa State)	1972
3	Boston College (vs Notre Dame)	1983
3	Tennessee (vs Minnesota)	1986
3	Southern Miss (vs Pittsburgh)	1997
3	Louisville (vs BYU)	2001
3	Louisville (vs Boise State)	2004
3	Houston (vs South Carolina)	2006
3	Mississippi State (vs Rice)	2013
Mos	t Passes Had Intercepted - Game	(Min. 3)
7	Illinois (vs Alabama)	1982
4	West Virginia (vs Utah)	1964
4	LSU (vs Missouri)	1978
4	Arkansas (vs Auburn)	1984
4	East Carolina (vs Illinois)	1994
	9 teams tied at 3 each	
ТОТ	TAL OFFENSE	
Mos	t Total Offense Plays - Game (Mi	n. 80)
91	Baylor (vs LSU)	1985
88	East Carolina (vs Arkansas)	2009
87	Penn State (vs Oregon)	1960
86	Colorado (vs Alabama)	1969
86	Fast Carolina (vs Stanford)	1995

56	Colorado (vs Alabama)	1969
36	East Carolina (vs Stanford)	1995
34	Texas A&M (vs West Virginia)	2014
33	Illinois (vs Alabama)	1982
32	Syracuse (vs Miami)	1961
32	Air Force (vs Ole Miss)	1989
31	Louisville (vs Boise State)	2004
30	Alabama (vs Colorado)	1969
30	TCU (vs Colorado State)	2002
Most	Total Offense - Game (Min. 500)	
575	Indiana (vs South Carolina)	1988
564	Louisville (vs Boise State)	2004
563	Colorado (vs Alabama)	1969

533	Mississippi State (vs Rice)	2013



529	Texas A&M (vs West Virginia)	2014
527	South Carolina (vs Houston)	2006
512	Houston (vs South Carolina)	2006
510	Ole Miss (vs Air Force)	1989
DEFE	INSIVE STATS	
Most '	Tackles for Loss - Game (Min. 8)	
13	BYU (vs Tulane)	1998
12	Louisville (vs Colorado State)	2000
11	Mississippi State (vs UCF)	2007
10	UCF (vs Mississippi State)	2007
10	Utah (vs Southern Miss)	2003
10	Southern Miss (vs Utah)	2003
9	Ohio State (vs Navy)	1981
9	Indiana (vs South Carolina)	1988
9	Southern Miss (vs Pittsburgh)	1997
9	Southern Miss (vs Colorado State)	1999
8	Ole Miss (vs Air Force)	1989
8	Louisville (vs BYU)	2001
8	Vanderbilt (vs Cincinnati)	2011
	Sacks - Game (Min. 3)	
6	Indiana (vs South Carolina)	1988
5	Ohio State (vs Navy)	1981
5	Louisville (vs Colorado State)	2000
5	Louisville (vs BYU)	2001
5	Utah (vs Southern Miss)	2003
4	Alabama (vs Illinois)	1982
4	Mississippi State (vs Rice)	2013
	13 teams tied at 3 each	
Most 1	Fumble Recoveries - Game (Min. 3)	
4	Alabama (vs Penn State)	1959
4	Penn State (vs Alabama)	1959
4	Utah (vs Southern Miss)	2003
	6 teams tied at 3 each	
Most	Interceptions - Game (Min. 3)	
7	Alabama (vs Illinois)	1982
4	Utah (vs West Virginia)	1964
4	Missouri (vs LSU)	1978
4	Auburn (vs Arkansas)	1984
4	Illinois (vs East Carolina)	1994
6 teams	tied at 3 each	
Most	Pass Break Ups - Game (Min. 7)	
12	TCU (vs Colorado State)	2002
9	Penn State (vs Tulane)	1979
9	Southern Miss (vs Colorado State)	1999
9	Utah (vs Southern Miss)	2003
8	Notre Dame (vs Boston College)	1983

8	Air Force (vs Ohio St.)	1990
	5 teams tied at 7 each	
MISC	<u>ELLANEOUS</u>	
Most H	First Downs - Game (Min. 25)	
30	Ole Miss (vs Air Force)	1989
29	Colorado (vs Alabama)	1969
29	Louisville (vs Boise State)	2004
28	Tulane (vs BYU)	1998
28	Texas A&M (vs West Virginia)	2014
27	Penn State (vs Tulane)	1979
27	Houston (vs South Carolina)	2006
27	Mississippi State (vs Rice)	2013
26	Baylor (vs LSU)	1985
25	Penn State (vs Oregon)	1960
25	Utah (vs West Virginia)	1964
25	Air Force (vs Ole Miss)	1989
25	Syracuse (vs Houston)	1996
25	South Carolina (vs Houston)	2006
Most R	Rushing First Downs - Game (Min. 1	15)
24	Colorado (vs Alabama)	1969
22	Syracuse (vs Houston)	1996
18	Air Force (vs Mississippi State)	1991
17	Louisville (vs Boise State)	2004
17	Alabama (vs UCLA)	1976
16	Penn State (vs Alabama)	1959
15	Arkansas (vs Georgia)	1987
15	East Carolina (vs Arkansas)	2009
15	Mississippi State (vs Rice)	2013
Most F	Passing First Downs - Game (Min. 1	2)
18	Illinois (vs Alabama)	1982
17	Ole Miss (vs Air Force)	1989
16	Houston (vs South Carolina)	2006
15	South Carolina (vs Houston)	2006
14	Kansas (vs N.C. State)	1973
13	Texas A&M (vs West Virginia)	2014
13	Louisville (vs BYU)	2001
12	Boise State (vs Louisville)	2004
12	Baylor (vs LSU)	1985
12	Air Force (vs Ole Miss)	1989
12	BYU (vs Tulane)	1998
12	Georgia (vs UCF)	2010
12	Mississippi State (vs Rice)	2013



Most First Downs by Penalty - Game (Min. 3)

4	Alabama (vs Colorado)	1969
4	Arkansas (vs Tennessee)	1971
4	West Virginia (vs. Texas A&M)	2014
3	Tennessee (vs Arkansas)	1971
3	East Carolina (vs Illinois)	1994
3	Tulane (vs BYU)	1998
3	Colorado State (vs Louisville)	2000
3	Vanderbilt (vs Cincinnati)	2011
3	Cincinnati (vs Vanderbilt)	2011
Fe	west First Downs by Rush - Game	
0	Tulane (vs Penn State)	1979
Fe	west First Downs by Pass- Game	
0	Ole Miss (vs Auburn)	1965
0	Virginia Tech (vs Ole Miss)	1968
1	Alabama (vs Penn State)	1959
1	Air Force vs (Mississippi State)	1991
2	Mississippi State (vs Central Florida)	2007
2	Texas A&M (vs West Virginia)	2014
Fe	west First Downs by Penalty - Game	
0	20 teams tied at 0	
Мо	est Punts - Game (Min. 8)	
11	Mississippi State (vs UCF)	2007
11 9	Mississippi State (vs UCF) Miami (vs Syracuse)	2007 1961
9	Miami (vs Syracuse)	1961
9 9	Miami (vs Syracuse) Auburn (vs Ole Miss)	1961 1965
9 9 9	Miami (vs Syracuse) Auburn (vs Ole Miss) Auburn (vs Arkansas)	1961 1965 1984
9 9 9 9	Miami (vs Syracuse) Auburn (vs Ole Miss) Auburn (vs Arkansas) South Carolina (vs Indiana)	1961 1965 1984 1988
9 9 9 9 9	Miami (vs Syracuse) Auburn (vs Ole Miss) Auburn (vs Arkansas) South Carolina (vs Indiana) Southern Miss (vs Colorado State)	1961 1965 1984 1988 1999
9 9 9 9 9	Miami (vs Syracuse) Auburn (vs Ole Miss) Auburn (vs Arkansas) South Carolina (vs Indiana) Southern Miss (vs Colorado State) Utah (vs Southern Miss)	1961 1965 1984 1988 1999 2003
9 9 9 9 9 9 8	Miami (vs Syracuse) Auburn (vs Ole Miss) Auburn (vs Arkansas) South Carolina (vs Indiana) Southern Miss (vs Colorado State) Utah (vs Southern Miss) Alabama (vs Penn State)	1961 1965 1984 1988 1999 2003 1959
9 9 9 9 9 9 8 8	Miami (vs Syracuse) Auburn (vs Ole Miss) Auburn (vs Arkansas) South Carolina (vs Indiana) Southern Miss (vs Colorado State) Utah (vs Southern Miss) Alabama (vs Penn State) LSU (vs Baylor)	1961 1965 1984 1988 1999 2003 1959 1985
9 9 9 9 9 9 8 8 8	Miami (vs Syracuse) Auburn (vs Ole Miss) Auburn (vs Arkansas) South Carolina (vs Indiana) Southern Miss (vs Colorado State) Utah (vs Southern Miss) Alabama (vs Penn State) LSU (vs Baylor) TCU (vs Colorado State)	1961 1965 1984 1988 1999 2003 1959 1985 2002
9 9 9 9 9 8 8 8 8 8	Miami (vs Syracuse) Auburn (vs Ole Miss) Auburn (vs Arkansas) South Carolina (vs Indiana) Southern Miss (vs Colorado State) Utah (vs Southern Miss) Alabama (vs Penn State) LSU (vs Baylor) TCU (vs Colorado State) Colorado State (vs TCU)	1961 1965 1984 1988 1999 2003 1959 1985 2002 2002
9 9 9 9 9 8 8 8 8 8 8 8	Miami (vs Syracuse) Auburn (vs Ole Miss) Auburn (vs Arkansas) South Carolina (vs Indiana) Southern Miss (vs Colorado State) Utah (vs Southern Miss) Alabama (vs Penn State) LSU (vs Baylor) TCU (vs Colorado State) Colorado State (vs TCU) Southern Miss (vs Utah)	1961 1965 1984 1988 1999 2003 1959 1985 2002 2002 2002
9 9 9 9 9 9 9 8 8 8 8 8 8 8 8 8 8 8 8	Miami (vs Syracuse) Auburn (vs Ole Miss) Auburn (vs Arkansas) South Carolina (vs Indiana) Southern Miss (vs Colorado State) Utah (vs Southern Miss) Alabama (vs Penn State) LSU (vs Baylor) TCU (vs Colorado State) Colorado State (vs TCU) Southern Miss (vs Utah) East Carolina (vs Kentucky)	1961 1965 1984 1988 1999 2003 1959 1985 2002 2002 2003 2008 2011

00.0 (0)	Alf Force (Vs Onio State)	1990
47.8 (8)	East Carolina (vs Kentucky)	2008
45.8 (8)	Southern Miss (vs Utah)	2003
44.8 (5)	Colorado State (vs Louisville)	2000
43.8 (5)	Tennessee (vs Arkansas)	1971
43.8 (6)	Missouri (vs Purdue)	1980

43.	3 (4) Air Force (vs Mississippi State)	1991
42.	9 (7) Colorado (vs Tulane)	1970
42.	9 (7) Cincinnati (vs Vanderbilt)	2011
42.	8 (6) UCF (vs Mississippi State)	2007
42.	6 (5) Georgia (vs UCF)	2010
M	ost Fumbles - Game (Min. 5)	
M 7	ost Fumbles - Game (Min. 5) Alabama (vs Penn State)	1959
		1959 2003
7	Alabama (vs Penn State)	

Colorado State (vs TCU) 5 2002

Most Fumbles Lost - Game (Min. 3)

4	Alabama (vs Penn State)	1959
4	Penn State (vs Alabama)	1959
4	Southern Miss (vs Utah)	2003
3	Utah (vs West Virginia)	1964
3	Virginia Tech (vs Ole Miss)	1968
3	Maryland (vs Tennessee)	1974
3	Louisville (vs Colorado State)	2000
3	Colorado State (vs TCU)	2002

Most Total Turnovers - Game (Min. 5)

8	Illinois (vs Alabama)	1982
6	Colorado State (vs TCU)	2002
6	Villanova (vs Oregon State)	1962
5	East Carolina (vs Illinois)	1994
5	Alabama (vs Illinois)	1982
5	LSU (vs Missouri)	1978
5	Maryland (vs Tennessee)	1974
5	Arkansas (vs Tennessee)	1971
5	Colorado (vs Alabama)	1969
5	Virginia Tech (vs Ole Miss)	1968
5	West Virginia (vs Utah)	1964

Most Total Turnovers 2 Teams - Game (Min. 8)

13	Illinois (8) vs Alabama (5)	1982
9	Tennessee (4) vs Arkansas (5)	1971
8	Penn State (4) vs Alabama (4)	1959
8	Utah (3) vs West Virginia (5)	1964
8	Ole Miss (3) vs Virginia Tech (5)	1968
8	TCU (2) vs Colorado State (6)	2002

Most Kickoff Returns - Game (Min. 7)

8	Colorado (vs Alabama)	1969
8	Alabama (vs Colorado)	1969
8	UCLA (vs Alabama)	1976
8	BYU (vs Tulane)	1998

7	West Virginia (vs Utah)	1964
7	Texas A&M (vs West Virginia)	2014
	5 tied at 6	
Мо	st Kickoff Return Yards - Game (Mi	n. 185)
248	BYU (vs Tulane)	1998
222	Colorado (vs Alabama)	1969
188	Stanford (vs East Carolina)	1995
186	Iowa State (vs Georgia Tech)	1972
186	Boise State (vs Louisville)	2004
Мо	st Punt Returns - Game (Min. 5)	
7	Utah (vs Southern Miss)	2003
6	Miami (vs Syracuse)	1961
6	Miami (vs Virginia Tech)	1966
6	UCF (vs Mississippi State)	2007
5	Syracuse (vs Miami)	1961
	7 tied at 4	
Мо	st Punt Return Yards - Game (Min.	50)
79	LSU (vs Baylor)	1985
78	Miami (vs Syracuse)	1961
76	Tennessee (vs Maryland)	1974
64	Colorado State (vs TCU)	2002
58	Ole Miss (vs Air Force)	1989
54	UCF (vs Mississippi State)	2007
Мо	st Penalties - Game (Min. 10)	
15	Illinois (vs East Carolina)	1994
12	Virginia Tech (vs Ole Miss)	1968
12	Utah (vs Southern Miss)	2003
12	Southern Miss (vs Utah)	2003
11	Miss State (vs N.C. State)	1963
11	Southern Miss (vs Colorado State)	1999
10	BYU (vs Tulane)	1998
		1770
	st Penalty Yards - Game (Min. 90)	1004
164	Illinois (vs East Carolina)	1994
122	Mississippi State (vs N.C. State)	1963
120	Virginia Tech (vs Ole Miss)	1968
110	BYU (vs Tulane)	1998
102	Texas A&M (vs West Virginia)	2014
94	Colorado (vs Alabama)	1969
93	South Carolina (vs Houston)	2006
92	Southern Miss (vs Utah)	2003
	st Time of Possession - Game (Min.	
38:2		2005
38:0		1996
37:5		2009
37:3		1991
37:1	•	1985
36:0		1983
35:3	2 Tulsa (vs Iowa State)	2012









AutoZone Liberty Bowl Heisman Winners



ERNIE DAVIS rushed 30 times for 140 yards and ran for a touchdown to lead the Syracuse Orangemen over Miami in the 3rd AutoZone Liberty Bowl. Earlier in the year, Davis became the first Syracuse player to receive the Heisman Trophy. More importantly, however, he was the first African-American to win the coveted award. His 2,386 career rushing yards broke the Syracuse record previously-held by football great Jim Brown. Tragically, Ernie Davis died two years after graduating. He was a victim of leukemia, which ironically is a disease that St. Jude Children's Hospital has made tremendous strides in treating.



The AutoZone Liberty Bowl hosted its second Heisman Trophy winner with Oregon State's **TERRY BAKER**. Baker led the Beavers to a 6-0 victory over Villanova. His 99 yard touchdown run in the 4th AutoZone Liberty Bowl still stands as the longest touchdown scamper in college bowl game history. In addition to holding the school record for longest run from scrimmage, Baker is 2nd all -time in total offense, 2nd all-time in passing, and 10th all-time in career rushing yards.



DOUG FLUTIE, who would go on to win the Heisman the next year, completed 15 of 37 passes for 287 yards and 3 touchdowns in a losing effort as his Boston College Eagles fell to the Notre Dame Fighting Irish 19-18. Flutie, who received the game's Most Valuable Player award, holds records at Boston College in career passing yards and career total offense. Flutie played 20 seasons of professional football in the USFL, CFL and NFL, passing for nearly 58,000 yards.



Heisman Trophy winner-to-be **BO JACKSON** led his Auburn Tigers to a 21-15 victory over the Arkansas Razorbacks in the 26th AutoZone Liberty Bowl. Bo was named the game's MVP as he ran for 90 yards on 18 carries and 2 touchdowns. Jackson received the Heisman Trophy a year later and went on to be one of sport's most successful and popular athletes. His ability to break away from tacklers with the NFL's Los Angeles Raiders was complemented by his ability to hit home runs. He made his professional baseball debut with Memphis' AA Chicks and went on to play for both the Kansas City Royals and Chicago White Sox.



AutoZone Liberty Trophy Presenters

Championship Trophy	AutoZone
Most Valuable Player	FedEx
Outstanding Offensive Player (SEC)	Quaker State
Outstanding Offensive Player (Big 12)	Bass Pro Shops
Outstanding Defensive Player (SEC)	T-Shirt Champions
Outstanding Defensive Player (Big 12)	Governor's Highway Safety Office
Winning Coach's Trophy	Lumberman's Club



Texas A&M quarterback Kyle Allen was named MVP of the 56th AutoZone Liberty Bowl.



AutoZone Liberty Bowl Festival Association Presidents

President	Year(s)
A.F. "Bud" Dudley	1959-1966
Tim Treadwell, III	1967
Tom O'Ryan	1968
John H. Dobbs, III	1969
William F. McElroy, Jr.	1970
Donald Drinkard	1970
Joseph Signaigo	1972
E.P. "Rip" Rowan	1972
Herbie H. Hunt	1974
William F. Wolbrecht, Jr.	1975
John E. Leake, Jr.	1976
Edmond D. Cicala	1970
James A. Kinney	1978
Allen B. Morgan, Jr.	1979
James S. Gilliland	1980
Ray Schutt	1980
Admiral Albert Sackett	1982
Kemmons Wilson, Jr.	1983
Joseph R. Williams	1984
Albert H. Mallory, III	1985
Paul "Trow" Gillespie	1986
Reginald E. Barnes	1987
William E. Stemmler, Jr.	1988
Frank M. Crump, III	1989
Edward C. Duke	1990
Carlos H. Cantu	1991
Leslie S. Dale	1992
Olin F. Morris	1992
Bob Martin	1994
Fred Davis	1995
David Leake	1996
Jan Gwin	1997
Jim Campbell	1998
Ric Wolbrecht	1999
John Barzizza	2000
Greg Duckett	2001
Judy Stanley	2002
Dr. Fred Heros	2002
John Moore	2004
Jim Rout	2005
Calvin Anderson	2006
Bill Ray	2007
Mike Longo	2008
Kevin Kane	2009
Willie Gregory	2010
Patti Shannon	2010
Ray Pohlman	2012
Billy Hicks, Jr.	2013
Doug Browne	2013
Pat Caldwell	2015

AutoZone Liberty Bowl Festival Association

2015 Board of Directors

Jack Aaron **Buddy Adams** Calvin Anderson John David Baddour Sheryl Baker Scott Barber **Reggie Barnes** John Barzizza David Boston Doug Browne Patrick Buckley Pat Caldwell **Trip Campbell** Pat Carter **Richard Carter** Randy Chumley Bob Cockerham Pace Cooper Les Dale Fred Davis Becky Dinstuhl Dr. Stanley Dowell Greg Duckett J.D. Dunavant Lisa Ellis Andy Gaia Janet Gatewood J.W. Gibson **Bill Giles** Richard Green Willie Gregory Jan Gwin Bill Harper

Bill Harter Jim Hartigan Fred Heros Billy Hicks, Jr. Fred Hodges Robert Horton Larry Howell Jeff Hudson Dick Irwin Patrick Jordan Kevin Kane John King Bill Kinkade Preston Lamm **Bob Langston** Randall LaPlante Terrie Lawrence Mike Longo Mike Macaluso Hugh Mallory Ron Marshall **Bob Martin Rick Masson** Pam Mattingly Shellie McCain John McCormick Mike McCormick Scott McCormick Ken McGarvey Pam Michael Shaun Micheel Chuck Molinski Chris Moore

Valerie Morris Charlotte Neal Tommie Pardue Greg Parker Ron Partain **Bob Patterson Keith Patterson** Kate Pera Sue Lynn Perry Ray Pohlman Don Ridgway Jim Rout Pete Scatamacchia Patti Shannon Leigh Shockey Brad Smith Bill Spencer Mitchell Spurlock Judy Stanley Gordon Stark Bill Stegbauer Chuck Strong Jeff Sullivan David Sutton John Warra Duncan Williams Don Williamson Bill Wilson Perry Winstead Ric Wolbrecht Ron Wong

AntoZone LIBERTY BOWI

SPECIAL THANKS

